

Institution Affiliated to Visvesvarava Technological University, Belagavi Approved by AICTE,



Scheme and Syllabus of I – IV semester (Autonomous System of 2022 Scheme)

Master of Technology (M. Tech.)

VLSI DESIGN AND EMBEDDED SYSTEMS (MVE)

**DEPARTMENT OF ELECTRONICS & COMMUNICATION ENGINEERING** 

Academic Year 2022-23



# RV COLLEGE OF ENGINEERING

(An Autonomous Institution Affiliated to VTU, Belagavi) RV Vidyaniketan Post, 8th Mile, Mysuru Road, Bengaluru - 560 059.

2022 Ranked 89th in Engineering Category

One of the most preferred Technical Institutions

**PROGRAMS OFFERED** 

Accredited by **NBA** 

B.E. Programs AI, AS, BT, CH, CS, CV, CD, CY, EC, EE, EI, ET, IM, IS, ME

M. Tech (13) MCA, M.Sc. (Engg.)

All Departments are recognized as Ph.D. Programs:

Research Centres by VTU Except AI & AS

Five RVCE Alumni cleared Civil Services Exam in 2020-21

Ranked in top 10 Pvt. College in the Country by various magazines

Ranked 3rd in Sports & Cultural Activities under VTU (2019-20)

**Use of ICT in Teaching Learning Process** 

e-Journals e-books

QEE 48 Courses

NPTEL 9.300+ Enrolled **SWAYAM** 68th place in the country (Jul-Oct-2019)

Wikispace

MOOCS

MODULE

Journal Conference **Patents Publications Publications** Filed 1020 1325 55 **Patents Patents Publised** Granted 48 16

Holistic development of students through NCC, NSS Cultural activities, Community service & Sports.

16 Centres of Excellences 07 Centres of Competence

MoUs: 90+with Industries / Academic Institutions in India & abroad

Executed more than Rs. 40 crores worth sponsored research projects & consultancy works sicnce 3 years

## UPSC Results (2020): RVCE-Alumni

Name: Kushal Jain

Rank: 40 ISE-2016 Pass out

Name: Naveen Kumar

**Rank** : 62 ME - Pass out

Name: Deepak R. Shet

Rank : 311

ECE - 2013 Pass out





Faculty **Pursuing** Ph.D.

Faculty with Industrial

Faculty with Ph D Qualification

& Admin Staff 221

Total Number of

**Faculty** 

**Human Resource** 

Visiting

Adjunct Faculty



RVCE - Greaves Cotton Ltd Centre of excellence in e-mobility



RV-Mercedes Benz Centre for Automotive Mechatronics





# **Glossary of Abbreviations**

1. AS Aerospace Engineering 2. BS Basic Sciences 3. BT Biotechnology 4. CH Chemical Engineering 5. CHY Chemistry 6. CIE Continuous Internal Evaluation 7. CS Computer Science & Engineering 8. CV Civil Engineering 9. EC Electronics & Communication Engineering 10. EE Electrical & Electronics Engineering 11. EI Electronics & Instrumentation Engineering 12. ET Electronics & Instrumentation Engineering 13. GE Global Elective 14. HSS Humanities and Social Sciences 15. IM Industrial Engineering & Management 16. IS Information Science & Engineering 17. L Laboratory 18. MA Mathematics 19. MBT M. Tech in Biotechnology 20. MCE M. Tech. in Computer Science & Engineering 21. MCN M. Tech. in Computer Network Engineering 22. MCS M. Tech. in Digital Communication 24. ME Mechanical Engineering 25. MHT M. Tech. in Information Technology 26. MIT M. Tech. in Information Technology 27. MMD M. Tech. in Information Technology 28. MPD M. Tech. in Information Technology 29. MPE M. Tech. in Information Technology 20. MCE M. Tech. in Information Technology 21. MCN M. Tech. in Information Technology 22. MCS M. Tech. in Software Engineering 23. MDC M. Tech. in Software Engineering 24. ME Mechanical Engineering 25. MHT M. Tech. in Software Engineering 28. MPD M. Tech. in Software Engineering 30. MSE M. Tech. in Software Engineering 31. MST M. Tech. in Structural Engineering 32. MVE M. Tech. in Software Engineering 33. N Internship 34. P Projects (Minor / Major) 35. PHY Physics 36. SDA Skill Development Activity 37. SEE Semester End Examination 38. T Theory 39. TL Theory Integrated with Laboratory 40. VTU Visvesvaraya Technological University			1
3.       BT       Biotechnology         4.       CH       Chemical Engineering         5.       CHY       Chemistry         6.       CIE       Continuous Internal Evaluation         7.       CS       Computer Science & Engineering         8.       CV       Civil Engineering         9.       EC       Electronics & Communication Engineering         10.       EE       Electronics & Instrumentation Engineering         11.       EI       Electronics & Telecommunication Engineering         12.       ET       Electronics & Telecommunication Engineering         13.       GE       Global Elective         14.       HSS       Humanities and Social Sciences         15.       IM       Industrial Engineering & Management         16.       IS       Information Science & Engineering         17.       L       Laboratory         18.       MA       Mathematics         19.       MBT       M. Tech in Biotechnology         20.       MCE       M. Tech in Biotechnology         20.       MCE       M. Tech. in Computer Network Engineering         21.       MCN       M. Tech. in Communication Systems         23.       MDC <t< td=""><td>1.</td><td>AS</td><td>Aerospace Engineering</td></t<>	1.	AS	Aerospace Engineering
4. CH Chemical Engineering 5. CHY Chemistry 6. CIE Continuous Internal Evaluation 7. CS Computer Science & Engineering 8. CV Civil Engineering 9. EC Electronics & Communication Engineering 10. EE Electronics & Instrumentation Engineering 11. EI Electronics & Telecommunication Engineering 12. ET Electronics & Telecommunication Engineering 13. GE Global Elective 14. HSS Humanities and Social Sciences 15. IM Industrial Engineering & Management 16. IS Information Science & Engineering 17. L Laboratory 18. MA Mathematics 19. MBT M. Tech in Biotechnology 20. MCE M. Tech in Computer Science & Engineering 21. MCN M. Tech. in Computer Network Engineering 22. MCS M. Tech. in Digital Communication 24. ME Mechanical Engineering 25. MHT M. Tech. in Highway Technology 26. MIT M. Tech. in Highway Technology 27. MMD M. Tech. in Information Technology 28. MPD M. Tech. in Power Electronics 30. MSE M. Tech. in Power Electronics 31. MST M. Tech. in Structural Engineering 32. MVE M. Tech. in Structural Engineering 33. N Internship 34. P Projects (Minor / Major) 35. PHY Physics 36. SDA Skill Development Activity 37. SEE Semester End Examination 38. T Theory 39. TL Theory Integrated with Laboratory	2.	BS	Basic Sciences
5. CHY Chemistry 6. CIE Continuous Internal Evaluation 7. CS Computer Science & Engineering 8. CV Civil Engineering 9. EC Electronics & Communication Engineering 10. EE Electrical & Electronics Engineering 11. EI Electronics & Telecommunication Engineering 12. ET Electronics & Telecommunication Engineering 13. GE Global Elective 14. HSS Humanities and Social Sciences 15. IM Industrial Engineering & Management 16. IS Information Science & Engineering 17. L Laboratory 18. MA Mathematics 19. MBT M. Tech in Biotechnology 20. MCE M. Tech in Computer Science & Engineering 21. MCN M. Tech. in Computer Network Engineering 22. MCS M. Tech. in Digital Communication 24. ME Mechanical Engineering 25. MHT M. Tech. in Highway Technology 26. MIT M. Tech. in Machine Design 27. MMD M. Tech. in Product Design & Manufacturing 29. MPE M. Tech. in Product Design & Manufacturing 30. MSE M. Tech. in Software Engineering 31. MST M. Tech. in Suftware Engineering 32. MVE M. Tech. in Suftware Engineering 33. N Internship 34. P Projects (Minor / Major) 35. PHY Physics 36. SDA Skill Development Activity 37. SEE Semester End Examination 38. T Theory 39. TL Theory Integrated with Laboratory	3.	BT	Biotechnology
6. CIE Continuous Internal Evaluation 7. CS Computer Science & Engineering 8. CV Civil Engineering 9. EC Electronics & Communication Engineering 10. EE Electrical & Electronics Engineering 11. EI Electronics & Instrumentation Engineering 12. ET Electronics & Telecommunication Engineering 13. GE Global Elective 14. HSS Humanities and Social Sciences 15. IM Industrial Engineering & Management 16. IS Information Science & Engineering 17. L Laboratory 18. MA Mathematics 19. MBT M. Tech in Biotechnology 20. MCE M. Tech. in Computer Science & Engineering 21. MCN M. Tech. in Computer Network Engineering 22. MCS M. Tech. in Digital Communication 24. ME Mechanical Engineering 25. MHT M. Tech. in Information Technology 26. MIT M. Tech. in Information Technology 27. MMD M. Tech. in Machine Design 28. MPD M. Tech. in Power Electronics 30. MSE M. Tech. in Software Engineering 31. MST M. Tech. in Software Engineering 32. MVE M. Tech. in Software Engineering 33. N Internship 34. P Projects (Minor / Major) 35. PHY Physics 36. SDA Skill Development Activity 37. SEE Semester End Examination 38. T Theory 39. TL Theory Integrated with Laboratory	4.	СН	Chemical Engineering
7. CS Computer Science & Engineering 8. CV Civil Engineering 9. EC Electronics & Communication Engineering 10. EE Electronics & Instrumentation Engineering 11. EI Electronics & Instrumentation Engineering 12. ET Electronics & Telecommunication Engineering 13. GE Global Elective 14. HSS Humanities and Social Sciences 15. IM Industrial Engineering & Management 16. IS Information Science & Engineering 17. L Laboratory 18. MA Mathematics 19. MBT M. Tech in Biotechnology 20. MCE M. Tech. in Computer Science & Engineering 21. MCN M. Tech. in Computer Network Engineering 22. MCS M. Tech. in Communication Systems 23. MDC M. Tech. in Digital Communication 24. ME Mechanical Engineering 25. MHT M. Tech. in Information Technology 26. MIT M. Tech. in Information Technology 27. MMD M. Tech. in Machine Design 28. MPD M. Tech. in Power Electronics 30. MSE M. Tech. in Software Engineering 31. MST M. Tech. in Structural Engineering 32. MVE M. Tech. in Structural Engineering 33. N Internship 34. P Projects (Minor / Major) 35. PHY Physics 36. SDA Skill Development Activity 37. SEE Semester End Examination 38. T Theory 39. TL Theory Integrated with Laboratory	5.	CHY	Chemistry
8. CV Civil Engineering 9. EC Electronics & Communication Engineering 10. EE Electrical & Electronics Engineering 11. EI Electronics & Instrumentation Engineering 12. ET Electronics & Telecommunication Engineering 13. GE Global Elective 14. HSS Humanities and Social Sciences 15. IM Industrial Engineering & Management 16. IS Information Science & Engineering 17. L Laboratory 18. MA Mathematics 19. MBT M. Tech in Biotechnology 20. MCE M. Tech. in Computer Science & Engineering 21. MCN M. Tech. in Computer Network Engineering 22. MCS M. Tech. in Digital Communication 24. ME Mechanical Engineering 25. MHT M. Tech. in Highway Technology 26. MIT M. Tech. in Information Technology 27. MMD M. Tech. in Information Technology 28. MPD M. Tech. in Power Electronics 30. MSE M. Tech. in Software Engineering 31. MST M. Tech. in Software Engineering 32. MVE M. Tech. in Software Engineering 33. N Internship 34. P Projects (Minor / Major) 35. PHY Physics 36. SDA Skill Development Activity 37. SEE Semester End Examination 38. T Theory 39. TL Theory Integrated with Laboratory	6.	CIE	Continuous Internal Evaluation
9. EC Electronics & Communication Engineering 10. EE Electrical & Electronics Engineering 11. EI Electronics & Instrumentation Engineering 12. ET Electronics & Telecommunication Engineering 13. GE Global Elective 14. HSS Humanities and Social Sciences 15. IM Industrial Engineering & Management 16. IS Information Science & Engineering 17. L Laboratory 18. MA Mathematics 19. MBT M. Tech in Biotechnology 20. MCE M. Tech. in Computer Science & Engineering 21. MCN M. Tech. in Computer Network Engineering 22. MCS M. Tech. in Digital Communication 24. ME Mechanical Engineering 25. MHT M. Tech. in Highway Technology 26. MIT M. Tech. in Information Technology 27. MMD M. Tech. in Machine Design 28. MPD M. Tech. in Product Design & Manufacturing 29. MPE M. Tech. in Software Engineering 31. MST M. Tech. in Software Engineering 32. MVE M. Tech. in Software Engineering 33. N Internship 34. P Projects (Minor / Major) 35. PHY Physics 36. SDA Skill Development Activity 37. SEE Semester End Examination 38. T Theory 39. TL Theory Integrated with Laboratory	7.	CS	Computer Science & Engineering
10. EE Electrical & Electronics Engineering 11. EI Electronics & Instrumentation Engineering 12. ET Electronics & Telecommunication Engineering 13. GE Global Elective 14. HSS Humanities and Social Sciences 15. IM Industrial Engineering & Management 16. IS Information Science & Engineering 17. L Laboratory 18. MA Mathematics 19. MBT M. Tech in Biotechnology 20. MCE M. Tech. in Computer Science & Engineering 21. MCN M. Tech. in Computer Network Engineering 22. MCS M. Tech. in Digital Communication 24. ME Mechanical Engineering 25. MHT M. Tech. in Highway Technology 26. MIT M. Tech. in Highway Technology 27. MMD M. Tech. in Machine Design 28. MPD M. Tech. in Product Design & Manufacturing 29. MPE M. Tech. in Software Engineering 30. MSE M. Tech. in Software Engineering 31. MST M. Tech. in Structural Engineering 32. MVE M. Tech. in Software Engineering 33. N Internship 34. P Projects (Minor / Major) 35. PHY Physics 36. SDA Skill Development Activity 37. SEE Semester End Examination 38. T Theory 39. TL Theory Integrated with Laboratory	8.	CV	Civil Engineering
11. EI Electronics & Instrumentation Engineering 12. ET Electronics & Telecommunication Engineering 13. GE Global Elective 14. HSS Humanities and Social Sciences 15. IM Industrial Engineering & Management 16. IS Information Science & Engineering 17. L Laboratory 18. MA Mathematics 19. MBT M. Tech in Biotechnology 20. MCE M. Tech. in Computer Science & Engineering 21. MCN M. Tech. in Computer Network Engineering 22. MCS M. Tech. in Digital Communication Systems 23. MDC M. Tech. in Digital Communication 24. ME Mechanical Engineering 25. MHT M. Tech. in Highway Technology 26. MIT M. Tech. in Information Technology 27. MMD M. Tech. in Machine Design 28. MPD M. Tech. in Product Design & Manufacturing 29. MPE M. Tech. in Power Electronics 30. MSE M. Tech. in Software Engineering 31. MST M. Tech. in Structural Engineering 32. MVE M. Tech. in VLSI Design & Embedded Systems 33. N Internship 34. P Projects (Minor / Major) 35. PHY Physics 36. SDA Skill Development Activity 37. SEE Semester End Examination 38. T Theory 39. TL Theory Integrated with Laboratory	9.	EC	Electronics & Communication Engineering
12. ET Electronics & Telecommunication Engineering 13. GE Global Elective 14. HSS Humanities and Social Sciences 15. IM Industrial Engineering & Management 16. IS Information Science & Engineering 17. L Laboratory 18. MA Mathematics 19. MBT M. Tech in Biotechnology 20. MCE M. Tech. in Computer Science & Engineering 21. MCN M. Tech. in Computer Network Engineering 22. MCS M. Tech. in Digital Communication Systems 23. MDC M. Tech. in Digital Communication 24. ME Mechanical Engineering 25. MHT M. Tech. in Highway Technology 26. MIT M. Tech. in Information Technology 27. MMD M. Tech. in Machine Design 28. MPD M. Tech. in Product Design & Manufacturing 29. MPE M. Tech. in Software Engineering 31. MST M. Tech. in Software Engineering 32. MVE M. Tech. in Structural Engineering 33. N Internship 34. P Projects (Minor / Major) 35. PHY Physics 36. SDA Skill Development Activity 37. SEE Semester End Examination 38. T Theory 39. TL Theory Integrated with Laboratory	10.	EE	Electrical & Electronics Engineering
13. GE Global Elective  14. HSS Humanities and Social Sciences  15. IM Industrial Engineering & Management  16. IS Information Science & Engineering  17. L Laboratory  18. MA Mathematics  19. MBT M. Tech in Biotechnology  20. MCE M. Tech. in Computer Science & Engineering  21. MCN M. Tech. in Computer Network Engineering  22. MCS M. Tech. in Digital Communication Systems  23. MDC M. Tech. in Digital Communication  24. ME Mechanical Engineering  25. MHT M. Tech. in Highway Technology  26. MIT M. Tech. in Information Technology  27. MMD M. Tech. in Machine Design  28. MPD M. Tech in Product Design & Manufacturing  29. MPE M. Tech. in Power Electronics  30. MSE M. Tech. in Software Engineering  31. MST M. Tech. in Structural Engineering  32. MVE M. Tech. in VLSI Design & Embedded Systems  33. N Internship  34. P Projects (Minor / Major)  35. PHY Physics  36. SDA Skill Development Activity  37. SEE Semester End Examination  38. T Theory  39. TL Theory Integrated with Laboratory	11.	EI	Electronics & Instrumentation Engineering
14.HSSHumanities and Social Sciences15.IMIndustrial Engineering & Management16.ISInformation Science & Engineering17.LLaboratory18.MAMathematics19.MBTM. Tech in Biotechnology20.MCEM. Tech. in Computer Science & Engineering21.MCNM. Tech. in Computer Network Engineering22.MCSM. Tech. in Communication Systems23.MDCM. Tech. in Digital Communication24.MEMechanical Engineering25.MHTM. Tech. in Highway Technology26.MITM. Tech. in Information Technology27.MMDM. Tech. in Machine Design28.MPDM. Tech. in Product Design & Manufacturing29.MPEM. Tech. in Power Electronics30.MSEM. Tech. in Software Engineering31.MSTM. Tech. in Structural Engineering32.MVEM. Tech. in VLSI Design & Embedded Systems33.NInternship34.PProjects (Minor / Major)35.PHYPhysics36.SDASkill Development Activity37.SEESemester End Examination38.TTheory39.TLTheory Integrated with Laboratory	12.	ET	Electronics & Telecommunication Engineering
15. IM Industrial Engineering & Management  16. IS Information Science & Engineering  17. L Laboratory  18. MA Mathematics  19. MBT M. Tech in Biotechnology  20. MCE M. Tech. in Computer Science & Engineering  21. MCN M. Tech. in Computer Network Engineering  22. MCS M. Tech. in Communication Systems  23. MDC M. Tech. in Digital Communication  24. ME Mechanical Engineering  25. MHT M. Tech. in Highway Technology  26. MIT M. Tech. in Information Technology  27. MMD M. Tech. in Machine Design  28. MPD M. Tech. in Product Design & Manufacturing  29. MPE M. Tech. in Software Engineering  30. MSE M. Tech. in Structural Engineering  31. MST M. Tech. in VLSI Design & Embedded Systems  33. N Internship  34. P Projects (Minor / Major)  35. PHY Physics  36. SDA Skill Development Activity  37. SEE Semester End Examination  38. T Theory  39. TL Theory Integrated with Laboratory	13.	GE	Global Elective
16. IS Information Science & Engineering 17. L Laboratory 18. MA Mathematics 19. MBT M. Tech in Biotechnology 20. MCE M. Tech. in Computer Science & Engineering 21. MCN M. Tech. in Computer Network Engineering 22. MCS M. Tech. in Communication Systems 23. MDC M. Tech. in Digital Communication 24. ME Mechanical Engineering 25. MHT M. Tech. in Highway Technology 26. MIT M. Tech. in Information Technology 27. MMD M. Tech. in Machine Design 28. MPD M. Tech in Product Design & Manufacturing 29. MPE M. Tech. in Software Engineering 31. MST M. Tech. in Structural Engineering 32. MVE M. Tech. in VLSI Design & Embedded Systems 33. N Internship 34. P Projects (Minor / Major) 35. PHY Physics 36. SDA Skill Development Activity 37. SEE Semester End Examination 38. T Theory 39. TL Theory Integrated with Laboratory	14.	HSS	Humanities and Social Sciences
17. L Laboratory  18. MA Mathematics  19. MBT M. Tech in Biotechnology  20. MCE M. Tech. in Computer Science & Engineering  21. MCN M. Tech. in Computer Network Engineering  22. MCS M. Tech. in Communication Systems  23. MDC M. Tech. in Digital Communication  24. ME Mechanical Engineering  25. MHT M. Tech. in Highway Technology  26. MIT M. Tech. in Information Technology  27. MMD M. Tech. in Machine Design  28. MPD M. Tech. in Product Design & Manufacturing  29. MPE M. Tech. in Software Engineering  30. MSE M. Tech. in Structural Engineering  31. MST M. Tech. in VLSI Design & Embedded Systems  33. N Internship  34. P Projects (Minor / Major)  35. PHY Physics  36. SDA Skill Development Activity  37. SEE Semester End Examination  38. T Theory  39. TL Theory Integrated with Laboratory	15.	IM	Industrial Engineering & Management
18. MA Mathematics  19. MBT M. Tech in Biotechnology  20. MCE M. Tech. in Computer Science & Engineering  21. MCN M. Tech. in Computer Network Engineering  22. MCS M. Tech. in Communication Systems  23. MDC M. Tech. in Digital Communication  24. ME Mechanical Engineering  25. MHT M. Tech. in Highway Technology  26. MIT M. Tech. in Information Technology  27. MMD M. Tech. in Machine Design  28. MPD M. Tech. in Product Design & Manufacturing  29. MPE M. Tech. in Power Electronics  30. MSE M. Tech. in Software Engineering  31. MST M. Tech. in Structural Engineering  32. MVE M. Tech. in VLSI Design & Embedded Systems  33. N Internship  34. P Projects (Minor / Major)  35. PHY Physics  36. SDA Skill Development Activity  37. SEE Semester End Examination  38. T Theory  39. TL Theory Integrated with Laboratory	16.	IS	Information Science & Engineering
19. MBT M. Tech in Biotechnology 20. MCE M. Tech. in Computer Science & Engineering 21. MCN M. Tech. in Computer Network Engineering 22. MCS M. Tech. in Communication Systems 23. MDC M. Tech. in Digital Communication 24. ME Mechanical Engineering 25. MHT M. Tech. in Highway Technology 26. MIT M. Tech. in Information Technology 27. MMD M. Tech. in Machine Design 28. MPD M. Tech in Product Design & Manufacturing 29. MPE M. Tech. in Power Electronics 30. MSE M. Tech. in Software Engineering 31. MST M. Tech. in Structural Engineering 32. MVE M. Tech. in VLSI Design & Embedded Systems 33. N Internship 34. P Projects (Minor / Major) 35. PHY Physics 36. SDA Skill Development Activity 37. SEE Semester End Examination 38. T Theory 39. TL Theory Integrated with Laboratory	17.	L	Laboratory
20. MCE M. Tech. in Computer Science & Engineering 21. MCN M. Tech. in Computer Network Engineering 22. MCS M. Tech. in Communication Systems 23. MDC M. Tech. in Digital Communication 24. ME Mechanical Engineering 25. MHT M. Tech. in Highway Technology 26. MIT M. Tech. in Information Technology 27. MMD M. Tech. in Machine Design 28. MPD M. Tech in Product Design & Manufacturing 29. MPE M. Tech. in Power Electronics 30. MSE M. Tech. in Software Engineering 31. MST M. Tech. in Structural Engineering 32. MVE M. Tech. in VLSI Design & Embedded Systems 33. N Internship 34. P Projects (Minor / Major) 35. PHY Physics 36. SDA Skill Development Activity 37. SEE Semester End Examination 38. T Theory 39. TL Theory Integrated with Laboratory	18.	MA	Mathematics
21. MCN M. Tech. in Computer Network Engineering  22. MCS M. Tech. in Communication Systems  23. MDC M. Tech. in Digital Communication  24. ME Mechanical Engineering  25. MHT M. Tech. in Highway Technology  26. MIT M. Tech. in Information Technology  27. MMD M. Tech. in Machine Design  28. MPD M. Tech. in Product Design & Manufacturing  29. MPE M. Tech. in Power Electronics  30. MSE M. Tech. in Software Engineering  31. MST M. Tech. in Structural Engineering  32. MVE M. Tech. in VLSI Design & Embedded Systems  33. N Internship  34. P Projects (Minor / Major)  35. PHY Physics  36. SDA Skill Development Activity  37. SEE Semester End Examination  38. T Theory  39. TL Theory Integrated with Laboratory	19.	MBT	M. Tech in Biotechnology
22. MCS M. Tech. in Communication Systems  23. MDC M. Tech. in Digital Communication  24. ME Mechanical Engineering  25. MHT M. Tech. in Highway Technology  26. MIT M. Tech. in Information Technology  27. MMD M. Tech. in Machine Design  28. MPD M. Tech. in Power Electronics  30. MSE M. Tech. in Power Electronics  30. MSE M. Tech. in Software Engineering  31. MST M. Tech. in Structural Engineering  32. MVE M. Tech. in VLSI Design & Embedded Systems  33. N Internship  34. P Projects (Minor / Major)  35. PHY Physics  36. SDA Skill Development Activity  37. SEE Semester End Examination  38. T Theory  39. TL Theory Integrated with Laboratory	20.	MCE	M. Tech. in Computer Science & Engineering
23. MDC M. Tech. in Digital Communication  24. ME Mechanical Engineering  25. MHT M. Tech. in Highway Technology  26. MIT M. Tech. in Information Technology  27. MMD M. Tech. in Machine Design  28. MPD M. Tech in Product Design & Manufacturing  29. MPE M. Tech. in Power Electronics  30. MSE M. Tech. in Software Engineering  31. MST M. Tech. in Structural Engineering  32. MVE M. Tech. in VLSI Design & Embedded Systems  33. N Internship  34. P Projects (Minor / Major)  35. PHY Physics  36. SDA Skill Development Activity  37. SEE Semester End Examination  38. T Theory  39. TL Theory Integrated with Laboratory	21.	MCN	M. Tech. in Computer Network Engineering
24. ME Mechanical Engineering 25. MHT M. Tech. in Highway Technology 26. MIT M. Tech. in Information Technology 27. MMD M. Tech. in Machine Design 28. MPD M. Tech in Product Design & Manufacturing 29. MPE M. Tech. in Power Electronics 30. MSE M. Tech. in Software Engineering 31. MST M. Tech. in Structural Engineering 32. MVE M. Tech. in VLSI Design & Embedded Systems 33. N Internship 34. P Projects (Minor / Major) 35. PHY Physics 36. SDA Skill Development Activity 37. SEE Semester End Examination 38. T Theory 39. TL Theory Integrated with Laboratory	22.	MCS	M. Tech. in Communication Systems
25. MHT M. Tech. in Highway Technology 26. MIT M. Tech. in Information Technology 27. MMD M. Tech. in Machine Design 28. MPD M. Tech in Product Design & Manufacturing 29. MPE M. Tech. in Power Electronics 30. MSE M. Tech. in Software Engineering 31. MST M. Tech. in Structural Engineering 32. MVE M. Tech. in VLSI Design & Embedded Systems 33. N Internship 34. P Projects (Minor / Major) 35. PHY Physics 36. SDA Skill Development Activity 37. SEE Semester End Examination 38. T Theory 39. TL Theory Integrated with Laboratory	23.	MDC	M. Tech. in Digital Communication
26. MIT M. Tech. in Information Technology 27. MMD M. Tech. in Machine Design 28. MPD M. Tech in Product Design & Manufacturing 29. MPE M. Tech. in Power Electronics 30. MSE M. Tech. in Software Engineering 31. MST M. Tech. in Structural Engineering 32. MVE M. Tech. in VLSI Design & Embedded Systems 33. N Internship 34. P Projects (Minor / Major) 35. PHY Physics 36. SDA Skill Development Activity 37. SEE Semester End Examination 38. T Theory 39. TL Theory Integrated with Laboratory	24.	ME	Mechanical Engineering
27. MMD M. Tech. in Machine Design  28. MPD M. Tech in Product Design & Manufacturing  29. MPE M. Tech. in Power Electronics  30. MSE M. Tech. in Software Engineering  31. MST M. Tech. in Structural Engineering  32. MVE M. Tech. in VLSI Design & Embedded Systems  33. N Internship  34. P Projects (Minor / Major)  35. PHY Physics  36. SDA Skill Development Activity  37. SEE Semester End Examination  38. T Theory  39. TL Theory Integrated with Laboratory	25.	MHT	M. Tech. in Highway Technology
28. MPD M. Tech in Product Design & Manufacturing  29. MPE M. Tech. in Power Electronics  30. MSE M. Tech. in Software Engineering  31. MST M. Tech. in Structural Engineering  32. MVE M. Tech. in VLSI Design & Embedded Systems  33. N Internship  34. P Projects (Minor / Major)  35. PHY Physics  36. SDA Skill Development Activity  37. SEE Semester End Examination  38. T Theory  39. TL Theory Integrated with Laboratory	26.	MIT	M. Tech. in Information Technology
29. MPE M. Tech. in Power Electronics 30. MSE M. Tech. in Software Engineering 31. MST M. Tech. in Structural Engineering 32. MVE M. Tech. in VLSI Design & Embedded Systems 33. N Internship 34. P Projects (Minor / Major) 35. PHY Physics 36. SDA Skill Development Activity 37. SEE Semester End Examination 38. T Theory 39. TL Theory Integrated with Laboratory	27.	MMD	M. Tech. in Machine Design
30. MSE M. Tech. in Software Engineering 31. MST M. Tech. in Structural Engineering 32. MVE M. Tech. in VLSI Design & Embedded Systems 33. N Internship 34. P Projects (Minor / Major) 35. PHY Physics 36. SDA Skill Development Activity 37. SEE Semester End Examination 38. T Theory 39. TL Theory Integrated with Laboratory	28.	MPD	M. Tech in Product Design & Manufacturing
31. MST M. Tech. in Structural Engineering 32. MVE M. Tech. in VLSI Design & Embedded Systems 33. N Internship 34. P Projects (Minor / Major) 35. PHY Physics 36. SDA Skill Development Activity 37. SEE Semester End Examination 38. T Theory 39. TL Theory Integrated with Laboratory	29.	MPE	M. Tech. in Power Electronics
32. MVE M. Tech. in VLSI Design & Embedded Systems  33. N Internship  34. P Projects (Minor / Major)  35. PHY Physics  36. SDA Skill Development Activity  37. SEE Semester End Examination  38. T Theory  39. TL Theory Integrated with Laboratory	30.	MSE	M. Tech. in Software Engineering
33. N Internship 34. P Projects (Minor / Major) 35. PHY Physics 36. SDA Skill Development Activity 37. SEE Semester End Examination 38. T Theory 39. TL Theory Integrated with Laboratory	31.	MST	M. Tech. in Structural Engineering
34. P Projects (Minor / Major) 35. PHY Physics 36. SDA Skill Development Activity 37. SEE Semester End Examination 38. T Theory 39. TL Theory Integrated with Laboratory	32.	MVE	M. Tech. in VLSI Design & Embedded Systems
35. PHY Physics 36. SDA Skill Development Activity 37. SEE Semester End Examination 38. T Theory 39. TL Theory Integrated with Laboratory	33.	N	Internship
36. SDA Skill Development Activity 37. SEE Semester End Examination 38. T Theory 39. TL Theory Integrated with Laboratory	34.	P	Projects (Minor / Major)
37. SEE Semester End Examination 38. T Theory 39. TL Theory Integrated with Laboratory	35.	PHY	Physics
38. T Theory 39. TL Theory Integrated with Laboratory	36.	SDA	Skill Development Activity
39. TL Theory Integrated with Laboratory	37.	SEE	Semester End Examination
, , , , , , , , , , , , , , , , , , ,	38.	T	Theory
40. VTU Visvesvaraya Technological University	39.	TL	Theory Integrated with Laboratory
	40.	VTU	Visvesvaraya Technological University

## **POSTGRADUATE PROGRAMS**

Autonomous Institution Affiliated to Visvesvaraya Technological University, Belagavi

S1. No	Core Department	Program	Code
1.	BT	M. Tech in Biotechnology	MBT
2.	CS	M. Tech in Computer Science & Engineering	MCE
3.	CS	M. Tech in Computer Network Engineering	MCN
4.	CV	M. Tech in Structural Engineering	MST
5.	CV	M. Tech in Highway Technology	MHT
6.	EC	M. Tech in VLSI Design & Embedded Systems	MVE
7.	EC	M. Tech in Communication Systems	MCS
8.	EE	M. Tech in Power Electronics	MPE
9.	ET	M. Tech in Digital Communication	MDC
10.	IS	M. Tech in Software Engineering	MSE
11.	IS	M. Tech in Information Te <mark>ch</mark> nology	MIT
12.	ME	M. Tech in Product Design & Manufacturing	MPD
13.	ME	M. Tech in Machine Desig <mark>n</mark>	MMD

# DEPARTMENT OF ELECTRONICS & COMMUNICATION ENGINEERING

#### **VISION**

Imparting quality technical education through interdisciplinary research, innovation and teamwork for developing inclusive & sustainable technology in the area of Electronics and Communication Engineering

#### **MISSION**

- 1. To impart quality technical education to produce industry-ready engineers with a research outlook.
- 2. To train the Electronics & Communication Engineering graduates to meet future global challenges by inculcating a quest for modern technologies in the emerging areas.
- 3. To create centres of excellence in the field of Electronics & Communication Engineering with industrial and university collaborations.
- 4. To develop entrepreneurial skills among the graduates to create new employment opportunities

#### PROGRAMME OUTCOMES (PO)

- M. Tech in **VLSI Design and Embedded Systems** graduates will be able to:
- PO1: Independently carry out research/investigation and development work to solve the practical problems related to VLSI Design and Embedded Systems.
- PO2: Write and present a substantial technical report/document in the field of VLSI Design and Embedded Systems
- PO3: Demonstrate a degree of mastery over the area of VLSI Design and Embedded Systems. The mastery should be level higher than the requirements of bachelor's in Electronics & Communication Engineering program.
- PO4: Abstract the requirements of modern microelectronics and smart systems to offer innovative solutions with available IPs and interfaces.
- PO5: Design and develop VLSI and Embedded modules with good economics to meet Quality of Service.
- PO6: Acquire professional and intellectual integrity, research ethics and execute socioconcern projects related to modern VLSI and Embedded Systems.

MVE., M. Tech. 2022 SCHEME Page 4 of 99

## **INDEX**

S1. No.	Course Code	Course Title	Page No.
1	22MVE11T	Digital System Design with FPGA	09 – 10
2	22MVE12TL	Digital IC Design	11 - 12
3	22MVE13T	Advanced Embedded System Design	13 – 14
4	22MVE14L	ARM CPUs Programming Lab	15 – 16
	22MVE1A1T	Low Power VLSI Design	17 – 18
	22MVE1A2T	ASIC Design	19 – 20
5	22MVE1A3T	VLSI Digital Signal Processing	21 – 22
	22MVE1A4T	Real Time Embedded Systems	23 – 24
	22MVE1A5T	Semiconductor Device Modelling	25 – 26
	22MVE1B1T	Static Timing Analysis	27 – 28
	22MVE1B2T	System On Chip Design	29 – 30
6	22MVE1B3T	IC Technology	31 – 32
	22MVE1B4T	IOT System Design & Architecture	33 – 34
	22MVE1B5T	VLSI for Data Conversion Circuits	35 – 36
7	22IM21T	Research Methodology	37 – 38
8	22MVE22TL	Analog IC Design	39 – 40
9	22MVE23T	System Verilog for Design & Verification	41 – 42
	22MCS2C1T	Development of Modem SoCs for Wireless, Wireline and IOT applications	43 – 44
	22MVE2C2T	VLSI Memory Chip Design	45 – 46
	22MVE2C3T	Robotics and Industrial Automation	47 – 48
	22MVE2C4T	Automotive Electronics	49 – 50
	22MVE2C5T	Physical Design	51 – 52
	22BT2D01T	Bioinspired Engineering	53 – 54
	22BT2D02T	Health Informatics	55 – 56
	22CS2D03T	Business Analytics	57 – 58
	22CV2D04T	Industrial and Occupational Health and Safety	59 – 60
	22CV2D05T	Intelligent Transportation Systems	61 – 62
	22EC2D06T	Electronic System Design	63 – 64
7 8 9	22EC2D07T	Evolution of Wireless Technologies	65 – 66
	22ET2D08T	Tracking and Navigation Systems	67 – 68
	22IM2D09T	Project Management	69 – 70
	22IS2D10T	Database and Information Systems	71 – 72
	22IS2D11T	Management Information Systems	73 – 74
	22MAT2D12T	Statistical and Optimization Methods	75 – 76
	22ME2D13T	Industry 4.0	77 – 78
12	22MVE24L	Analog Layout Design Lab	79
13	22HSS25T	1	80 – 81
14	22MVE31T	5	82 – 83
15	22MVE3E1T	VLSI Testing	84 – 85



Autonomous Institution Affiliated to Visvesvaraya Technological University, Belagavi

Approved by AICTE, New Delhi

	22MVE3E2T	High Speed Digital Design	86 – 87
	22MVE3E3T	RFIC Design	88 – 89
22MVE3E4T		Signal Processing & ML on Microcontrollers	90 – 91
	22MVE3E5T	MEMS and Smart Systems	92 – 93
16	22MVE32N	Internship	94
17	22MVE33P	Minor Project	95
18	22MVE41P	Major Project	96
19	22HSS42	Professional Skills Development-II	-





M. Tech in VI.SI Design & Embedded Systems: MVE

141. 1	M. Teel III Vasi Design & Binbedded Systems. MVB											
I SE	MESTER M.Te	ch										
S1.				edit A	lloc	ation			CIE	Max	SEE	Max
No.	Course Code	Course Title	т	T/	D	Total	BoS	Category	Duration	Marks	Duration	Marks
110.		11.00	ъ	SDA	Р	Total			(H)	CIE	(H)	SEE
1	22MVE11T	Digital System Design with FPGA	3	1	0	4	EC	Theory	1.5	100	3	100
2	22MVE12TL	Digital IC Design	3	0	1	4	EC	Theory+Lab	1.5	100	3	100
3	22MVE13T	Advanced Embedded System Design	3	1	0	4	EC	Theory	1.5	100	3	100
4	22MVE14L	ARM CPUs Programming Lab	1	0	1	2	EC	Lab	1.5	50	3	50
5	22MVE1AXT	Elective A (Professional Elective)	3	0	0	3	EC	Theory	1.5	100	3	100
6	22MVE1BXT	Elective B (Professional Elective)	3	0	0	3	EC	Theory	1.5	100	3	100

Note: For the course code 22HSS42, Students need to select one ONLINE MOOC course as recommended by HSS BoS. This course can be selected anytime between I to III semester and it will be evaluated during IV semester.

20

Code	Elective A (Professional Elective)	Code	Elective B (Professional Elective)
22MVE1A1T	Low Power VLSI Design	22MVE1B1T	Static Timing Analysis
22MVE1A2T	ASIC Design	22MVE1B2T	System On Chip Design
22MVE1A3T	VLSI Digital Signal Processing	22MVE1B3T	IC Technology
22MVE1A4T	Real Time Embedded Systems	22MVE1B4T	IOT System Design & Architecture
22MVE1A5T	Semiconductor Device Modelling	22MVE1B5T	VLSI for Data Conversion Circuits

II S	II SEMESTER M.Tech											
Sl.		1207	Credit Allocation				~/		CIE	Max	SEE	Max
No.	Course Code	10 7.		T/	14				Duration	Marks	Duration	Marks
110.		Course Title	L	SDA	P	Total	BoS	Category	(H)	CIE	(H)	SEE
1	22IM21T	Research Methodology	3	0	0	3	IM	Theory	1.5	100	3	100
2	22MVE22TL	Analog IC Design	3	0	1	4	EC	Theory+Lab	1.5	100	3	100
3	22MVE23T	System Verilog for Design & Verification	3	0	0	3	EC	Theory	1.5	100	3	100
4	22XXX2CXT	Elective C (Professional Elective)	3	0	0	3	EC	Theory	1.5	100	3	100
5	22XXX2DXXT	Elective D (Global Elective)	3	0	0	3	Res. BoS	Theory	1.5	100	3	100
6	22MVE24L	Analog Layout Design Lab	1	0	1	2	EC	Lab	1.5	50	3	50
7	22HSS25T	Professional Skills Development-I	2	0	0	2	HSS	Theory*	1.5	50	2	50
* Ex	ternal Agencu u	vill be conducting the classes and both CIE and SEE i	will	be eve	alua	ited bu	the Agenci	1.				

20

	——————————————————————————————————————
Code	Elective C (Professional Elective)
22MCS2C1T	Development of Modem SoCs for Wireless, Wireline and IOT applications
22MVF2C2T Tech	VLSI Memory Chip Design 2022 SCHEME Robotics and Industrial Automation
22MVE2C3T	Robotics and Industrial Automation
22MVE2C4T	Automotive Electronics
OOMVEOC5T	Physical Design



Institution Affiliate	d
to Visvesvaraya	
Technological	
University Relana	vi

Elective D (Global Elective)										
22BT2D01T	Bioinspired Engineering	Tracking and Navigation Systems								
22BT2D02T	Health Informatics	22IM2D09T	Project Management							
22CS2D03T	Business Analytics	22IS2D10T	Database and Information Systems							
22CV2D04T	Industrial and Occupational Health and Safety	22IS2D11T	Management Information Systems							
22CV2D05T	Intelligent Transportation Systems	22MAT2D12T	Statistical and Optimization Methods							
22EC2D06T	Electronic System Design	22ME2D13T	Industry 4.0							
22EC2D07T	Evolution of Wireless Technologies	7/2/2								

III S	SEMESTER M.1	Cech Cech										
01		/ 85		edit A	lloc	ation			CIE	Max	SEE	Max
S1. No.	Course Code	Course Title	т .	T/	Р	T-4-1	BoS	Category	Duration	Marks	Duration	Marks
INO.		(6)	L	SDA	Р	Total			(H)	CIE	(H)	SEE
1	22MVE31T	Algorithms for VLSI Design Automation	3	1	0	4	EC	Theory	1.5	100	3	100
2	22MVE3EXT	Elective E (Professional Elective)	3	1	0	4	EC	Theory	1.5	100	3	100
3	22MVE32N	Internship	0	0	6	6	EC	Internship	1.5	50	3	50
4	22MVE33P	Minor Project	0	0	6	6	EC	Project	1.5	50	3	50

		20
Code	Elective E (Professional Elective)	
22MVE3E1T	VLSI Testing	
22MVE3E2T	High Speed Digital Design	
22MVE3E3T	RFIC Design	
22MVE3E4T	Signal Processing & ML on Microcontrollers	
22MVE3E5T	MEMS and Smart Systems	

IV S	SEMESTER M.T	ech										
01			Cr	edit A	lloc	ation			CIE	Max	SEE	Max
S1. No.	Course Code	Course Title	т.	T/	D	Total	BoS	Category	Duration	Marks	Duration	Marks
NO.			Г	SDA	Р	Total			(H)	CIE	(H)	SEE
1	22MVE41P	Major Project	0	0	18	18	EC	Project	1.5	100	3	100
2	22HSS42	Professional Skills Development-II	2	0	0	2	HSS	NPTEL		50	ONLINE	50
Stu	dent need to sul	bmit the certificate for the evaluation of Course code	22	HSS4	2							

20



		SEMESTER: I		
Course Code	: 22MVE11T	Digital System Design with FPGA	CIE Marks	: 100
Credits L-T-P	: 3-1-0	Digital System Design with FFGA	SEE Marks	: 100
Hours	: 42L + 28T	(Professional Core - 1)	SEE Durations	: 3 Hrs
Facu	lty Coordinator:	Dr. Arun Kumar P.Chavan	•	•
		UNIT - I		9 Hrs

Introduction to Verilog and Design Methodology: Verilog IEEE standards, Verilog Data Types: Net, Register and Constant. Verilog Operators, Number representation and Verilog ports, Simulation and Synthesis, Test-benches. Verilog Primitives. Logic Simulation, Design Verification, and Test Methodology: Four-Value Logic and Signal Resolution in Verilog, Test Methodology Signal Generators for Test benches, Sized Numbers.

Introduction to Design Methodology: Digital Systems and Embedded Systems, Real-world circuits. Design Methodology: Design Flow-Architecture, Functional design and verification, Synthesis, Physical design. Design Optimization-Area, Timing and Power, System representation.

UNIT - II 9 Hrs

Number Basics and Verilog Modelling Styles: Number Basics: Unsigned and Signed Integers, Fixed-point and Floating-point Numbers. Boolean Functions and Boolean Algebra, Verilog models for Boolean switching function, Binary Coding.

Behavioural Modelling: Latches and Level-Sensitive Circuits in Verilog, Cyclic Behavioural Models of Flip-Flops and Latches, Behavioural Models of Multiplexers, Encoders, Decoders and Arithmetic circuits. Dataflow Modelling: Boolean Equation-Based Models of Combinational Logic, Propagation Delay and Continuous Assignments. Linear-Feedback Shift Register. Tasks & Functions.

Structural Modelling: Design of Combinational Logic, Verilog Structural Models, Top-Down Design and Nested Modules. (Hands on using Xilinx Vivado tool)

UNIT - III 8 Hrs

Synthesis of Digital Sub-systems: Synthesis of Combinational Sub-systems: Introduction to Synthesis, Synthesis of Combinational Logic, Synthesis of Sequential Logic with Latches, Synthesis of Three-state Devices and Bus Interfaces. Synthesis of Sequential Sub-systems: Synthesis of Sequential Logic with Flip-Flops, Synthesis of Explicit State Machines, Registered Logic, State Encoding, Synthesis of Implicit State Machines, Registers and Counters. (Hand on using Xilinx Vivado)

UNIT - IV 8 Hrs

System Implementation and Fabrics: CPLD vs FPGA Architecture - Programming Technologies-Chip I/O-Programmable Logic Blocks- Fabric and Architecture of FPGA. Xilinx Virtex 5.0 Architecture - Xilinx Virtex VI Architecture - ALTERA Cyclone II Architecture - ALTERA Stratix IV Architecture, Hardcore and Softcore FPGA. (Examples such as counter, sequence detector, sequence generated etc are implemented on Airtex-7 FPGA board)

UNIT - V 8 Hrs

Processor Design and System Development: Design of Processor Architectures: Functional Units for Addition, Subtraction and Multiplication (overview). Design: Hierarchical Decomposition STG-Based Controller Design, Efficient STG-Based Sequential Binary Multiplier. Interfacing Concepts: Embedded Computer Organization, Instruction and Data, Memory Interfacing. I/O Interfacing: I/O devices, I/O controllers, Parallel Buses, Serial Transmission.

#### **Course Outcomes:**

After going through this course the student will be able to:

CO1	: Define IEEE-1364 standard and identify different styles of modelling to build digital systems.
CO2	: Analyze digital systems and build small scale applications using Interfacing concepts.
	: Design and verify the behavior of digital circuits using digital flow.
CO4	: Demonstrate the skill on cost-effective system designs through proper selection of
	implementation.

#### Reference Books

- 1. Advanced Digital Design With the Verilog HDL, Michael D. Ciletti, 2nd Edition, 2015, PHI, ISBN: 978–0-07–338054–4.
- 2. Digital Design: An Embedded Systems Approach Using VERILOG, Peter J. 1st Edition, 2010, Ashenden, Elsevier, ISBN: 978-0-12-369527-7

MVE., M. Tech. 2022 SCHEME Page 9 of 99



- 3. Digital Systems Design Using Verilog, 1st Edition, 2015, Charles Roth, Lizy K. John, ByeongKil Lee, Cengage Learning, ISBN-10: 1285051076
- 4. Fundamentals of Digital Logic with Verilog Design, Stephen Brown and Zvonko Vranesic, 6th Edition, 2014, McGraw Hill publication, ISBN: 978-0-07-338054-4

#### Scheme of Continuous Internal Evaluation (CIE): 20 + 40 + 40 = 100

**QUIZZES:** Quizzes will be conducted in online/offline mode. Two quizzes will be conducted & Each Quiz will be evaluated for 10 Marks. The sum of two quizzes will be the Final Quiz marks.

**TESTS:** Students will be evaluated in test, descriptive questions with different complexity levels (Revised Bloom's Taxonomy Levels: Remembering, Understanding, Applying, Analyzing, Evaluating, and Creating). Two tests will be conducted. Each test will be evaluated for 50 Marks, adding upto 100 Marks. Final test marks will be reduced to 40 Marks.

**EXPERIENTIAL LEARNING:** Students will be evaluated for their creativity and practical implementation of the problem. Case study-based teaching learning and Program specific requirements (15), Video based seminar/presentation/demonstration (25) adding upto 40 marks.

**Scheme of Semester End Examination (SEE) for 100 marks:** The question paper will have FIVE questions with internal choice from each unit. Each question will carry 20 marks. Student will have to answer one full question from each unit.

## Rubric for CIE & SEE Theory courses

	RUBRIC for CIE			RUBRIC for SEE				
SLNo	Content	Marks	Q. No	Contents	Marks			
1	Quizzes - Q1 & Q2	20	Each u	nit consists of TWO questions of 20 Marks each. Answ	ver FIVE			
2	Tests - T1 & T2	40		full questions selecting ONE from each unit (1 to 5).				
3	Experiential Learning - EL1 & EL2	40	1 & 2	Unit-1: Question 1 or 2	20			
	Total Marks	100	3 & 4	Unit-2: Question 3 or 4	20			
			5 & 6	Unit-3: Question 5 or 6	20			
			7 & 8	Unit-4: Question 7 or 8	20			
			9 & 10	Unit-5: Question 9 or 10	20			
				Total Marks	100			

MVE., M. Tech. 2022 SCHEME Page 10 of 99



	•	SEMESTER: I			
Course Code	: 22MVE12TL	Digital IC Design	CIE Marks	: :	100
Credits L-T-P	: 3-0-1	Digital IC Design	SEE Marks	: :	100
Hours	: 42 L + 28P	Theory & Practice - (Professional Core - 2)	SEE Durations	: 3	3 Hrs
Facul	lty Coordinator:	Dr. Kariyappa B S	•		
		UNIT - I		9	9 Hrs

CMOS inverter: MOSFET- static & dynamic behavior, Static CMOS Inverter: static and dynamic Behavior, Components of Energy and Power CMOS Combinational Logic Circuit Design: Static CMOS Design: Complementary CMOS, Ratioed Logic, Pass Transistor Logic. Dynamic CMOS Design: Dynamic Logic Design Considerations. Speed and Power Dissipation of Dynamic logic, Signal integrity issues, Cascading Dynamic gates.

UNIT - II 9 Hrs

CMOS Sequential Logic Circuit Design: Static Latches and Registers. Dynamic Latches and Registers. Pulse Based Registers. Sense Amplifier based registers. Pipelining concepts. Memory & Array structures design: Memory core – ROM, SRAM, DRAM, Sense amplifiers, CAM

UNIT - III 8 Hrs

Arithmetic building blocks design: Data paths in digital processor architectures – Adder, binary adder, static adder, mirror adder, TG based adder, carry bypass adder, linear and square root carry select adder, carry lookahead adder, Multiplier- array, carry save multiplier, Barrel shifter and Logarithmic shifter.

UNIT - IV 8 Hrs

Interconnects: Interconnect Impact, Resistive, Capacitive and Inductive Parasitics, Crosstalk Control, Timing Issues: Timing classification of digital systems - Synchronous Design - Origins of Clock Skew/Jitter and Impact on Performance.

UNIT - V 8 Hrs

Clock Distribution and Self-Timed Circuit Design: Clock Distribution techniques, Latch based clocking. Self-Timed Circuit Design: Self-Timed Logic - An Asynchronous Technique, Completion-Signal Generation, Self-Timed Signaling.Synchronizers and Arbiters, Clock Synthesis and Synchronization Using a Phase-Locked Loop.

LABORATORY 28 Hrs

- MOS device Characterization
- CMOS Static Inverter Characteristics
- CMOS Inverter Dynamic Characteristics
- CMOS 2 Input NAND Gate, CMOS 2 Input NOR Gate, Compound/Complex Gates & Pre-Layout Simulation
- CMOS Inverter, NAND and NOR Layout & Post-Layout Simulation
- Realize 2-bit multiplier circuit using Half adder and AND gate.
- Realize 6T and 8T SRAM. Pre-Layout Simulation and Post layout simulation Realization of N Bit counter
- Analysis of Timing reports of a given design
- Case Study: ASIC Design flow

#### **Course Outcomes:**

After going through this course the student will be able to:

		Investigate device, circuit & system aspects of digital IC design
	CO2:	Analyze the functionality of digital integrated circuits & systems
	CO3:	Design digital integrated circuit & systems
	CO4 :	Evaluate the different performance parameters of a digital integrated circuits & systems
- 1		•

#### Reference Books

- 1. Jan M.Rabaey, Anantha Chadrakasan, Borivoje Nikolic, "Digital Integrated Circuits: A Design Perspective", (2/e), Pearson 2016, ISBN-13: 978-0130909961
- 2. Erik Brunvand, "Digital VLSI Chip Design with Cadence and Synopsys CAD Tools", 1st Edition, Pearson 2009, ISBN: 9780321547996
- 3. CMOS VLSI Design, Neil H.E. Weste, David Harris, Ayan Banerjee, 3rd Edition, 2006, Pearson Education, ISBN: 0321149017



4. Sung MO Kang, Yousuf Leblebici, "CMOS Digital Integrated Circuits"; Tata McGrawHill, (3/e), 2003, ISBN: 0-7923-7246-8

## Scheme of Continuous Internal Evaluation (CIE): 10 + 30 + 30 + 30 = 100

**QUIZZES:** Quizzes will be conducted in online/offline mode. Two quizzes will be conducted & Each Quiz will be evaluated for 10 Marks. The average of two quizzes will be the Final Quiz marks.

**TESTS:** Students will be evaluated in test, descriptive questions with different complexity levels (Revised Bloom's Taxonomy Levels: Remembering, Understanding, Applying, Analyzing, Evaluating, and Creating). Two tests will be conducted. Each test will be evaluated for 50 Marks, adding upto 100 Marks. Final test marks will be reduced to 30 Marks.

**EXPERIENTIAL LEARNING:** Students will be evaluated for their creativity and practical implementation of the problem. Case study-based teaching learning and Program specific requirements (10), Video based seminar /presentation /demonstration (20) adding upto 30 marks.

**Laboratory:** Conduction of laboratory exercises, Lab report & observation & analysis (30 Marks), Lab Test (10 Marks) & Innovative Experiment/Concept Design & Implementation (10 Marks) adding up to 50 Marks. The final marks will be reduced to 30 Marks.

**Scheme of Semester End Examination (SEE) for 100 marks:** Each unit consists of TWO Questions of 16 Marks each. Answer FIVE full questions selecting one from each unit (from 1 to 5). Question No. 11 is compulsory (Laboratory component) for 20 Marks.

Rubric for CIE & SEE for Integrated Theory courses with Laboratory

	RUBRIC of CIE			RUBRIC of SEE					
SLNo	Content	Marks	Q. No	Contents	Marks				
1	Quizzes - Q1 & Q2	10	Each u	Each unit consists of TWO questions of 16 Marks each. Answer FIVE					
2	Tests - T1 & T2	30	full questions selecting ONE from each unit (1 to 5).  Question No. 11 is compulsory (Laboratory component) for 20 Marks.						
3	Experiential Learning - EL1 & EL2	30	1 & 2	Unit-1: Question 1 or 2	16				
4	Laboratory	30	3 & 4	Unit-2: Question 3 or 4	16				
	Total Marks	100	5 & 6	Unit-3: Question 5 or 6	16				
			7 & 8	Unit-4: Question 7 or 8	16				
	NO SEE for I should be		9 & 10	Unit-5: Question 9 or 10	16				
NO SEE for Laboratory			11	Laboratory Component (Compulsory)	20				
				Total Marks	100				



		SEMESTER: I			
Course Code : 2	22MVE13T	Advanced Embedded System Design	CIE Marks	: 1	00
Credits L-T-P : 3	3- 1 - 0	Advanced Embedded System Design	SEE Marks	: 1	00
Hours : 4	12L + 28T	(Professional Core - 3)	SEE Durations	: 3	Hrs
Faculty	Coordinator:	Dr. Govinda Raju M			
		UNIT - I		9	Hrs

Introduction to Embedded System Design

Introduction, Characteristics of Embedding Computing Applications, Concept of Real time Systems, Challenges in Embedded System Design, Design Process: Requirements, Specifications, Hardware Software Partitioning, Embedded System Architecture

Instruction Set Architectures with examples, Memory system Architecture: caches, Virtual Memory, Memory Management, I/O sub system: Busy wait I/O, DMA, Interrupt Driven I/O, Co-Processor & Hardware Accelerators, Processor performance Enhancement: Pipelining, Superscalar Execution, Multi Core CPUs, CPU Power Consumption, Benchmarking Standards: MIPS, MFLOPS, Coremark

UNIT - II 9 Hrs

Designing Embedded System Hardware -I

CPU Bus: Bus Protocols, Bus Organization, Introduction to SATA,PCI,PCI-e, Memory Devices and their Characteristics: RAM, EEPROM, Flash Memory, DRAM,DDR,; I/O Devices: Timers and Counters, Watchdog Timers, Interrupt, Controllers, DMA Controllers, A/D and D/A Converters, LEDs,OLEDs

UNIT - III 8 Hrs

Designing Embedded System Hardware –II Programmed IO, Memory Mapped IO, Interfacing Protocols: SPI, I2C, CAN, Reset Circuits, Designing with Processors: System Architecture, FPGA based Design, Processor Selection Criteria

UNIT - IV 8 Hrs

Designing Embedded System Software –I Application Software, System Software, Use of High-Level Languages, Integrated Development Environment tools: Editor, Compiler, Linker, Automatic Code Generators, Debugger, Board Support Library, Chip Support Library, Analysis and Optimization: Execution Time, Energy & Power, Program Size; Program Validation & Verification, Embedded System Coding Standards: MISRA C 2012/CERT

UNIT - V 8 Hrs

Designing Embedded System Software –II OS based Design, Real Time Kernel, Process& Thread, Inter Process Communications, Synchronization, Case Study: RTX-ARM/FreeRTOS, Evaluating and Optimizing Operating System Performance: Response time Calculation, Interrupt Latency, Time Loading, Memory, Loading, Case Study: Embedded Control Applications-Software Coding of a PID Controller, PID Tuning, IoT based Resource Monitoring

#### **Course Outcomes:**

After going through this course the student will be able to:

	CO1	: Interpret hardware & software of an embedded systems for real time applications with suitable
		processor architecture, memory and communication interface.
	CO2	: Design embedded software & hardware to meet given constraints pertaining to both
		operational and non operational attributes.
Ī	CO3	: Demonstrate the concurrent execution of different operations with support of real time
		operating systems.
Ī	CO4	: Engage in usage tools to formulate, design and analyze different Applications realized with
		embedded processors.
- 1		

#### **Reference Books**

- 1. Embedded Systems A contemporary Design Tool, James K Peckol, 2nd edition, John Weily, 2008, ISBN: 0-444-51616-6
- 2. Introduction to Embedded Systems, Shibu K V, 1st edition, Tata McGraw Hill Education Private Limited, 2009, ISBN: 10: 0070678790
- 3. Embedded Software Primer, David E.Simon, Addison Wesley, 2nd edition, John Weily, 2002, ISBN-13: 978-0201615692
- 4. The Intel Micro-processors, Architecture, Programming and Interfacing, Barry B.Brey, 6th Edition, Pearson Education, 2008, ISBN-10: 8131726223

MVE., M. Tech. 2022 SCHEME Page 13 of 99

#### Scheme of Continuous Internal Evaluation (CIE): 20 + 40 + 40 = 100

**QUIZZES:** Quizzes will be conducted in online/offline mode. Two quizzes will be conducted & Each Quiz will be evaluated for 10 Marks. The sum of two quizzes will be the Final Quiz marks.

**TESTS:** Students will be evaluated in test, descriptive questions with different complexity levels (Revised Bloom's Taxonomy Levels: Remembering, Understanding, Applying, Analyzing, Evaluating, and Creating). Two tests will be conducted. Each test will be evaluated for 50 Marks, adding upto 100 Marks. Final test marks will be reduced to 40 Marks.

**EXPERIENTIAL LEARNING:** Students will be evaluated for their creativity and practical implementation of the problem. Case study-based teaching learning and Program specific requirements (15), Video based seminar/presentation/demonstration (25) adding upto 40 marks.

Rubric	for (	CIE 8	Sz.	SEE	Theory	courses
--------	-------	-------	-----	-----	--------	---------

RUBRIC for CIE			RUBRIC for SEE				
LNo	Content	Marks	Q. No	Contents		Morks	
1	Quizzes - Q1 & Q2	20	Each u	nit consists of TWO questions of 20 Mar	ks each. Answ	er FIVE	
2	Tests - T1 & T2	40		full questions selecting ONE from each	unit (1 to 5).		
3	Experiential Learning - EL1 & EL2	40	1 & 2	Unit-1: Question 1 or 2		20	
	Total Marks	100	3 & 4	Unit-2: Question 3 or 4		20	
			5 & 6	Unit-3: Question 5 or 6		20	
			7 & 8	Unit-4: Question 7 or 8		20	
			9 & 10	Unit-5: Question 9 or 10		20	
					Total Marks	100	



		SEMESTER: I		•			
Course Code	: 22MVE14L	ADM CDIIs Droggomming I sh	CIE Marks	: 50			
Credits L-T-P	: 1 - 0 - 1	ARM CPUs Programming Lab	SEE Marks	: 50			
Hours	: 14L + 28P	(Coding / Skill Laboratory)	SEE Durations	: 3 Hrs			
Facul	Faculty Coordinator: Dr. Govinda Raju M						
		Content		28 Hrs			

#### Experiments on bare metal programming:

- 1. Write application program to interface LEDs and push buttons to GPIOs of LPC 1857 cortex M3 evaluation board and demonstrate polling-based IO operation.
- 2. Write Systick\_handler to accurately control the delay between toggling of LEDs to support interrupt driven IO.
- 3. Write driver for ADC0 in LPC 1857 MCU. Display digital value on GLCD and demonstrate analog sensor interface. 4. Write I2C driver for LPC1857. Develop APIs to support I2C. 5. Write driver to support LM75a digital temperature sensor through I2C. Test the functionality by displaying temperature values on GLCD.
- 6. Write application program to realize FIR filter on STM32F4 cortex M4 development board. Test the filtering operation on signal generated from function generator and interfaced to STM32F4 development board through WolfsonPI codec.

#### **Experiments using RTOS**

1. Create a multitasking application program to demonstrate creation of tasks. Task1 is expected to control the blinking two LEDs and Task2 is to change font and colour of the textual display on GLCD concurrently. 2. Create multitasking program to demonstrate task synchronization. Task1 is expected to display LED blinking pattern and Task2 display textual message on GLCD. 3. Create a multitasking program to demonstrate event flags to synchronize task execution. Create four tasks to simulate the operation of stepper motor driver. 4. Create multitasking program to demonstrate IPC using mailbox. Create a task to read a digital value from ADC and send to another task executing concurrently through mailbox. Synchronize the execution of tasks. 5. Create a 'Blinky' project using RL-ARM real time Kernel to simulate the operations of step-motor driver. Use four LEDs blinking to simulate the activation of the four output driver stages. Create other two tasks executing concurrently and competing for GLCD. The first task displays status of LEDs blinking on GLCD and second task displays a string with changing colour of font and background.

#### **Course Outcomes:**

After going through this course the student will be able to:

Thich going throu	agn this course the student win be able to.
CO1:	Interpret the information provided in data sheets and schematic diagram to write driver code
	for different interfaces for micorocontorllers.
CO2 :	Design embedded software to meet given constraints pertaining to both operational and non
	operational attributes.
CO3:	Demonstrate the use of real time operating system to support multitasking for concurrent
	execution of different operations.
CO4 :	Engage in usage of tools to code application programs by using constructs provided by
	compiler and middleware software packages.

#### Reference Books

- 1. Embedded Systems A contemporary Design Tool, James K Peckol, 2nd edition, John Weily, 2008, ISBN: 0-444-51616-6
- 2. Introduction to Embedded Systems, Shibu K V, 1st edition, Tata McGraw Hill Education Private Limited, 2009, ISBN: 10:0070678790
- 3. Embedded Software Primer, David E.Simon, Addison Wesley, 2nd edition, John Weily, 2002, ISBN-13: 978-0201615692
- 4. The Intel Micro-processors, Architecture, Programming and Interfacing, Barry B.Brey, 6th Edition, Pearson Education, 2008, ISBN-10: 8131726223

MVE., M. Tech. 2022 SCHEME Page 15 of 99



Scheme of Continuous Internal Evaluation (CIE- Laboratory): Only LAB Course 30 + 10 + 10 = 50. The Laboratory session is held every week as per the timetable and the performance of the student is evaluated in every session. The average of marks over number of experiments conducted over the weeks is considered for 30 Marks i.e (Lab Report, Observation & Analysis). The students are encouraged to implement additional innovative experiments in the lab (10 marks). At the end of the semester a test is conducted for 10 Marks (Lab Test). This adds to 50 Marks.

**Scheme of Semester End Examination (SEE- Laboratory) : Only LAB Course** 40 + 10 =50. Students will be evaluated for Write-up, Experimental Setup, Experiment Conduction with Results, Analysis & Discussions for 40 Marks and Viva will be conducted for 10 Marks adding to 50 Marks.

	Only LAB	Courses	s with 50 Marks	
	RUBRIC FOR CIE		RUBRIC FOR SEE	
S1.No	Content	Marks	Content	Marks
1	Write Up, Setup, Conduction Results, Analysis & Discussions	30	1. Write Up, Setup, Conduction	40
2	Innovative Experiment/Concept Design & Implementation	10	2. Results, Analysis & Discussions	40
3	Laboratory Internal	10	Viva Voce	10
	Total Marks	50	Total Marks	50



MVE., M. Tech. 2022 SCHEME Page 16 of 99



	•		SEMESTER: I	•	_	
Course Code : 22MVE1A1T		VE1A1T	Low Power VI SI Design	CIE Marks	:	100
Credits L-T-P	: 3- 0	- 0	Low Power VLSI Design	SEE Marks	:	100
Hours	: 42L		Elective A (Professional Elective)	SEE Durations	:	3 Hrs
Facu	lty Coc	rdinator:	Dr. Srividya P	•		
-						9 Hrs

**Introduction to Low power**: Need for low power VLSI chips, Sources of power dissipation on Digital Integrated circuits. Emerging Low power approaches, Physics of power dissipation in CMOS devices. Device & Technology Impact on Low Power:

Dynamic dissipation in CMOS, Transistor sizing & gate oxide thickness, Impact of technology Scaling, Technology & Device innovation.

UNIT - II 9 Hrs

#### Power estimation methods

**Simulation Power analysis:** SPICE circuit simulators, gate level logic simulation, capacitive power estimation, static state power, gate level capacitance estimation, architecture level analysis, data correlation analysis in DSP systems, Monte Carlo simulation.

**Probabilistic power analysis**: Random logic signals, probability & frequency, probabilistic power analysis techniques, signal entropy.

UNIT - III 8 Hrs

#### Low Power Design at Circuit level and Logic Level:

Low Power Design at Circuit level: Transistor and gate sizing, equivalent pin ordering, network restructuring and reorganization, Flip Flops & Latches design, high capacitance nodes, low power digital cells library. Low Power Design at Logic level: Gate reorganization, signal gating, logic encoding, state machine encoding, pre-computation logic.

UNIT - IV 8 Hrs

## Low power Design at Architecture/System Level and Clock distribution:

Low power Architecture & Systems: Architectural level estimation & synthesis, Power & performance management, switching activity reduction, parallel architecture with voltage reduction, flow graph transformation, low power arithmetic components, low power memory design. Low power Clock Distribution: Power dissipation in clock distribution, single driver Vs distributed buffers, Zero skew Vs tolerable skew, chip & package co design of clock network

UNIT - V 8 Hrs

**Algorithm Level low power Methods:** Introduction, design flow, Algorithmic level analysis & optimization. Low power memory design: Introduction, sources and reductions of power dissipation in memory subsystem, sources of power dissipation in DRAM and SRAM

#### **Course Outcomes:**

After going through this course the student will be able to:

CO1	: Acquire the knowledge of the device physics, principles of analysis tools, circuits levels, logic
	levels and clock distribution techniques for low power designs.
CO2	: Identify, formulate, and solve engineering system design problems using low power VLSI
	design approaches and engineering tools.
CO3	: Use the techniques and skills in system designing through modern engineering tools such as
	Logic works SPICE and description languages such as Verilog.
CO4	: Design a digital system to meet the desired performance with realistic constraints.

#### Reference Books

- 1. Low Power Design Methodologies, Jan M. Rabaey and MassoudPedram, Kluwer Academic Publishers, 5th reprint, ISBN 978-1-46 13-5975-3, 2002.
- 2. Practical Low Power Digital VLSI Design, Gary K. Yeap, Kluwer Academic Publishers, ISBN 978-1-4613-7778-8, 2002.
- 3. Low-Power CMOS VLSI Circuit DesignKaushik Roy and Sharat Prasad, John Wiley, 2000. ISBN 139788126520237
- 4. Low-Power VLSI Circuits and Systems, Ajit Pal, Springer publications, ISBN: ISBN 978-81-322-1936-1, 2015

MVE., M. Tech. 2022 SCHEME Page 17 of 99



Scheme of Continuous Internal Evaluation (CIE): 20 + 40 + 40 = 100

**QUIZZES:** Quizzes will be conducted in online/offline mode. Two quizzes will be conducted & Each Quiz will be evaluated for 10 Marks. The sum of two quizzes will be the Final Quiz marks.

**TESTS:** Students will be evaluated in test, descriptive questions with different complexity levels (Revised Bloom's Taxonomy Levels: Remembering, Understanding, Applying, Analyzing, Evaluating, and Creating). Two tests will be conducted. Each test will be evaluated for 50 Marks, adding upto 100 Marks. Final test marks will be reduced to 40 Marks.

**EXPERIENTIAL LEARNING:** Students will be evaluated for their creativity and practical implementation of the problem. Case study-based teaching learning and Program specific requirements (15), Video based seminar/presentation/demonstration (25) adding upto 40 marks.

**Scheme of Semester End Examination (SEE) for 100 marks:** The question paper will have FIVE questions with internal choice from each unit. Each question will carry 20 marks. Student will have to answer one full question from each unit.

RUBRIC for CIE				RUBRIC for SEE				
SLNo	Content		Marks	Q. No	Contents	Marks		
1	Quizzes - Q1 & Q2		20	Each u	Each unit consists of TWO questions of 20 Marks each. Answer FIVE			
2	Tests - T1 & T2	/ 5	40	1111	full questions selecting ONE from each	unit (1 to 5).		
3	Experiential Learning -	EL1 & EL2	40	1 & 2	Unit-1: Question 1 or 2	20		
		Total Marks	100	3 & 4	Unit-2: Question 3 or 4	20		
				5 & 6	Unit-3: Question 5 or 6	20		
				7 & 8	Unit-4: Question 7 or 8	20		
				9 & 10	Unit-5: Question 9 or 10	20		
						Total Marks 100		

MVE., M. Tech. 2022 SCHEME Page 18 of 99



	•	SEMESTER: I		•
Course Code	: 22MVE1A2T	ASIC Design	CIE Marks :	100
Credits L-T-P	: 3- 0 - 0	ASIC Design	SEE Marks :	100
Hours	: 42L	Elective A (Professional Elective)	SEE Durations :	3 Hrs
Facul	ty Coordinator:	Prof. Sujatha Hiremath	·	-
		UNIT - I		9 Hrs

Introduction to ASICs: ASIC Design Flow, Introduction to ASICs, Types of ASICs: Full Custom ASIC, Semi-custom based ASIC, Standard Cell based ASIC, Gate array based ASIC, Channeled gate array, Channelless gate array, Structured gate array, Programmable logic devices, Combinational Logic Cell – Sequential logic cell

UNIT - II 9 Hrs

Datapath logic cells: Data Path Elements, Adders, Multipliers, Arithmetic operators. I/O Cell, Cell Compilers. ASIC Library Design: Transistors as Resistors, Transistor parasitic Capacitance. Logical effort: Predicting delay, logical area, logical efficiency, logical paths, multistage cells, optimum delay, and optimum no. of stages. Library cell design.

UNIT - III 8 Hrs

#### ASIC Construction:

Physical Design, CAD Tools, System Partitioning, Estimating ASIC size, partitioning methods. Floor-planning tools, Measurement of Delay in Floor-planning, Floor-planning Tools, Channel Definition, I/O and power planning, and clock planning. Placement Terms and Definitions, Measurement of Placement Goals and Objectives, Placement algorithms, iterative placement improvement, Time driven placement methods.

UNIT - IV 8 Hrs

Clock Tree Synthesis and Routing: Goals of CTS, Brief introduction to CTS optimization process, Global Routing, Measurement of Interconnect Delay, Global Routing between blocks, Global Routing inside Flexible Blocks, Back annotation. Detailed Routing: Measurement of Channel Density, Algorithms, Left-Edge Algorithm, Area-Routing Algorithms, Special Routing, Circuit Extraction and DRC.

UNIT - V 8 Hrs

Programmable ASICs: Programmable Asics, Programmable ASIC Logic Cells & Programmable ASIC I/O Cells Anti fuse - static RAM - EPROM and EEPROM technology - PREP benchmarks - Actel ACT 1 Module - Xilinx LCA - Altera FLEX - Altera MAX Logic expanders, Power Dissipation in Complex PLDs.

#### **Course Outcomes:**

After going through this course the student will be able to:

		Acquire the knowledge of logic design, physical design design including technology choice,
		constraints, tool-flow etc.
	CO2:	Apply the optimization techniques in terms of speed and area.
	CO3:	Develop the algorithms required physical design of ASIC flow and implementing the design
		using FPGA
Ì	CO4 :	Create a constrain file required for the back end process of ASIC design.

## **Reference Books**

- 1.J.S.Smith, "Application Specific Integrated Circuits", Pearson, 2003
- 2. Douglas J. Smith, HDL Chip Design, Madison, AL, USA: Doone Publications, 1996
- 3. Wayne Wolf, FPGA-Based System Design, Prentice Hall PTR, 2004
- 4. Andrew B. Kahng , Jens Lienig Igor L. Markov, Jin Hu, VLSI Physical Design: From Graph Partitioning to Timing Closure, Springer Dordrecht Heidelberg London New York, 2011

MVE., M. Tech. 2022 SCHEME Page 19 of 99

Scheme of Continuous Internal Evaluation (CIE): 20 + 40 + 40 = 100

**QUIZZES:** Quizzes will be conducted in online/offline mode. Two quizzes will be conducted & Each Quiz will be evaluated for 10 Marks. The sum of two quizzes will be the Final Quiz marks.

**TESTS:** Students will be evaluated in test, descriptive questions with different complexity levels (Revised Bloom's Taxonomy Levels: Remembering, Understanding, Applying, Analyzing, Evaluating, and Creating). Two tests will be conducted. Each test will be evaluated for 50 Marks, adding upto 100 Marks. Final test marks will be reduced to 40 Marks.

**EXPERIENTIAL LEARNING:** Students will be evaluated for their creativity and practical implementation of the problem. Case study-based teaching learning and Program specific requirements (15), Video based seminar/presentation/demonstration (25) adding upto 40 marks.

**Scheme of Semester End Examination (SEE) for 100 marks:** The question paper will have FIVE questions with internal choice from each unit. Each question will carry 20 marks. Student will have to answer one full question from each unit.

RUBRIC for CIE				RUBRIC for SEE			
SLNo	Content	Marks	Q. No	Contents	Marks		
1	Quizzes - Q1 & Q2	20	Each u	nit consists of TWO questions of 20 Marks each. Answ	ver FIVE		
2	Tests - T1 & T2	40	1111	full questions selecting ONE from each unit (1 to 5).			
3	Experiential Learning - EL1 & EL2	40	1 & 2	Unit-1: Question 1 or 2	20		
	Total Marks	100	3 & 4	Unit-2: Question 3 or 4	20		
			5 & 6	Unit-3: Question 5 or 6	20		
			7 & 8	Unit-4: Question 7 or 8	20		
			9 & 10	Unit-5: Question 9 or 10	20		
				Total Marks	100		

MVE., M. Tech. 2022 SCHEME Page 20 of 99



	•	SEMESTER: I	•		
Course Code	22MVE1A3T	VI SI Digital Signal Processing	CIE Marks	:	100
Credits L-T-P	: 3- 0 - 0	VLSI Digital Signal Processing	SEE Marks	:	100
Hours	: 42L	Elective A (Professional Elective)	SEE Durations	•••	3 Hrs
Facul	ty Coordinator:	Dr. Abhay Deshpande			

UNIT - I 9 Hrs

Introduction to Digital Signal Processing Systems Introduction, Typical DSP algorithms, DSP Application demands, Scaled CMOS Technologies, Representations of DSP algorithms.

UNIT - II 9 Hrs

Pipelining and Parallel Processing Introduction, Pipelining of FIR Digital Filters, Parallel Processing, Pipelining and Parallel processing for low power using Candence tool.

UNIT - III 8 Hrs

Algorithmic strength reduction in filters and transforms Introduction, Parallel FIR filters, Discrete Cosine Transform and Inverse DCT, Parallel Architectures for Rank-Order Filters.

UNIT - IV 8 Hrs

Pipelined and parallel Recursive and Adaptive Filters Introduction, Combined pipelining and parallel processing for IIR filters, Low power IIR digital filter design using pipelining and parallel processing on Cadence, pipelined Adaptive Digital filter design.

UNIT - V 8 Hrs

Programmable Digital Signal Processor Introduction, Evaluation and important features of programmable VLSI-DSP processor, application of VLSI-DSP processor in the field of Wireless Communication, Multimedia Signal Processing etc.

#### **Course Outcomes:**

After going through this course the student will be able to:

	0 0	O .
	CO1	: Analyze DSP architectures and CMOS technologies.
	CO2	: Apply pipelining, parallel processing and retiming in DSP.
Γ	CO3	: Design pipelined and parallel recursive adaptive filters.
	CO4	: Develop applications using general purpose digital signal processors.

#### **Reference Books**

- 1. Keshab K. Parthi , "VLSI Digital Signal Processing Systems :Design and implementation" Wiley 1999, 3rd Edition, ISBN: 81-265-1098-6
- 2. Rulph chasseing, "Digital Signal Processing and Applications" with C6713 and C6416 DSK, Wiley 2005, 2nd edition, ISBN: 978-0470138663
- 3. Nasser Kehtarnavaz, "Digital Signal Processing System Design: Lab view based hybrid programming", Academic press 2008, 2nd edition, ISBN: 978-0123744906.
- 4. Naim Dahnoun "Digital Signal Processing Implementation" Prentice Hall, 2000, ISBN: 978-0201619164

#### Scheme of Continuous Internal Evaluation (CIE): 20 + 40 + 40 = 100

**QUIZZES:** Quizzes will be conducted in online/offline mode. Two quizzes will be conducted & Each Quiz will be evaluated for 10 Marks. The sum of two quizzes will be the Final Quiz marks.

**TESTS:** Students will be evaluated in test, descriptive questions with different complexity levels (Revised Bloom's Taxonomy Levels: Remembering, Understanding, Applying, Analyzing, Evaluating, and Creating). Two tests will be conducted. Each test will be evaluated for 50 Marks, adding upto 100 Marks. Final test marks will be reduced to 40 Marks.

**EXPERIENTIAL LEARNING:** Students will be evaluated for their creativity and practical implementation of the problem. Case study-based teaching learning and Program specific requirements (15), Video based seminar/presentation/demonstration (25) adding upto 40 marks.

	RUBRIC for CIE			RUBRIC for SEE			
SLNo	Content	Marks	Q. No	Contents	Marks		
1	Quizzes - Q1 & Q2	20	Each u	Each unit consists of TWO questions of 20 Marks each. Answer FIVE			
2	Tests - T1 & T2	40		full questions selecting ONE from each unit (1 to 5).			
3	Experiential Learning - EL1 & EL2	40	1 & 2	Unit-1: Question 1 or 2	20		
	Total Marks	100	3 & 4	Unit-2: Question 3 or 4	20		
			5 & 6	Unit-3: Question 5 or 6	20		
			7 & 8	Unit-4: Question 7 or 8	20		
			9 & 10	Unit-5: Question 9 or 10	20		





		SEMESTER: I			
Course Code : 22M	MVE1A4T	Real Time Embedded Systems	CIE Marks	: 1	.00
Credits L-T-P : 3-0	0 - 0	Real Time Embedded Systems	SEE Marks	: 1	.00
Hours : 42L	,	Elective A (Professional Elective)	SEE Durations	: 3	3 Hrs
Faculty Co	ordinator: I	Dr. Govinda Raju M			
	-	UNIT - I		9	Hrs

Introduction: Overview, Architecture of Real Time Systems: Hardware and Software, Real Time Services. System Resources: Resource Analysis, Real Time Service Utility, Cyclic Executives, Timing Constraints and Modelling of Timing Constraints, Applications of Real Time System.

UNIT - II 9 Hrs

Processing: Scheduling Classes, Scheduler Concepts, Pre-emptive Fixed Priority Policy, Feasibility, Rate Monotonic LUB, Necessary & Sufficient Feasibility, Dead Line Monotonic, Dynamic Priority Policies. I/O Resources: WCET, Intermediate I/O, Execution Efficiency.

UNIT - III 8 Hrs

RTOS Services: Task Creation, Inter Task Communication: Pipes, Message Queues, Mail Box, Memory Mapped Objects; Critical Section, Shared Data Problem, Synchronization: Semaphores, Mutex; Remote Procedure and Sockets.

Real Time Memory Management: Process Stack Management, Dynamic Allocation

UNIT - IV 8 Hrs

Handling Resource Sharing and Dependencies Among Real-Time Tasks Resource Sharing among Real-Time Tasks, Priority Inversion, Priority Ceiling Protocol (PCP), Priority Inheritance Protocol (PIP), Highest Locker Protocol (HLP), Types of Priority Inversion Under PCP, Racing, Deadlock, Live lock, Starvation.

UNIT - V 8 Hrs

Examples of Real Time OS: VxWorks: Task Management, Scheduling, Primitive Kernel Services, Application Program development using APIs, Introduction to AI for scheduling

#### **Course Outcomes:**

After going through this course the student will be able to:

CO1	Aquire the concepts of real-time system and real-time operating system.
CO2	: Analyse the given requirements, design hardware & software for real time systems.
CO3	: Apply tools for real time firm ware development & performance analysis.
CO4	Design real time applications using RTOS to meet timing Constraints.

#### **Reference Books**

- 1. Real-Time Embedded Systems and Components, Sam Siewert, 2007, Cengage Learning India Edition, ISBN: 9788131502532 2
- 2. Real-Time Systems: Theory and Practice, Rajib Mall, 2007, Pearson, ISBN 978-81-317-0069-3
- 3. Real-Time Concepts for Embedded Systems, Qing Li and Carolyn Yao, 2003 CMP Books, ISBN:1578201241
- 4. Technical Reference Manuals: VxWorks, Posix.

## Scheme of Continuous Internal Evaluation (CIE): 20 + 40 + 40 = 100

**QUIZZES:** Quizzes will be conducted in online/offline mode. Two quizzes will be conducted & Each Quiz will be evaluated for 10 Marks. The sum of two quizzes will be the Final Quiz marks.

**TESTS:** Students will be evaluated in test, descriptive questions with different complexity levels (Revised Bloom's Taxonomy Levels: Remembering, Understanding, Applying, Analyzing, Evaluating, and Creating). Two tests will be conducted. Each test will be evaluated for 50 Marks, adding upto 100 Marks. Final test marks will be reduced to 40 Marks.

**EXPERIENTIAL LEARNING:** Students will be evaluated for their creativity and practical implementation of the problem. Case study-based teaching learning and Program specific requirements (15), Video based seminar/presentation/demonstration (25) adding upto 40 marks.

RUBRIC for CIE				RUBRIC for SEE	
SLNo	Content	Marks	Q. No	Contents	Marks
1	Quizzes - Q1 & Q2	20	Each u	Each unit consists of TWO questions of 20 Marks each. Answer FIVE	
2	Tests - T1 & T2	40		full questions selecting ONE from each unit (1 to 5).	
3	Experiential Learning - EL1 & EL2	40	1 & 2	Unit-1: Question 1 or 2	20
	Total Marks	100	3 & 4	Unit-2: Question 3 or 4	20
			5 & 6	Unit-3: Question 5 or 6	20
			7 & 8	Unit-4: Question 7 or 8	20
			9 & 10	Unit-5: Question 9 or 10	20
				Total Marks	100





• •	SEMESTER: I	
Course Code : 22MVE	C1A5T Semiconductor Povice Wedelling	CIE Marks : 100
Credits L-T-P : 3-0-0	Semiconductor Device Modelling	SEE Marks : 100
Hours : 42L	Elective A (Professional Elective)	SEE Durations : 3 Hrs
Faculty Coord	inator: Dr. Ramavenkateswaran N	
	UNIT - I	9 Hrs

#### **Charge Carriers and Transport Modelling**

Crystal Structure, Semiconductor Models, Carrier Properties, State and Carrier Distributions, Equilibrium Carrier Concentrations, Drift, Diffusion, Recombination-Generation, Equations of State, Modelling & Simulation examples.

UNIT - II 9 Hrs

**PN Junction Diodes**:pn Junction Electrostatics, Preliminaries, Quantitative Electrostatic Relationships, I-V Characteristics, The Ideal Diode Equation, Deviations from the Ideal, Small-Signal Admittance, Reverse-Bias Junction Capacitance, Forward-Bias Diffusion Admittance, MS Contacts and Schottky Diodes, Solar cells and LEDs.

UNIT - III 8 Hrs

**BJT:** Electrostatics, Performance Parameters, Ideal Transistor Analysis, General Solution, Simplified Relationships, Ebers-Moll Equations and Model, Deviations from the Ideal, Modern BJT Structures.

UNIT - IV 8 Hrs

**MOS:** Electrostatics, Capacitance-Voltage Characteristics, Quantitative ID/VD Relationships, Square-Law Theory, Bulk-Charge Theory, a.c. Response, Small-Signal Equivalent Circuits, Cutoff Frequency, Small-Signal Characteristics

UNIT - V 8 Hrs

**Emerging electron devices (Qualitative approach):** Introduction, HEMT, HBT, Fin-FET. Nanowire-FET, quantum and molecular devices, energy storage and harvesting Electronics devices

#### **Course Outcomes:**

After going through this course the student will be able to:

CO1	: Apply semiconductor models to analyse carrier densities and carrier transport.
	: Analyse basic governing equations to analyse semiconductor devices.
	Design the p-n junction, Schottky barrier diodes and emerging semiconductor devices.
CO4	: Model & Simulate microelectronic devices using software tools.

#### **Reference Books**

- 1. Robert F. Pierret, "Semiconductor Device Fundamentals", Pearson, 2006, ISBN 9780201543933.
- 2. Y.P. Tsividis, Colin McAndrew, "Operation and modelling of the MOS Transitor", 3rd Edition, 2014, Oxford Univ Press, ISBN:978-0195170153.
- 3. Yuan Taur, Tak H. Ning, "Fundamentals of Modern VLSI Devices", 2ndedition, 2013Cambridge University Press, ISBN: 978-1107635715.
- 4. Semiconductor Simulation Tools, "https://nanohub.org/groups/semiconductors"

#### Scheme of Continuous Internal Evaluation (CIE): 20 + 40 + 40 = 100

**QUIZZES:** Quizzes will be conducted in online/offline mode. Two quizzes will be conducted & Each Quiz will be evaluated for 10 Marks. The sum of two quizzes will be the Final Quiz marks.

**TESTS:** Students will be evaluated in test, descriptive questions with different complexity levels (Revised Bloom's Taxonomy Levels: Remembering, Understanding, Applying, Analyzing, Evaluating, and Creating). Two tests will be conducted. Each test will be evaluated for 50 Marks, adding upto 100 Marks. Final test marks will be reduced to 40 Marks.

**EXPERIENTIAL LEARNING:** Students will be evaluated for their creativity and practical implementation of the problem. Case study-based teaching learning and Program specific requirements (15), Video based seminar/presentation/demonstration (25) adding upto 40 marks.

Technological University, Belagavi Rubric for CIE & SEE Theory co

RUBRIC for CIE				RUBRIC for SEE		
SLNo	Content	Marks	Q. No	Contents	Marks	
1	Quizzes - Q1 & Q2	20	Each u	h unit consists of TWO questions of 20 Marks each. Answer FIVE		
2	Tests - T1 & T2	40	1	full questions selecting ONE from each unit (1 to 5	i)_	
3	Experiential Learning - EL1 & EL2	40	1 & 2	Unit-1: Question 1 or 2	20	
	Total Marks	100	3 & 4	Unit-2: Question 3 or 4	20	
			5 & 6	Unit-3: Question 5 or 6	20	
			7 & 8	Unit-4: Question 7 or 8	20	
			9 & 10	Unit-5: Question 9 or 10	20	





		SEMESTER: I		•
Course Code	: 22MVE1B1T	Static Timing Analysis	CIE Marks	: 100
Credits L-T-P	: 3-0-0	Static Timing Analysis	SEE Marks	: 100
Hours	: 42L	Elective B (Professional Elective)	SEE Durations	: 3 Hrs
Facul	ty Coordinator:	Dr. Shylashree N		-
		UNIT - I		9 Hrs

Introduction:Basicsoftimingconcepts-Propagationdelay,slew,timingarcs,minandmaxtimingpaths,clockdomains. Delay Concepts for Digital Designing: Types of Delays in Digital Circuits, Different Cause for

DelayTimingparametersofdigitalcircuits:TimingParametersforCombinationalLogicGates,TimingParametersforSequentialCircuits,ConceptofDelayPathinaDesign,ClockConcepts

The STAE nvironment-timing path groups, modeling of external attributes, virtual clocks, refining the timing analysis, point-to-point specification

UNIT - II 9 Hrs

Resources for Static Timing Analysis Flow:Libraries, Netlist, Parasitics for Delay Calculation:Device Parasitics, Interconnects, Parasitic Extraction Formats, linear v/s. non-linear delay model.

ClockNetworkOptimization:Metrics, clockskew-scheduling,handlingvariability.

ParallelTimingOptimization:Circuitpartitioningforindependent timingregions.

Post-SiliconTimingValidation:Introduction,sourcesofpost-silicontimingfailure, post-silicontuning

UNIT - III 8 Hrs

Concepts of Noise and Crosstalk for static timing Analysis: Coupling Capacitance Concept, Type of Crosstalk Noise or Glitch, Types of Crosstalk Delta Delay, Noise Libraries, Crosstalk Effect on TimingAnalysis,StrategyofCrosstalkonNanometreDesign:CauseforCrosstalkonIntegratedCircuits,

CrosstalkPreventionMethods

UNIT - IV 8 Hrs

Constraints for STA:Clock Constraints, Other Timing Constraints, 5.2.2 External Delays of DUA, Timing Exceptions:Multicycle Path, False Path, Clock Grouping, Case Analysis, Disable Timing, Path with Derate

UNIT - V 8 Hrs

Timing Violations and Verification:Slack, Critical Path of Timing Report, Setup Violation, Hold Violation, Multicycle Path, Half Cycle Path, Timing Checks for Asynchronous Timing Paths, Recoveryand Removal Violation Check, Input/output Timing Path Checks, DRC Violation Check, Multi Speed Clock Domain, Crosstalk Checks, Techniques to Fix Timing Violation:Techniques to Fix Setup Violations, Techniques to Fix Hold Violations, Time borrowing.

#### **Course Outcomes:**

After going through this course the student will be able to:

0 0 0	0-1
CO1:	Apply the basic concepts of STA to evaluate the delay of the circuit and analyze the generated
	report to identify critical issues and bottle neck for the violation and suggest the techniques to
	make the design to meet timing.
CO2:	Identify cell delays from a library and calculate output slew degradation and use wire-load
	information to calculate net delays. Also analyze cross talk effect on timing analysis.
CO3:	Write the own constraints file and create the environment required for the given design and its
	specification to undergo for analysis using perl/TCL scripts.
CO4 :	Set timing constraints, including clocks and external delay and analyze report to identify
	timing problems.

#### **Reference Books**

- 1. Static Timing Analysis for Nanometer Designs: A Practical Approach, J.Bhasker, R.Chadha, 2009, Springer, ISBN:978-0-387-93820-2.
- 2. Static Timing Analysis for VLSI circuits, R.Jayagowri, Pushpendra S.Yadav,2018, MEDTECH, A Division of Scientific International, ISBN: 978-9-38-721006-6.
- 3. Timing Analysis and Optimization of Sequential Circuits, Naresh Maheshwari and Sachin S.Sapatnekar, 1999, Springer Science, Business Media, LLC, Library of Congress Cataloging-in-Publication Data, ISBN:978-1-4615-5637-4

4. Constraining Designs for Synthesis and Timing Analysis - A Practical Guide to Synopsys Design Constraints (SDC), Sridhar Gangadharan and Sanjay Churiwala, Springer Science, Business Media, LLC, Library of Congress Cataloging-in-PublicationData, 2013, ISBN: 978-1-4614-3269-2

#### Scheme of Continuous Internal Evaluation (CIE): 20 + 40 + 40 = 100

**QUIZZES:** Quizzes will be conducted in online/offline mode. Two quizzes will be conducted & Each Quiz will be evaluated for 10 Marks. The sum of two quizzes will be the Final Quiz marks.

**TESTS:** Students will be evaluated in test, descriptive questions with different complexity levels (Revised Bloom's Taxonomy Levels: Remembering, Understanding, Applying, Analyzing, Evaluating, and Creating). Two tests will be conducted. Each test will be evaluated for 50 Marks, adding upto 100 Marks. Final test marks will be reduced to 40 Marks.

**EXPERIENTIAL LEARNING:** Students will be evaluated for their creativity and practical implementation of the problem. Case study-based teaching learning and Program specific requirements (15), Video based seminar/presentation/demonstration (25) adding upto 40 marks.

**Scheme of Semester End Examination (SEE) for 100 marks:** The question paper will have FIVE questions with internal choice from each unit. Each question will carry 20 marks. Student will have to answer one full question from each unit.

RUBRIC for CIE				RUBRIC for SEE	
SLNo	Content	Morks	Q. No	Contents	Marks
1	Quizzes - Q1 & Q2	20	Each u	Each unit consists of TWO questions of 20 Marks each. Answer FIVE	
2	Tests - T1 & T2	40		full questions selecting ONE from each	unit (1 to 5).
3	3 Experiential Learning - EL1 & EL2		1 & 2	Unit-1: Question 1 or 2	20
	Total Marks	100	3 & 4	Unit-2: Question 3 or 4	20
			5 & 6	Unit-3: Question 5 or 6	20
			7 & 8	Unit-4: Question 7 or 8	20
			9 & 10	Unit-5: Question 9 or 10	20

MVE., M. Tech. 2022 SCHEME Page 28 of 99



	•	SEMESTER: I			
Course Code	: 22MVE1B2T	System on Chin Design	CIE Marks	:	100
Credits L-T-P	: 3- 0 - 0	System on Chip Design	SEE Marks	:	100
Hours	: 42L	Elective B (Professional Elective)	SEE Durations	:	3 Hrs
Facul	lty Coordinator:	Dr. Kiran V	•		
		UNIT - I			9 Hrs

Review of Moore's law and CMOS scaling, benefits of System On Chip integration in terms of cost, power, and performance. Comparison on System on Board, System on Chip, and System-in-Package. Typical goals in SoC design cost reduction, power reduction, design effort reduction, performance maximization. Productivity gap issues and the ways to improve the gap – IP based design and design reuse.

UNIT - II 9 Hrs

System On Chip Design Process: A canonical SoC Design, SoC Design flow, waterfall vs spiral, top down vs bottom up, Specification requirement, Types of Specification, System Design Process, System level design issues, Soft IP vs Hard IP, IP verification and Integration, Hardware-Software co design, Design for timing closure, Logic design issues, Verification strategy, On chip buses and interfaces, Low Power, Hardware Accelerators in Soc

UNIT - III 8 Hrs

Embedded Memories, cache memories, flash memories, embedded DRAM. Topics related to cache memories. Cache coherence. MESI protocol and Directory-based coherence.

UNIT - IV 8 Hrs

Interconnect architectures for SoC. Bus architecture and its limitations. Network on Chip (NOC) topologies. Mesh-based NoC. Routing in anNoC. Packet switching and wormhole routing.

UNIT - V 8 Hrs

MPSoCs: What, Why, How MPSoCs, Techniques for designing MPSoCs, Multichip Packages and chipset based design, Performance and flexibility for MPSoCs design Case Study: A Low Power Open Multimedia Application Platform for LTE.

#### **Course Outcomes:**

After going through this course the student will be able to:

CO1	: Learn about the blocks in the system on chip design and its performance.
CO2	: Analyze the design flow and verification of IPs used in system on chip.
CO3	: Exposure the concepts of different memory and interconnection methods in SoC
CO4	: Design & Develop the algorithms required for the design of IP and SoC and Exposure to
	the concept of MPSoCs

#### Reference Books

- 1. SudeepPasricha and NikilDutt, "On-Chip Communication Architectures: System on Chip Interconnect", Morgan Kaufmann Publishers © 2008.
- 2. Rao R. Tummala, MadhavanSwaminathan, "Introduction to system on package sopMiniaturization of the Entire Syste", McGraw-Hill, 2008.
- 3. James K. Peckol, "Embedded Systems: A Contemporary Design Tool", Wiley Student Edition.
- 4. Michael Keating, Pierre Bricaud, "Reuse Methodology Manual for System on Chip designs", Kluwer Academic Publishers, 2nd edition, 2008.

#### Scheme of Continuous Internal Evaluation (CIE): 20 + 40 + 40 = 100

**QUIZZES:** Quizzes will be conducted in online/offline mode. Two quizzes will be conducted & Each Quiz will be evaluated for 10 Marks. The sum of two quizzes will be the Final Quiz marks.

**TESTS:** Students will be evaluated in test, descriptive questions with different complexity levels (Revised Bloom's Taxonomy Levels: Remembering, Understanding, Applying, Analyzing, Evaluating, and Creating). Two tests will be conducted. Each test will be evaluated for 50 Marks, adding upto 100 Marks. Final test marks will be reduced to 40 Marks.

**EXPERIENTIAL LEARNING:** Students will be evaluated for their creativity and practical implementation of the problem. Case study-based teaching learning and Program specific requirements (15), Video based seminar/presentation/demonstration (25) adding upto 40 marks.

	RUBRIC for CIE			RUBRIC for SEE		
SLNo	Content	Marks	Q. No	Contents	Marks	
1	Quizzes - Q1 & Q2	20	Each u	Each unit consists of TWO questions of 20 Marks each. Answer FIVE		
2	Tests - T1 & T2	40		full questions selecting ONE from each unit (1 to 5).		
3	Experiential Learning - EL1 & EL2	40	1 & 2	Unit-1: Question 1 or 2	20	
	Total Marks	100	3 & 4	Unit-2: Question 3 or 4	20	
			5 & 6	Unit-3: Question 5 or 6	20	
			7 & 8	Unit-4: Question 7 or 8	20	
			9 & 10	Unit-5: Question 9 or 10	20	





SEMESTER: I					
Course Code : 2	22MVE1B3T	IC Technology	CIE Marks	: 100	)
Credits L-T-P : 3	3-0-0	SEE Mar		: 100	)
Hours : 4	42L	Elective B (Professional Elective)	SEE Durations	: 3 H	rs
Faculty Coordinator: Dr. Ramavenkateswaran N					
UNIT - I					[rs

An Introduction to Microelectronic Fabrication: Semiconductor Substrates, Crystallography and Crystal Structure, Crystal Defects, Czochralski Growth, Bridgman Growth of GaAs, Float Zone Growth, Wafer Preparation and Specifications

UNIT - II 9 Hrs

Hot Processingand Ion Implantation: Diffusion, Fick's Diffusion Equation in One Dimension, Atomistic Models of Diffusion, Analytic Solutions of Fick's Law, Diffusion Coefficients for Common Dopants, Analysis of Diffused Profiles, Diffusion in SiO2, Simulations of Diffusion Profiles

UNIT - III 8 Hrs

Thermal Oxidation: The Deal–Grove Model of Oxidation, The Linear and Parabolic Rate Coefficients, The Initial Oxidation Regime, The Structure of SiO2, Oxide Characterization, The Effects of Dopants During Oxidation and PolysiliconOxidation, Silicon Oxynitrides, Alternative Gate Insulators, Oxidation Systems, Numeric Oxidations

UNIT - IV 8 Hrs

Ion Implantation: Idealized Ion Implantation Systems, Coulomb Scattering, Vertical Projected Range, Channeling and Lateral Projected Range, Implantation Damage, Shallow Junction Formation, Buried Dielectrics, Ion Implantation Systems: Problems and Concerns, Numerical Implanted Profiles

UNIT - V 8 Hrs

Resistivity: Two-Point Versus Four-Point Probe, Wafer Mapping, Res<mark>istivity</mark> Profiling, Contactless Methods, Conductivity Type, Contact Resistance and Schottky Barriers, Metal-Semiconductor Contacts, Contact Resistance, Measurement Techniques, Schottky Barrier Height, Comparison of Methods

#### **Course Outcomes:**

After going through this course the student will be able to:

CO1: Aquire the concepts of fabrication process and characterization techniques of IC technology.
CO2 : Analysis of different process parameters in IC fabrications.
CO3: Define different standard operating procedure in IC fabrication.
CO4: Evaluate different analytic techniques in fabrication process.

#### **Reference Books**

- 1. Stephen A. Campbell, "Fabrication Engineering at the Micro and Nanoscale", Third Edition, University of Minnesota, Oxford University Press, 2008.
- 2. Dieter K. Schroder, "Semiconductor Material and Device Characterization", Wiley IEEE, 2006.
- 3. Yuan Taur, Tak H. Ning, "Fundamentals of Modern VLSI Devices", 2ndedition , 2013 Cambridge University Press, ISBN: 978-1107635715.
- 4. Richard Jaeger, "Introduction to Microelectronic Fabrication": Volume 5, Modular Series on Solid State Deviced, 13 November 2001.

## Scheme of Continuous Internal Evaluation (CIE): 20 + 40 + 40 = 100

**QUIZZES:** Quizzes will be conducted in online/offline mode. Two quizzes will be conducted & Each Quiz will be evaluated for 10 Marks. The sum of two quizzes will be the Final Quiz marks.

**TESTS:** Students will be evaluated in test, descriptive questions with different complexity levels (Revised Bloom's Taxonomy Levels: Remembering, Understanding, Applying, Analyzing, Evaluating, and Creating). Two tests will be conducted. Each test will be evaluated for 50 Marks, adding upto 100 Marks. Final test marks will be reduced to 40 Marks.

**EXPERIENTIAL LEARNING:** Students will be evaluated for their creativity and practical implementation of the problem. Case study-based teaching learning and Program specific requirements (15), Video based seminar/presentation/demonstration (25) adding upto 40 marks.

**Scheme of Semester End Examination (SEE) for 100 marks:** The question paper will have FIVE questions with internal choice from each unit. Each question will carry 20 marks. Student will have to answer one full question from each unit.

MVE., M. Tech. 2022 SCHEME Page 31 of 99

20

20 100

**Total Marks** 

Rubric for CIE & SEE Theory courses RUBRIC for CIE RUBRIC for SEE SLNo Content Marks Q. No Contents Morks Quizzes - Q1 & Q2 20 Each unit consists of TWO questions of 20 Marks each. Answer FIVE full questions selecting ONE from each unit (1 to 5). Tests - T1 & T2 40 Experiential Learning - EL1 & EL2 40 1 & 2 Unit-1: Question 1 or 2 20 3 & 4 Unit-2: Question 3 or 4 20 100 **Total Marks** 5 & 6 Unit-3: Question 5 or 6 20

Unit-4: Question 7 or 8

9 & 10 Unit-5: Question 9 or 10

7 & 8





SEMESTER: I				
Course Code	: 22MVE1B4T	IOT System Design and Architecture	CIE Marks :	100
Credits L-T-P	: 3- 0 - 0	101 System Design and Architecture	SEE Marks :	100
Hours	: 42L	Elective B (Professional Elective)	SEE Durations :	3 Hrs
Faculty Coordinator: Dr. Govinda Raju M				
UNIT - I				

IOT Essentials Evolution of IoT, IoT characteristics, IoT enabling technologies, Planning for an IoT solution, IoT use case development - Need and goals, IoT Architecture reference model, Functional blocks of IoT-Communication and security Model, Service oriented architecture, Event-driven architecture, Applications and standards.

IoT Communication Architecture and Protocols

Communication models for IoT, 6LoWPAN, IPv4/IPv6, IoT communication protocols - MQTT,

CoAP, LoRaWAN, RTLS, RPL, Communication APIs

UNIT - II 9 Hrs

IoT Security and Privacy

IoT risks and security challenges, IoT security architecture - A trust model, Restricting network access through security groups- Specific user access control, Data confidentiality and availability, User Authentication/Authorization methods, Block chain for IoT security and privacy.

UNIT - III 8 Hrs

Data Analytics Need for data analytics, Data generation, Data pre-processing, Handling imbalanced data sets, Missing values, Outliers, Intelligent IoT systems –Supervised and Unsupervised machine learning algorithms, Deep learning for IoT- Predictive analytics, Python functions and modules for data analytics, Big Data analytics and frameworks.

UNIT - IV 8 Hrs

Data Analytics in Cloud Layered cloud architecture for data analytics, Elasticity in cloud for data warehousing, Virtualization for Data-center automation, Real-time cloud data analytics tools, AI Services-Data based decisions, Cloud data lake, Exploratory data analysis, Open source cloud platforms and services. Edge Computing Introduction to Edge/Fog computing, Edge nodes and gateway, Node to edge interfaces, Protocol and standards for edge devices, IoT edge architecture, IoT supported hardware- Raspberry pi, ARM Cortex Processors, Software Platforms for IoT Edge - Raspbian Pi OS, RIOT, Python packages for edge computing, Edge security, Real time applications of edge computing.

UNIT - V 8 Hrs

IoT Architecture: Use Cases Roadmap for complete IoT solution, Open source IoT platforms, IoT solution to Health care, Automotive applications, Smart IoT architecture for Retail, Logistics and Farming, Intelligent IoT architecture for Home automation, Industry applications, Smart city and other applications to cater the societal requirements.

#### **Course Outcomes:**

After going through this course the student will be able to:

_ 0	· C
CO1	: Assimilate the technologies that enable IoT and interpret the different components in IoT
	architecture.
CO2	: Envision the IoT communication architecture models and the protocol stack for the cost-
	effective design of IoT applications on different platforms.
CO3	: Analyze cloud platform services to perform IoT data analytics and make the system intelligent.
CO4	: Perceive the data analytics tools and gain knowledge to devise an intelligent IoT system.

## Reference Books

- 1. Internet of Things- A hands-on approach, Arshdeep Bahga, Vijay Madisetti, Universities Press, 2015.
- 2. Cloud Computing Security: Foundations and Challenges, John R. Vacca, CRC Press, 2016.
- 3. Internet of Things and Big Data Analytics towards Next-Generation Intelligence, Dey, Hassanien, Bhatt, Ashour and Satapathy, Springer, 2018.
- 4. Designing the Internet of Things, Adrian McEwen & Hakim Cassimally, Wiley, 2013.

Scheme of Continuous Internal Evaluation (CIE): 20 + 40 + 40 = 100

**QUIZZES:** Quizzes will be conducted in online/offline mode. Two quizzes will be conducted & Each Quiz will be evaluated for 10 Marks. The sum of two quizzes will be the Final Quiz marks.

**TESTS:** Students will be evaluated in test, descriptive questions with different complexity levels (Revised Bloom's Taxonomy Levels: Remembering, Understanding, Applying, Analyzing, Evaluating, and Creating). Two tests will be conducted. Each test will be evaluated for 50 Marks, adding upto 100 Marks. Final test marks will be reduced to 40 Marks.

**EXPERIENTIAL LEARNING:** Students will be evaluated for their creativity and practical implementation of the problem. Case study-based teaching learning and Program specific requirements (15), Video based seminar/presentation/demonstration (25) adding upto 40 marks.

	RUBRIC for CIE			RUBRIC for SEE		
SLNo	Content	Marks	Q. No	Contents	Marks	
1	Quizzes - Q1 & Q2	20	Each u	nit consists of TWO questions of 20 Marks each. Ans	wer FIVE	
2	Tests - T1 & T2	40	1111	full questions selecting ONE from each unit (1 to 5)	-	
3	Experiential Learning - EL1 & EL2	40	1 & 2	Unit-1: Question 1 or 2	20	
	Total Marks	100	3 & 4	Unit-2: Question 3 or 4	20	
			5 & 6	Unit-3: Question 5 or 6	20	
			7 & 8	Unit-4: Question 7 or 8	20	
			9 & 10	Unit-5: Question 9 or 10	20	
				Total Mark	s 100	



SEMESTER: I				
Course Code	: 22MVE1B5T	VLSI for Data Conversion Circuits  CIE Marks		100
Credits L-T-P	: 3-0-0	VESI for Data Conversion Circuits	SEE Marks :	100
Hours	: 42L	Elective B (Professional Elective)	SEE Durations :	3 Hrs
Faculty Coordinator: Dr. Chinmaye R				
UNIT - I				

Basic Sampling Circuits NMOS, PMOS and Transmission Gate switch, Distortion due to switch, Speed and Precision considerations, Charge injection, Clock feedthrough, Thermal noise in sample and holds, Charge injection cancellation – Dummy switch, complementary switches, differential circuits, Bottom plate sampling, Gate bootstrapped switch.

UNIT - II 9 Hrs

Building Blocks of Data Conversion Systems – Operational Amplifiers Two stage Opamp, design of buffer stage, Operational Transconductance Amplifier, compensating the Opamp for stability, characterizing the Opamp open loop gain, common mode range, common mode rejection ratio, power supply rejection ratio. CMOS Comparators: Regenerative latch, comparator metastability, Strong-ARM Latch Design

UNIT - III 8 Hrs

Switched Capacitor Amplifiers

Common mode feedback (CMFB) – resistive CM detector, CMFB compensation, single-stage differential opamp. Switched Capacitor (SC) circuits – Parasitic Insensitive Switched Capacitor amplifiers, Non idealities in SC Amplifiers – Finite gain, DC offset, Gain-Bandwidth Product. Fully differential SC circuits, DC negative feedback in SC circuits. Switched-capacitor CMFB: design, analysis.

UNIT - IV 8 Hrs

Analog to Digital Converter- Static specifications: INL, DNL; Dynamic specifications: SNDR, DR, SFDR, linearity.Flash ADC, SAR ADC, Pipelined ADC, Sigma Delta ADC.

UNIT - V 8 Hrs

Digital to Analog Converter

Static performance of DAC – DAC transfer characteristics, Ideal DAC transfer curve, offset, gain error, monotonicity, DNL and INL. Nyquist DAC architectures - Binary-weighted DAC, Unit-element (or thermometer-coded) DAC, Segmented DAC, Resistor-string, current-steering, Current cell design in current steering DAC, charge-redistribution DACs, High speed DACs.

#### **Course Outcomes:**

After going through this course the student will be able to:

3 3	0
CO1 :	Analyse and Design Sample and Hold circuits
CO2 :	Analyse Switched Capacitor Amplifiers and its non idealities.
CO3 :	Design various types of ADC/DAC for a given specification
CO4 :	Evaluate the different performance parameters of ADC/ DAC

#### **Reference Books**

- 1. Behzad Razavi, "Principles of Data Conversion System Design" Wiley-IEEE Press, 1994
- 2. Fundamentals of Microelectronics, Behzad Razavi, 2nd Edition, 2013, Wiley, ISBN-10: 1118156323
- 3. Electronic Devices and Circuits , Jacob Millman, Christos C Halkias&Satyabrata Jit, 2nd edition, 2008, Tata McGraw Hill publication,. ISBN: 0070634556
- 4. David A.Johns, Ken Martin, "Analog Integrated Circuit Design" John Wiley & Sons Inc. 1997



**QUIZZES:** Quizzes will be conducted in online/offline mode. Two quizzes will be conducted & Each Quiz will be evaluated for 10 Marks. The sum of two quizzes will be the Final Quiz marks.

**TESTS:** Students will be evaluated in test, descriptive questions with different complexity levels (Revised Bloom's Taxonomy Levels: Remembering, Understanding, Applying, Analyzing, Evaluating, and Creating). Two tests will be conducted. Each test will be evaluated for 50 Marks, adding upto 100 Marks. Final test marks will be reduced to 40 Marks.

**EXPERIENTIAL LEARNING:** Students will be evaluated for their creativity and practical implementation of the problem. Case study-based teaching learning and Program specific requirements (15), Video based seminar/presentation/demonstration (25) adding upto 40 marks.

**Scheme of Semester End Examination (SEE) for 100 marks:** The question paper will have FIVE questions with internal choice from each unit. Each question will carry 20 marks. Student will have to answer one full question from each unit.

	RUBRIC for CIE			RUBRIC for SEE	
SLNo	Content	Marks	Q. No	Contents	Merks
1	Quizzes - Q1 & Q2	20	Each unit consists of TWO questions of 20 Marks each. Answer		wer FIVE
2	Tests - T1 & T2	40		full questions selecting ONE from each unit (1 to 5).	
3	Experiential Learning - EL1 & EL2	40	1 & 2	Unit-1: Question 1 or 2	20
	Total Marks	100	3 & 4	Unit-2: Question 3 or 4	20
			5 & 6	Unit-3: Question 5 or 6	20
			7 & 8	Unit-4: Question 7 or 8	20
			9 & 10	Unit-5: Question 9 or 10	20



SEMESTER: II 100 Course Code 22IM21T CIE Marks RESEARCH METHODOLOGY Credits L-T-P 100 3-0-0 SEE Marks SEE Durations : Hours 42L Common Course to all M.Tech Programs 3 Hrs Faculty Coordinator: Dr. Rajeswara Rao K V S UNIT - I 8 Hrs

Research Problem: Problem Solving – General Problem Solving, Logical Approach, Soft System Approach, Creative Approach, Group Problem Solving Techniques for Idea Generation. Formulation of Research Problems – Approaches to Research Problem, Exploration for Problem Identification, Hypothesis Generation and Formulation of the problem.

UNIT - II 9 Hrs

Research Design: Experimental Design – Principles of Experiment, Laboratory Experiment, Experimental Design, Quasi Experimental Design, Action. Research, Validity and Reliability of Experiment and Quasi Experiments. Ex Post Facto Research – Exploratory Research, Historical Research, Descriptive Research, Field Studies, Survey Research, Qualitative Research Methods.

UNIT - III 8 Hrs

Research Design for Data Acquisition: Measurement Design – Primary types of Measurement scales, Validity and Reliability Measurement, Sample Design – Non-Probability Sampling, Probability Sampling. Data Collection Procedures – Sources of secondary data, Primary data collection methods, Validity and Reliability of data collection procedures.

UNIT - IV 9 Hrs

Data Analysis: Exploratory Data Analysis, Statistical Estimation, Hypothesis Testing, Parametric Tests, Non-Parametric Tests, Multiple Regression, Factor Analysis, Cluster Analysis

UNIT - V 8 Hrs

Research Proposal: Purpose, Types, Development of Proposal, Evaluation of Research Proposal.

Report Writing: Pre-writing consideration, Format of Reporting, Briefing, Best practices for Journal writing.

### **Course Outcomes:**

After going through this course the student will be able to:

CO1	Recognize the principles and concepts of research types, data types and analysis
	procedures.
	Apply appropriate method for data collection and analyze the data using statistical principles.
I	Express research output in a structured report as per the technical and ethical
:	standards.
CO4 :	Develop a research design for the given engineering and management problem context.

### Reference Books:

- 1. Krishnaswami, K.N., Sivakumar, A. I. and Mathirajan, M., Management Research Methodology, Integration of Principles, Methods and Techniques, 17th Impression, Pearson India Education Services Pvt. Ltd, 2018. ISBN: 978-81-7758-563-6
- 2. William M. K. Trochim, James P. Donnelly, The Research Methods Knowledge Base, 3rd Edition, Atomic Dog Publishing, 2006, ISBN: 978-1592602919
- 3. Kothari C.R., Research Methodology Methods and Techniques, 4th Edition, New Age International Publishers, 2019, ISBN: 978-93-86649-22-5.
- 4. Levin, R.I. and Rubin, D.S., Statistics for Management, 8th Edition, Pearson Education: New Delhi, 2017, ISBN-13- 978-8184957495.



**QUIZZES:** Quizzes will be conducted in online/offline mode. Two quizzes will be conducted & Each Quiz will be evaluated for 10 Marks. The sum of two quizzes will be the Final Quiz marks.

**TESTS:** Students will be evaluated in test, descriptive questions with different complexity levels (Revised Bloom's Taxonomy Levels: Remembering, Understanding, Applying, Analyzing, Evaluating, and Creating). Two tests will be conducted. Each test will be evaluated for 50 Marks, adding upto 100 Marks. Final test marks will be reduced to 40 Marks.

**EXPERIENTIAL LEARNING:** Students will be evaluated for their creativity and practical implementation of the problem. Case study-based teaching learning and Program specific requirements (15), Video based seminar/presentation/demonstration (25) adding upto 40 marks.

**Scheme of Semester End Examination (SEE) for 100 marks:** The question paper will have FIVE questions with internal choice from each unit. Each question will carry 20 marks. Student will have to answer one full question from each unit.

RUBRIC for CIE				RUBRIC for SEE			
SLNo	Content	Marks	Q. No	Contents	Marks		
1	Quizzes - Q1 & Q2	20	Each u	nit consists of TWO questions of 20 Marks each. Answ	ver FIVE		
2	Tests - T1 & T2	40		full questions selecting ONE from each unit (1 to 5).			
3	Experiential Learning - EL1 & EL2	40	1 & 2	Unit-1: Question 1 or 2	20		
	Total <mark>M</mark> arks	100	3 & 4	Unit-2: Question 3 or 4	20		
			5 & 6	Unit-3: Question 5 or 6	20		
			7 & 8	Unit-4: Question 7 or 8	20		
			9 & 10	Unit-5: Question 9 or 10	20		
				Total Marks	100		

MVE., M. Tech. 2022 SCHEME Page 38 of 99



	•	SEMESTER: II				
Course Code	: 22MVE22TL	Analog IC Design	CIE Marks		100	
Credits L-T-P	: 3-0-1	Analog ic Design	SEE Marks	:	100	
Hours	: 42L + 28P	Theory & Practice - (Professional Core - 3)	SEE Durations	:	3 Hrs	
Facı	Faculty Coordinator: Dr.Shylashree N					
IINIT - I					9 Hrs	

MOS transistors: Components available in a CMOS process, MOS small signal models, concept of fT,noisemodel. Single stage Amplifiers: Basic concepts, dc analysis, small signal analysis and noise analysis of commonsource and common gate stage, power, bandwidth, impedance and frequency scaling of circuits, Frequency response of CS amplifier, Cascode stage-Folded

 $Cascode.\ Current Mirrors, Cascode current Mirrors, amplifiers biased at constant currents.$ 

UNIT - II 9 Hrs

Differential Amplifiers: Single ended and differential operation, Common mode response, differential pairwithactive loads, Gilbertcell

OperationalAmplifier:Onestageop-amp,twostageop-amp,TelescopicCascodeopamp,TelescopicCascodeopamp frequency response, Folded Cascode op-amp-dc gain, Telescopic and folded Cascode opamp, PSRR, Two stage opamp-topology, frequency response, gain boosting, common modefeedback.

UNIT - III 8 Hrs

Noise:Resistors,MOSFET,Inputandoutputreferrednoise,basicamplifierstages— CSand CGstage Feedback:Non-idealities-finitedcgain,effectofadditionalpoles&zeros,senseandreturnmechanisms, feedback topologies, Effect of loading.

UNIT - IV 8 Hrs

Stability analysis and Frequency compensation: Stability of Feedback: Basic Concepts, Instability and theNyquistCriterion.FrequencyCompensation:ConceptsandTechniquesforFrequencyCompensation–Dominantpol e, Miller Compensation Band gap reference: Band gap reference, Constant current and constant gm bias generators, reducing supplysensitivity Lowdropoutregulators:Basicrequirementsand constraints

UNIT - V 8 Hrs

Analog Filters: Classification of filters, transfer function of filters, Second order filters, active filters – sallen and key filters, KHN biquad.

Phase Locked Loops : Simple Phase locked loop, Charge pump PLL, Non-ideal effects - Jitter & Phasenoise, Applications

LABORATORY 28 Hrs

- 1. Studyof DCandsmallsignalmodelsof aMOSTransistor
- 2. Design of MOS current sources and mirrors
- 3. Design of single stage amplifiers-CS Amplifier with different loads
- 4. Design of aMOS Differential amplifier with an active load
- 5. Design of a cascode amplifier, double cascode and triple cascode amplifier
- 6. Design of Telescopic opamp
- 7. Design ofa2-stageCMOSOp-Amp
- 8. Design of Band GapReference circuit
- 9. Post-layout simulation of any two circuits

# Course Outcomes:

After going through this course the student will be able to:

CO2: Analyze the functionality of analog circuit and systems.  CO3: Design and implement analog integrated circuits.  CO4: Evaluate the different performance parameter of analog integrated circuits.	CO1	: Apply the knowledge of MOSFET based discrete amplifier to investigate various designs.
	CO2	: Analyze the functionality of analog circuit and systems.
CO4: Evaluate the different performance parameter of analog integrated circuits.	CO3	: Design and implement analog integrated circuits.
	CO4	Evaluate the different performance parameter of analog integrated circuits.

### **Reference Books**

- 1. Design of Analog CMOS Integrated Circuits, Behzad Razavi, McGraw Hill Edition, 2002, ISBN:0-07-238032-2
- 2. CMOS Circuit Design, Layout and Simulation, R.Jacob Baker, Harry W. Liand David E.Boyce, IEEE Press, 2002, ISBN:81-203-1682-7
- 3. Analysis and design of Analog Integrated Circuits, Gray, Hurst, Lewis, and Meyer: 4thEdition, John Wiley &Sons, ISBN-10:0470245999

MVE., M. Tech. 2022 SCHEME Page 39 of 99

4. CMOS Analog Circuit Design, Phillip E. Allen and Douglas R. Holberg, 2ndEdition Oxford University Press, February 2002, ISBN:9780199765072

# Scheme of Continuous Internal Evaluation (CIE): 10 + 30 + 30 + 30 = 100

**QUIZZES:** Quizzes will be conducted in online/offline mode. Two quizzes will be conducted & Each Quiz will be evaluated for 10 Marks. The average of two quizzes will be the Final Quiz marks.

**TESTS:** Students will be evaluated in test, descriptive questions with different complexity levels (Revised Bloom's Taxonomy Levels: Remembering, Understanding, Applying, Analyzing, Evaluating, and Creating). Two tests will be conducted. Each test will be evaluated for 50 Marks, adding upto 100 Marks. Final test marks will be reduced to 30 Marks.

**EXPERIENTIAL LEARNING:** Students will be evaluated for their creativity and practical implementation of the problem. Case study-based teaching learning and Program specific requirements (10), Video based seminar /presentation /demonstration (20) adding upto 30 marks.

**Laboratory:** Conduction of laboratory exercises, Lab report & observation & analysis (30 Marks), Lab Test (10 Marks) & Innovative Experiment/Concept Design & Implementation (10 Marks) adding up to 50 Marks. The final marks will be reduced to 30 Marks.

**Scheme of Semester End Examination (SEE) for 100 marks:** Each unit consists of TWO Questions of 16 Marks each. Answer FIVE full questions selecting one from each unit (from 1 to 5). Question No. 11 is compulsory (Laboratory component) for 20 Marks.

Rubric for CIE & SEE for Integrated Theory courses with Laboratory

	RUBRIC of CIE		RUBRIC of SEE				
SLNo	Content	Marks	Q. No	Contents	Marks		
1	Quizzes - Q1 & Q2	10	Each u	Cach unit consists of TWO questions of 16 Marks each. Answer			
2	Tests - T1 & T2	30	Questi	full questions selecting ONE from each unit (1 to 5). on No. 11 is compulsory (Laboratory component) for 20	Marks.		
3	Experiential Learning - EL1 & EL2	30	1 & 2	Unit-1: Question 1 or 2	16		
4	Laboratory	30	3 & 4	Unit-2: Question 3 or 4	16		
	Total Marks	100	5 & 6	Unit-3: Question 5 or 6	16		
			7 & 8	Unit-4: Question 7 or 8	16		
	NO SEE for Laboratory		9 & 10	Unit-5: Question 9 or 10	16		
NO SEE IOI DEBOIEURY			11	Laboratory Component (Compulsory)	20		
				Total Marks	100		



SEMESTER: II					
Course Code : 22MV	E23T System V	System Verilog for Design and Verification CIE Marks SEE Marks		: 100	1
Credits L-T-P : 3-0-	0 System V			: 100	
Hours : 42 L	Hours : 42 L (Professional Core - 4) SEE Durations				rs
Faculty Coordinator: Dr. Chinmaye R					
UNIT - I				9 H	rs

Introduction to SystemVerilog as a Verification Lamguage(HDVL): SystemVerilog standards, SystemVerilog key enhancements for hardware design. Advantages of System Verilog over Verilog, Data Types: Verilog data types, System Verilog data types, integer type and Non-integer type. Integer Type: 2 - State Data types, Bit, byte, shortint, int, longint; 4 - State data types, reg, logic, integer. Non-Integer Type: time, shortreal, real, realtime. Enumerated data types, User Defined data types, Struct data types, Interfaces, Packages, Type Conversion: Dynamic casting, Static Casting, Strings, Memories: Arrays, Dynamic Arrays, Multidimensional Arrays, Packed Arrays, Associative Arrays, Queues, Array Methods, Tasks and Functions: Verilog Tasks and Functions, Enhancements in S.V, Void Functions, Return Statement, Passing Arguments, Arguments Passing by Name, Default Arguments, Passing Arguments by Value, Passing Arguments by Reference.

UNIT - II 9 Hrs

Testbench building and Connecting to DUT: Verilog interface signals - Limitations of Verilog interface signals, SystemVerilog interfaces, SystemVerilog port connections, Interface instantiation 2.4. Interfaces Arguments, Interface Modports, Interface References, Tasks and functions in interface, Verilog Event Scheduler, SystemVerilog Event Scheduler, Clocking Block, Input and Output Skews, Typical Testbench Environment, Verification plan.

UNIT - III 8 Hrs

OOPs Concepts, Constrained Randomization&Threads and Inter-process Communication:

Overview of Classes, Properties and Methods in the Classes, Instance/Object Creation, New Constructor, Null Object handles, Accessing Members, this Keyword, Creating an Object, Objects

Assignments, Copying an Object: Shallow Copy, Deep Copy.

Inheritance: Concept of Inheritance, Super Keyword, Static properties, Overriding Methods, Polymorphism - \$cast, Virtual Classes, Parameterized Classes. Constrained Randomization

Random Variables - rand and randc, Randomize() Method - Pre/Post Randomize() methods, Constraints in the class, Rand\_mode and constraint\_mode, Constraint and Inheritance, Constraint Overriding, Set Membership, Distribution Constraints, Conditional Constraints - . implication (->),. if/else, Inline Constraints.

Threads and Inter-process Communication

Threads, Fork-Join/Join\_any/Join\_none, Communication -BuildingaTestbenchwithThreadsandIPC.

### UNIT - IV 8 Hrs

Universal Verification Methodology and Formal Verification

Introduction to Open Verification Methodology and Universal Verification Methodology, Overview of OVM, UVM Base Classes and Simulation Phases in OVM and UVM macros. Environment structure of OVM and UVM, Connecting DUT and Testbench. Introduction to Formal verification and Types of Formal techniques, Formal equivalence checking and Formal property checking, Class based Verification.

UNIT - V 8 Hrs

Functional Coverage and Assertion Based Verification: Functional Coverage

Coverage Definition, Code Coverage, Functional Coverage: Cover Group, Creating Cover Group Instances, Coverpoints, Bins - . implicit bins, . Explicit bins, Bin creation, Vector and Scalar bins, Cross products, Intersect, Select Expressions, Conditional Expression (iff), Illegal bins, Ignore bins, Coverage Analysis, Covergroup Built-in Methods-.Sample(), .get\_coverage(),

.get\_instance\_coverage(), .set\_instance\_name(string), .start(), . stop() Assertion Based Verification Introduction, Types of Assertions - . Immediate, . Concurrent, Assertion Properties - . Writing Properties, Sequences - . Sequence Composition, . and, or, intersect, Advanced SVA Features - . Expect, Binding, Assertion Coverage

### Course Outcomes:

After going through this course the student will be able to:

	0
CO1	: Demonstrate the use SystemVerilog data types for digital system design and functional
	verification.
CO2	: Demonstrate the skill on writing test-benches for design digital systems and connecting them
	with the design.

**Total Marks** 

100



Г	CO3 :	Verify and Analyze the complete systems through robust verification method such as assertion
		based verification and class based verification.
Г	CO4 :	Design and verify the digital systems such as FIFOs, memories, ATM interfaces, etc. using the
		learnt methods and demonstrate the skills.

#### Reference Books

- 1. C Spear, "SystemVerilog for Verification-A Guide to Learning the Testbench Language Features," Springer Science, IEEE press, ISBN-13: 978-0387-2703-64, 2006.
- 2. Stuart Sutherland, Simon Davidmann and Peter Flake, "SystemVerilog for Design A Guide to Using SystemVerilog for Hardware Design and Modeling," 2E, Springer Science, ISBN-13: 978-0387-3339-91, 2006.
- 3. IEEE Computer Society, "IEEE Standard for SystemVerilog-Unified Hardware Design, Specification and Verification," IEEE Press, ISBN: 978-0-7381-6129-7, 2009
- 4. Doulos, "SystemVerilog golden reference guide-A concise guide to SystemVerilog IEEE Standard-1800-2009," Version 5.0, ISBN: 0-9547345-9-9, 2012.

### Scheme of Continuous Internal Evaluation (CIE): 20 + 40 + 40 = 100

**QUIZZES:** Quizzes will be conducted in online/offline mode. Two quizzes will be conducted & Each Quiz will be evaluated for 10 Marks. The sum of two quizzes will be the Final Quiz marks.

**TESTS:** Students will be evaluated in test, descriptive questions with different complexity levels (Revised Bloom's Taxonomy Levels: Remembering, Understanding, Applying, Analyzing, Evaluating, and Creating). Two tests will be conducted. Each test will be evaluated for 50 Marks, adding upto 100 Marks. Final test marks will be reduced to 40 Marks.

**EXPERIENTIAL LEARNING:** Students will be evaluated for their creativity and practical implementation of the problem. Case study-based teaching learning and Program specific requirements (15), Video based seminar/presentation/demonstration (25) adding upto 40 marks.

Scheme of Semester End Examination (SEE) for 100 marks: The question paper will have FIVE questions with internal choice from each unit. Each question will carry 20 marks. Student will have to answer one full question from each unit.

#### Rubric for CIE & SEE Theory courses RUBRIC for SEE RUBRIC for CIE SLNo Content Marks Q. No Contents Morks Quizzes - Q1 & Q2 Each unit consists of TWO questions of 20 Marks each. Answer FIVE full questions selecting ONE from each unit (1 to 5). Tests - T1 & T2 Experiential Learning - EL1 & EL2 1 & 2 Unit-1: Question 1 or 2 3 & 4 Unit-2: Question 3 or 4 20 **Total Marks** 100 5 & 6 Unit-3: Question 5 or 6 20 7 & 8 Unit-4: Question 7 or 8 20 9 & 10 Unit-5: Question 9 or 10 20

MVE., M. Tech. 2022 SCHEME Page 42 of 99



	SEMESTER: II				
Course Code	: 22MCS2C1T	Development of Modem SoCs for Wireless,	CIE Marks	:	100
Credits L-T-P	: 3- 0 - 0	Wireline and IOT Applications	SEE Marks	:	100
Hours	: 42 L	Elective C (Professional Elective)	SEE Durations	:	3 Hrs
Faculty Coordinator: Dr. S Ravishankar					
UNIT - I					9 Hrs

Algorithms forsingle carrier communications and Multicarrier Communication modems Algorithms for MIMO Applications, Single carrierChannel estimation for DSL, Wi-Fi and cellular standards

UNIT - II 9 Hrs

DSL standards for Transreceiver, Synchronization, Channel estimation, Mapping standards to Modem SoC hardware and firmware, DSL standards for Testing

UNIT - III 8 Hrs

802.11 standards for Transreceiver, Synchronization, Channel estimation, Mapping standards to Modem SoC hardware and firmware, 802.11 standards for Testing

UNIT - IV
tion Channel estimation Protocol Stacks Manning standards a

LTE standards for Transreceiver, Synchronization, Channel estimation, Protocol Stacks Mapping standards to Modem SoC hardware and firmware, LTE standards for Testing

UNIT - V 8 Hrs

Development Life Cycle for a Modem, Three case studies of SoCfor Modem Implementation. Scenarios for Mobility management in networks, Session initialization management and in-service monitoring in networks, IOT Applications

### **Course Outcomes:**

After going through this course the student will be able to:

11101 801118 011101	Abri dine de dire de
CO1:	Aquire the concepts of synchronization and channel estimation algorithms for DSL, WiFi and
	LTE.
CO2 :	Associate the standards sections to Training, Initialization and show time with in-service
	monitoring algorithms
CO3 :	Analyse typical SoC platforms in terms of their hardware and software capabilities to implement algorithms with task scheduling.
	implement algorithms with task scheduling.
CO4 :	Develop runtime code to evaluate performance of a training, Initialization and showtime on the
	typical SoCs.

### Reference Books

- 1. ITU-T TELECOMMUNICATION STANDARDIZATION SECTOR , "Asymmetric digital subscriber line transceivers 2 (ADSL2) G.992.3 , April 2009.
- 2. IEEE Standard for Information Technology Telecommunications and Information Exchange between Systems Local and Metropolitan Area Networks— Specific Requirements Part 11: Wireless LAN Medium Access Control (MAC) and Physical Layer (PHY) Specifications, IEEE Std 802.11<sup>TM</sup>-2020
- 3. European Telecommunications Standards Institute (ETSI), "5G; NR;Base Station (BS) radio transmission and reception (3GPP TS 38.104 version 16.4.0 Release 16)", July 2020
- 4. ADSL: Standards, Implementation, and Architecture, by Charles K. Summers CRC Press, CRC Press LLC, ISBN: 084939595x Pub Date: 06/21/99

### Scheme of Continuous Internal Evaluation (CIE): 20 + 40 + 40 = 100

**QUIZZES:** Quizzes will be conducted in online/offline mode. Two quizzes will be conducted & Each Quiz will be evaluated for 10 Marks. The sum of two quizzes will be the Final Quiz marks.

**TESTS:** Students will be evaluated in test, descriptive questions with different complexity levels (Revised Bloom's Taxonomy Levels: Remembering, Understanding, Applying, Analyzing, Evaluating, and Creating). Two tests will be conducted. Each test will be evaluated for 50 Marks, adding upto 100 Marks. Final test marks will be reduced to 40 Marks.

**EXPERIENTIAL LEARNING:** Students will be evaluated for their creativity and practical implementation of the problem. Case study-based teaching learning and Program specific requirements (15), Video based seminar/presentation/demonstration (25) adding upto 40 marks.

**Scheme of Semester End Examination (SEE) for 100 marks:** The question paper will have FIVE questions with internal choice from each unit. Each question will carry 20 marks. Student will have to answer one full question from each unit.

RUBRIC for CIE				RUBRIC for SEE			
SLNo	Content	Marks	Q. No	Contents	Merks		
1	Quizzes - Q1 & Q2	20	Each u	Each unit consists of TWO questions of 20 Marks each. Answer FIVE			
2	Tests - T1 & T2	40		full questions selecting ONE from each unit (1 to 5).			
3	Experiential Learning - EL1 & EL2	40	1 & 2	Unit-1: Question 1 or 2	20		
	Total Marks	100	3 & 4	Unit-2: Question 3 or 4	20		
			5 & 6	Unit-3: Question 5 or 6	20		
			7 & 8	Unit-4: Question 7 or 8	20		
			9 & 10	Unit-5: Question 9 or 10	20		





SEMESTER: II									
Course Code : 22M	VE2C2T	VLSI Memory Chip Design	CIE Marks	: 100					
Credits L-T-P : 3-0	- 0	VLSI Memory Chip Design	SEE Marks	: 100					
Hours : 42 L		Elective C (Professional Elective)	SEE Durations	: 3 Hrs					
Faculty Coordinator: Dr.Shylashree N									
UNIT - I									

An Introduction to Memory Chip Design: The Internal Organization of Memory Chips, Categories of Memory Chip, General Trends in DRAM Design and Technology, General Trends in SRAM Design and Technology. Non-Volatile Memory Design: Main Features of Non-Volatile Memories, Program, Erase, Distributions and Cycles, Read Mode Architecture, Write Mode Architecture, Erase Mode Architecture, Elements of Reliability, Influence of Temperature and Supply Voltage.

UNIT - II 9 Hrs

DRAM Circuits:Introduction, The catalog Specifications of the Standard DRAM, The Basic Configuration and Operation of the DRAM Chip, Fundamental Chip Technologies, The Multidivided Data Line and Word Line, Read and Relevant Circuits, Write and Relevant Circuits, Refresh-Relevant Circuits, Redundancy Techniques, On-Chip Testing Circuits.

UNIT - III 8 Hrs

Low-Power Memory Circuits:Introduction, Sources and Reduction of Power Dissipation in a RAM Subsystem, Sources of Power Dissipation in the RAM Chip, Low-Power DRAM Circuits, Low-Power SRAM Circuits. The Organization of the Memory Array:Introduction: EPROM Memories, Flash Memory Organization: The Sectors, An Array of Sectors, Other Types of Array.

UNIT - IV 8 Hrs

Program and Erase Algorithms:Memory Architecture from the Program-Erase Functionality Point of View, User Command to Program and Erase, Program Algorithm for Bi-Level Memories, Program Algorithm for Multilevel Memories, Erase Algorithm, Test Algorithms. Circuits Used in Program and Erase Operations:Introduction, Dual Voltage Devices, Charge Pumps, Different Types of Charge Pumps, High Voltage Limiter, Charge Pumps for Negative Voltages, Voltage Regulation Principles, Gate Voltage Regulation, Drain Voltage Regulation and Temperature Dependence.

UNIT - V 8 Hrs

Program and Erase Controller: FSM Controller, STD Cell Implementation of the FSM, PLA Implementation of the FSM, Microcontroller. Redundancy and Error Correction Codes: Redundancy, Redundancy & Read Path, Yield, UPROM Cells, The First Read After Power On Reset, Error Correction Codes.

### **Course Outcomes:**

After going through this course the student will be able to:

0 0 0
CO1: Aquire the knowledge about memory chip design and its technology
CO2 : Explore various design strategies to be followed for designing DRAM circuits
CO3: Design and optimize semiconductor memory cell for a given specification
CO4: Design memory array of a given size and measure various performance metrics.

### **Reference Books**

- 1. VLSI-Design of Non-Volatile Memories: G.Campardo, R.Micheloni and D.Novosel, 2007, Springer, ISBN-10:8181288076, ISBN-13 : 978-8181288073
- 2. VLSI Memory Chip Design, KiyooItoh, Soft cover reprint of hardcover 1st ed. 2001 edition, Springer, ISBN-10: 3642087361, ISBN-13: 978-3642087363
- 3. Embedded Memory Design for Multi-core and system on chip, Baker Mohammad, Softcover reprint of the original 1st ed. 2014 edition, Springer, ISBN-10: 1493948016, ISBN-13: 978-1493948017.
- 4. Cache and Memory Hierarchy Design: A Performance Directed Approach, StevenPrzyblylski, Morgan Kaufmann (30 June 1990), ISBN-10: 1558601368, ISBN-13: 978-1558601369.



**QUIZZES:** Quizzes will be conducted in online/offline mode. Two quizzes will be conducted & Each Quiz will be evaluated for 10 Marks. The sum of two quizzes will be the Final Quiz marks.

**TESTS:** Students will be evaluated in test, descriptive questions with different complexity levels (Revised Bloom's Taxonomy Levels: Remembering, Understanding, Applying, Analyzing, Evaluating, and Creating). Two tests will be conducted. Each test will be evaluated for 50 Marks, adding upto 100 Marks. Final test marks will be reduced to 40 Marks.

**EXPERIENTIAL LEARNING:** Students will be evaluated for their creativity and practical implementation of the problem. Case study-based teaching learning and Program specific requirements (15), Video based seminar/presentation/demonstration (25) adding upto 40 marks.

**Scheme of Semester End Examination (SEE) for 100 marks:** The question paper will have FIVE questions with internal choice from each unit. Each question will carry 20 marks. Student will have to answer one full question from each unit.

	RUBRIC for CIE			RUBRIC for SEE		
SLNo	Content	Marks	Q. No	Contents	Marks	
1	Quizzes - Q1 & Q2	20	Each unit consists of TWO questions of 20 Marks each. Answer FT			
2	Tests - T1 & T2	40	1110	full questions selecting ONE from each unit (1 to 5).		
3	Experiential Learning - EL1 & EL2	40	1 & 2	Unit-1: Question 1 or 2	20	
	Total Mari	cs 100	3 & 4	Unit-2: Question 3 or 4	20	
			5 & 6	Unit-3: Question 5 or 6	20	
			7 & 8	Unit-4: Question 7 or 8	20	
			9 & 10	Unit-5: Question 9 or 10	20	

MVE., M. Tech. 2022 SCHEME Page 46 of 99



SEMESTER: II									
Course Code	:	22MVE2C3T	Robotics and Industrial Automation	CIE Marks	:	100			
Credits L-T-P	:	3-0-0	Robotics and industrial Automation	SEE Marks	:	100			
Hours	:	42 L	Elective C (Professional Elective)	SEE Durations	:	3 Hrs			
Facu	Faculty Coordinator: Dr. Abhay Deshpande								
IINIT - I									

Introduction: Automation and Robotics, Historical Development, Definitions, Basic Structureof Robots, Robot Anatomy, Complete Classification of Robots, Fundamentals about Robot Technology, Factors related to use Robot Performance, Basic Robot Configurations and their Relative Merits and Demerits, the Wrist & Gripper Subassemblies. Kinematics of Robot Manipulator: Introduction, General Mathematical Preliminaries on Vectors & Matrices, Direct Kinematics problem, Geometry Based Direct kinematics problem, Co-ordinate and vector transformation using matrices, Rotation matrix, Inverse Transformations, Problems.

UNIT - II 9 Hrs

Trajectory Planning: – Introduction, Trajectory Interpolators, Basic Structure of TrajectoryInterpolators, Cubic Joint Trajectories. General Design Consideration on Trajectories:- 4-3-4 & 3-5-3 Trajectories. (SLE: Admissible Motion Trajectories) Dynamics of Robotic Manipulators: Introduction,. Preliminary Definitions, GeneralizedRobotic Coordinates, Jacobian for a Two link Manipulator, Euler Equations, TheLagrangian Equations of motion.

UNIT - III 8 Hrs

Robot Sensing & Vision: Various Sensors and their Classification, Use of Sensors and SensorBased System in Robotics, Machine Vision System, Description, Sensing, Digitizing, Image Processing and Analysis and Application of Machine Vision System, Robotic Assembly Sensors and Intelligent Sensors. Industrial Applications: Objectives, Automation in Manufacturing, Robot Application inIndustry, Task Programming, Robot Intelligence and Task Planning, Modern Robots, Future Application and Challenges and Case Studies. (SLE: Goals of AI Research, AI Techniques)

UNIT - IV 8 Hrs

Modeling and control: Kinematic modeling of multi-link flexible robots, Dynamics and control of flexible link manipulators. Overview of PLC Hardware, numeric data handling, system addressing, and programming software. Robot Manipulator Control Using PLC with Position Based and Image Based Algorithm. Case Study.

UNIT - V 8 Hrs

Programmable Digital Signal Processor Introduction, Evaluation and important features of programmable VLSI-DSP processor, application of VLSI-DSP processor in the field of Wireless Communication, Multimedia Signal Processing etc.

### **Course Outcomes:**

After going through this course the student will be able to:

CO1	: Analyze the process Modeling hierarchies, theoretical and empirical models.				
CO2	: Apply different Feedback & feed forward control techniques for theoretical and empirical				
models.					
CO3	: Comprehend the Decoupling controller, Instrumentation for process monitoring and				
	preparation of P&I diagrams				
CO4	: Develop Statistical process control, supervisory control, direct digital control, distributed				
	control, PC based automation.				

### **Reference Books**

- 1. Fu, Lee and Gonzalez, "Robotics, control vision and intelligence". McGraw Hill International, 2007,2nd edition, ISBN: 978-0071004213.
- 2. John J. Craig, "Introduction to Robotics"- Addison Wesley Publishing, 2010, 3rd edition, ISBN: 978-0201543612
- 3. Ghosal A, "Fundamental concepts and Analysis", Oxford University Press2008, 2nd edition, ISBN: 978-0195673913
- 4. Sebastian Thrun, "Probabilistic Robotics", The MIT Press, 2005, 2nd edition, ISBN:978-0262201629

**QUIZZES:** Quizzes will be conducted in online/offline mode. Two quizzes will be conducted & Each Quiz will be evaluated for 10 Marks. The sum of two quizzes will be the Final Quiz marks.

**TESTS:** Students will be evaluated in test, descriptive questions with different complexity levels (Revised Bloom's Taxonomy Levels: Remembering, Understanding, Applying, Analyzing, Evaluating, and Creating). Two tests will be conducted. Each test will be evaluated for 50 Marks, adding upto 100 Marks. Final test marks will be reduced to 40 Marks.

**EXPERIENTIAL LEARNING:** Students will be evaluated for their creativity and practical implementation of the problem. Case study-based teaching learning and Program specific requirements (15), Video based seminar/presentation/demonstration (25) adding upto 40 marks.

**Scheme of Semester End Examination (SEE) for 100 marks:** The question paper will have FIVE questions with internal choice from each unit. Each question will carry 20 marks. Student will have to answer one full question from each unit.

Rubric f	or (	CIE	&	SEE	Theory	courses

RUBRIC for CIE				RUBRIC for SEE			
SLNo	Content	Marks	Q. No	Contents	Marks		
1	Quizzes - Q1 & Q2	20	Each u	nit consists of TWO questions of 20 Marks each. Answ	ver FIVE		
2	Tests - T1 & T2	40		full questions selecting ONE from each unit (1 to 5).			
3	Experiential Learning - EL1 & EL2	40	1 & 2	Unit-1: Question 1 or 2	20		
	Total Marks	100	3 & 4	Unit-2: Question 3 or 4	20		
			5 & 6	Unit-3: Question 5 or 6	20		
			7 & 8	Unit-4: Question 7 or 8	20		
			9 & 10	Unit-5: Question 9 or 10	20		
				Total Marks	100		



SEMESTER: II									
Course Code	: 22MVE2C4T	Automotive Electronics	CIE Marks	:	100				
Credits L-T-P : 3- 0 - 0		Automotive Electronics	SEE Marks	:	100				
Hours	: 42 L	Elective C (Professional Elective)	SEE Durations	:	3 Hrs				
Faculty Coordinator: Dr. Usha Rani K R									
UNIT - I									

Fundamentals of Automotive: Evolution and Use of Electronics in Automotive, Automotive Systems, The Engine, Engine Control, Internal Combustion Engines, Spark Ignition Engines and Alternative Engines. Ignition System, Ignition Timing, Drivetrain, Suspensions, Brakes and Steering Systems. Basics of electronic engine control: Motivation for Electronic Engine Control, Concept of an Electronic Engine control system, Definition of General terms, Definition of Engine performance terms, Engine mapping, Effect of Air/Fuel ratio, spark timing and EGR on performance, Control Strategy, Electronic Fuel control system, Analysis of intake manifold pressure, Electronic Ignition.

UNIT - II 9 Hrs

Automotive Sensors and Actuators: Automotive Control System Applications of Sensors and Actuators, Sensors: Air Flow Sensor, Engine Crankshaft Angular Position Sensor, Throttle Angle Sensor, Temperature Sensor, Sensors for Feedback Control, Sensors for Driver Assistance System: Radar, Lidar, Video Technology. Actuators: Solenoids, Piezo Electric Force Generators, Fluid mechanical Actuators, Electric Motors and Switches.

UNIT - III 8 Hrs

Digital Engine Control Systems: Digital Engine control features, Control modes for fuel Control (Seven Modes), EGR Control, Electronic Ignition Control - Closed Loop Ignition timing, Spark Advance Correction Scheme, Integrated Engine Control System. Vehicle Motion Control: Typical Cruise Control System, Digital Cruise Control System, Digital Speed Sensor, Throttle Actuator, Digital Cruise Control configuration, Cruise Control Electronics (Digital only), Antilock Brake System (ABS), Electronic Suspension System, Electronic Steering Control.

UNIT - IV 8 Hrs

Automotive Communication Systems: Automotive networking: Bus systems, Technical principles, network topology. Buses in motor vehicles: CAN, Flex Ray, LIN, Ethernet, IP, PSI5, MOST, D2B and DSI. Automotive Embedded Software Development Fundamentals of Software and software development lifecycles. Overview of AUTOSAR methodology and principles of AUTOSAR Architecture. Introduction Internet of Vehicles, V2V.

UNIT - V 8 Hrs

Diagnostics and Safety in Automotive: Timing Light, Engine Analyzer, Electronic Control System Diagnostics: Onboard diagnostics, Off-board diagnostics, Expert Systems, Occupant Protection Systems – Accelerometer based Air Bag systems, Case study on ON-BOARD, OFF-BOARD diagnostics. Battery- types and maintenance, Alternators in vehicles, Starting motor systems, Electrical circuits and wiring in vehicles, vehicle network and communication buses – Digital engine control systems, Introduction to automotive controllers, On-Board Diagnostics (OBD). Introduction to electric vehicles. Experiential Learning Topics: Advances in Automotive Electronic Systems: Alternative Fuel Engines, Electric and Hybrid vehicles, Fuel cell powered cars, Collision Avoidance Radar warning Systems, Navigation: Navigation Sensors, Radio Navigation, dead reckoning navigation, Video based driver assistance systems, Night vision Systems.

### **Course Outcomes:**

After going through this course the student will be able to:

	antor going through this course the student will be used to:									
CO1	:	Acquire the knowledge of automotive domain fundamentals, need of Electronics and								
		communication interfaces in Automotive systems.								
CO2	:	Apply various types of sensors, actuators and Motion Control techniques in Automotive								
		systems								
CO3	:	Analyze digital engine control systems and Embedded Software's and ECU's used in								
		automotive systems.								
CO4	:	Evaluate the concepts of Diagnostics, safety and advances in Automotive electronic Systems.								
	_									

### **Reference Books**

1. Bosch, "Automotive Electrics and Automotive Electronics. System and components, Networking and Hybrid drive", Fifth edition, Springer view 2014

MVE., M. Tech. 2022 SCHEME Page 49 of 99



- 2. Understanding Automotive Electronics, Williams. B. Ribbens, 6th Edition, 2003, Elsevier science, Newness publication, ISBN-9780080481494.
- 3. NajamuzZaman, "Automotive Electronics Design Fundamental" first edition, Springer 2015.
- 4. Hillier's, "Fundamentals of Motor Vehicle Technology on Chassis and Body Electronics", Fifth Edition, Nelson Thrones, 2007

**QUIZZES:** Quizzes will be conducted in online/offline mode. Two quizzes will be conducted & Each Quiz will be evaluated for 10 Marks. The sum of two quizzes will be the Final Quiz marks.

**TESTS:** Students will be evaluated in test, descriptive questions with different complexity levels (Revised Bloom's Taxonomy Levels: Remembering, Understanding, Applying, Analyzing, Evaluating, and Creating). Two tests will be conducted. Each test will be evaluated for 50 Marks, adding upto 100 Marks. Final test marks will be reduced to 40 Marks.

**EXPERIENTIAL LEARNING:** Students will be evaluated for their creativity and practical implementation of the problem. Case study-based teaching learning and Program specific requirements (15), Video based seminar/presentation/demonstration (25) adding upto 40 marks.

**Scheme of Semester End Examination (SEE) for 100 marks:** The question paper will have FIVE questions with internal choice from each unit. Each question will carry 20 marks. Student will have to answer one full question from each unit.

### Rubric for CIE & SEE Theory courses

RUBRIC for CIE				RUBRIC for SEE			
SLNo	Content	Marks	Q. No	Contents		Marks	
1	Quizzes - Q1 & Q2	20	Each u	nit consists of T <mark>WO q</mark> uestions of 20 Mar	rks each. Answ	er FIVE	
2	Tests - T1 & T2	40		full questions s <mark>electin</mark> g ONE from each	n unit (1 to 5).		
3	Experiential Learning - EL1 & EL2	40	1 & 2	Unit-1: Question 1 or 2		20	
	Total Marl	s 100	3 & 4	Unit-2: Question 3 or 4		20	
			5 & 6	Unit-3: Question 5 or 6		20	
			7 & 8	Unit-4: Question 7 or 8		20	
			9 & 10	Unit-5: Question 9 or 10		20	
					Total Marks	100	

MVE., M. Tech. 2022 SCHEME Page 50 of 99

### RV College of Engineering®

Semester: II									
PHYSICAL DESIGN									
Course Code	:	22MVE2C5T		CIE	:	100 Marks			
Credits: L:T:P	:	3:0:0		SEE	:	100 Marks			
Total Hours	:	42 L		SEE Duration	:	03 Hours			

Unit-I	10 Hrs
--------	--------

#### Introduction

Review of Combinational & Sequential Logic circuit, VLSI design Flow, Verilog/VHDL basics, CMOS circuit and layout design, CMOS logic gate design, Basic physical design of simple gates, CMOS logic structures.

### Sequential Logic Synthesis

Introduction, Basics of FSM concept, Describe logic synthesis process, Explain procedure involved in logic synthesis of combinational and sequential circuits, Classify multilevel logic synthesis and technology mapping, Clocking strategies.

Unit – II 08 Hrs

### Floorplan

Technology File, Circuit Description, Design Constraints, Design Planning, Power Planning, Macro Placement, Design of Floorplan

### **Placement**

Global Placement, Detail Placement.

Unit -III 08 Hrs

#### Routing

Global Routing, Detail Routing, Clock tree synthesis, Power Analysis.

#### **RC Extraction**

Resistance extraction, Capacitance extraction, Inductance and impedance (RLC) extraction.

Unit -IV 08 Hrs

UPF fundamentals, concepts of Logic Equivalence Check (LEC) and Design Low Power Checks (CLP).

# **Static Timing Analysis**

Foundry Library; Liberty format, Gates: Propagation Delays, Flops: Propagation Delay, Setup time, hold Time, contamination delay, Recovery time, Removal time, Clock frequency, Jitter, Skew(source & network latency), Timing Paths, Multi-input path, Clock Budget, Multi-Clock, Multi-Cycle Path, False Path, Retiming

Unit -V 08 Hrs

### **Physical Verification**

Study of CMOS Technologies, DRC and Manufacturing Issues, Basic physical design of simple gates, combinational and sequential circuits DRC, LVS, Study of Antenna Rules, Layer Density Rules, Resolution Enhancement Rules.

# **Design For Testing**

Introduction to Digital Testing - Fault modelling, Fault Simulation, Testing for Single stuck faults, Design for Testability (DFT), Scan based designs - Compression Techniques, Built-In - Self-Test (BIST), Boundary Scan Test (IEEE 1149.1)

### Physical Design Value Added Lab:

- 1. Write register transfer logic level code using Verilog for combinational and sequential digital systems
- 2. Analyse combinational and sequential logic circuits by simulating.
- 3. Write Constraints and Perform logic synthesis of Verilog logic designs.
- 4. Generate the synthesized netlist and analyse critical path delay, area, power, and performance of the digital system.
- 5. Perform Low Power checks (CLP) & Logic Equivalence Checks (LEC) using the design (RTL/Netlist)
- 6. Perform physical design flow: Use floorplan, placement, clock tree synthesis and routing steps.
- 7. Back annotation: Extract resistance, capacitance, inductance and simulate the design.

# RV College of Engineering®

- 8. Static timing analysis checks: Setup/Hold/Max\_Transition/Max\_Cap/Noise/Cross Talk/Min\_Pulse\_Width
- 9. Physical Verification checks: DRC/ERC/SOFT/LVS/ANTENNA/DENSITY
- 10. Design For Test: Scan Insertion, ATPG, MBIST, BSCAN implementation and verification

Course	Course Outcomes: After completing the course, the students will be able to						
CO1:	Explain the principles of physical design, including floor planning, placement, and routing, which are essential for creating efficient and reliable integrated circuits.						
CO2:	Analyse physical design problems and employ appropriate automation algorithms for partitioning, floor planning, placement, and routing.						
CO3:	Perform clock tree synthesis, power optimization, and low-power design, which are essential for designing complex integrated circuits.						
CO4:	Apply the various techniques used to verify the correctness of the physical design, including design rule checking (DRC), layout versus schematic (LVS) checks, and electrical rule checking (ERC) and scan chain insertion.						

Refe	Reference Books						
Physical Design Essentials: An ASIC Design Implementation Perspective, Kholast Edition, Springer, ISBN-10: 44194219X, ISBN-13: 978-1441942197.							
2.	Static Timing Analysis for Nanometer Designs, J. Bhashkar and Rakesh Chadha, 2009 <sup>th</sup> Edition, Springer-Verlag New York Inc, ISBN-10:0387938192, ISBN-13:978-0387938196.						
3.	CMOS Digital Integrated Circuits Analysis and Design, Sung-Mo Kang and Yusuf Leblebici, 41st Edition, December 2002, McGraw-Hill Higher Education, ISBN-10: 9780071243421 ISBN-13: 978-0071243421.						
4.	Digital Systems Testing and Testable Design, M. Abramovici, M. A. Breuer, and A. D. Friedman, Computer Science Press, 1990, ISBN: 0-7167-8179-4.						

### Scheme of Continuous Internal Evaluation (CIE): 20 + 40 + 40 = 100

**QUIZZES:** Quizzes will be conducted in online/offline mode. Two quizzes will be conducted & Each Quiz will be evaluated for 10 Marks. The sum of two quizzes will be the Final Quiz marks.

**TESTS:** Students will be evaluated in test, descriptive questions with different complexity levels (Revised Bloom's Taxonomy Levels: Remembering, Understanding, Applying, Analyzing, Evaluating, and Creating). Two tests will be conducted. Each test will be evaluated for 50 Marks, adding up to 100 Marks. Final test marks will be reduced to 40 Marks.

**EXPERIENTIAL LEARNING:** Students will be evaluated for their creativity and practical implementation of the problem. Case study-based teaching learning and Program specific requirements (15), Video based seminar/presentation/demonstration (25) adding up to 40 marks.

**Scheme of Semester End Examination (SEE)** for 100 marks: The question paper will have FIVE questions with internal choice from each unit. Each question will carry 20 marks. Student will have to answer one full question from each unit.

# RV College of Engineering®

	RUBRIC for CIE		RUBRIC for SEE		
SLNo	Content	Marks	Q. No	Contents	Morks
1	Quizzes - Q1 & Q2	20	Each u	nit consists of TWO questions of 20 Marks each. Answ	er FIVE
2	Tests - T1 & T2	40		full questions selecting ONE from each unit (1 to 5).	
3	Experiential Learning - EL1 & EL2	40	1 & 2	Unit-1: Question 1 or 2	20
	Total Marks	100	3 & 4	Unit-2: Question 3 or 4	20
			5 & 6	Unit-3: Question 5 or 6	20
			7 & 8	Unit-4: Question 7 or 8	20
			9 & 10	Unit-5: Question 9 or 10	20
				Total Marks	100



7,000,000						
	SEMESTER: II					
Course Code	:	22BT2D01T	BIOINSPIRED ENGINEERING CIE Marks		:	100
Credits L-T-P	:	3-0-0	SEE Marks		:	100
Hours	:	42L	Elective D (Global Elective) SEE Duratio	ns	:	3 Hr
Faculty Coordinator: Dr Nagashree Rao and Dr Ashwani Sharma						

UNIT - I 8 Hrs

Introduction to Bio-inspired Engineering: Macromolecules, Stem cells; types and applications. Synthetic Biology; Bottom-up' and 'top-down' engineering approaches. Synthetic/ artificial life. Biological Clock, Genetic Algorithms.

UNIT - II 9 Hrs

Principles of bioinspired materials: Biological and synthetic materials, Self-assembly, hierarchy and evolution. Biopolymers, Bio-steel, Bio-composites, multi-functional biological materials. Thermal Properties. Antireflection and photo-thermal biomaterials, Microfluidics in biology, Invasive and non-invasive thermal detection inspired by skin

UNIT - III 9 Hrs

Lessons from Nature:Bioinspired Materials and mechanism: Firefly-Bioluminescence, Cockleburs –Velcro, Lotus leaf - Self-cleaning materials, Gecko - Gecko tape, Whale fins - Turbine blades, Box Fish / Bone - Bionic car, Shark skin - Friction reducing swim suits, Kingfisher beak - Bullet train, Coral - Calera cement, Forest floor / Ecosystem functioning - Flooring tiles, Morpho butterfly- Structural color, Namib beetle- Water collecting, Termite mound passive cooling, Birds/Insects-flights/ aerodynamics, Mosquito inspired micro needle.

UNIT - IV 8 Hrs

Biomedical Inspiration-Concept and applications: Organ system- Circulatory- artificial blood, artificial heart, pacemaker. Respiratory- artificial lungs. Excretory- Artificial kidney and skin. Artificial Support and replacement of human organs: artificial liver and pancreas. Total joint replacements- artificial limbs. Visual prosthesis -artificial eye/ bionic eye.

UNIT - V 8 Hrs

Biomimetics: Inventions in nature for Human Innovation: Photosynthesis and Photovoltaic cells, Bionic/Artificial leaf. Bio-ink and 3D-Bioprinting. Cellular automata. Biosensors: Artificial tongue and nose. Biomimetic echolation. Insect foot adaptations for adhesion. Thermal insulation and storage materials. Bees and Honeycomb Structure. Artificial Intelligence, Neural Networking and bio-robotics.

#### Course Outcomes:

After going through this course the student will be able to:

7 22 20 20 20 20 20 20 20 20 20 20 20 20	agir time course the buddent will be done to.
CO1 :	Elucidate the concepts and phenomenon of natural processes
CO2 :	Apply the basic principles for design and development of bioinspired structures
CO3:	Analyse and append the concept of bio-mimetics for diverse applications
CO4:	Designing technical solutions by utilization of bio-inspiration modules.

### Reference Books:

- 1. D. Floreano and C. Mattiussi, Bio-Inspired Artificial Intelligence: Theories, Methods and Technologies, 1st edition, MIT Press, 2008, ISBN: 9780262062718
- 2. Guang Yang, Lin Xiao, and Lallepak Lamboni. Bioinspired Materials Science and Engineering. 1st edition, John Wiley, 2018, ISBN: 978-1-119-3903362
- 3. M.A. Meyers and P.Y. Chen. Biological Materials, Bioinspired Materials, and Biomaterials, 1st edition, Cambridge University Press, 2014, ISBN 978-1-107-01045.
- 4. Tao Deng. Bioinspired Engineering of Thermal Materials, 1st edition, Wiley-VCH Press, 2018. ISBN: 978-3-527-33834-4.

# Scheme of Continuous Internal Evaluation (CIE): 20 + 40 + 40 = 100

**QUIZZES:** Quizzes will be conducted in online/offline mode. Two quizzes will be conducted & Each Quiz will be evaluated for 10 Marks. The sum of two quizzes will be the Final Quiz marks.

**TESTS:** Students will be evaluated in test, descriptive questions with different complexity levels (Revised Bloom's Taxonomy Levels: Remembering, Understanding, Applying, Analyzing, Evaluating, and Creating). Two tests will be conducted. Each test will be evaluated for 50 Marks, adding upto 100 marks. Final test marks will be reduced to 40 Marks.

**EXPERIENTIAL LEARNING:** Students will be evaluated for their creativity and practical implementation of the problem. Case study-based teaching learning and Program specific requirements (15), Video based seminar/presentation/demonstration (25) adding upto 40 marks.

**Scheme of Semester End Examination (SEE) for 100 marks:** The question paper will have FIVE questions with internal choice from each unit. Each question will carry 20 marks. Student will have to answer one full question from each unit.

MVE., M. Tech. 2022 SCHEME Page 53 of 99

	RUBRIC for CIE			RUBRIC for SEE	
SLNo	Content	Marks	Q. No	Contents	Marks
1	Quizzes - Q1 & Q2	20	Each u	nit consists of TWO questions of 20 Marks each. Answ	ver FIVE
2	Tests - T1 & T2	40		full questions selecting ONE from each unit (1 to 5).	
3	Experiential Learning - EL1 & EL2	40	1 & 2	Unit-1: Question 1 or 2	20
	Total Marks	100	3 & 4	Unit-2: Question 3 or 4	20
			5 & 6	Unit-3: Question 5 or 6	20
			7 & 8	Unit-4: Question 7 or 8	20
			9 & 10	Unit-5: Question 9 or 10	20



8 Hrs

8 Hrs



		SEMESTER: II				
Course Code : 22BT2	2D02T	HEALTH INFORMATICS	CIE Marks : 100			
Credits L-T-P: 3-0-0		HEALIH INFORMATICS	SEE Marks : 100			
Hours : 42L		Elective D (Global Elective)	SEE Durations : 3 Hrs			
Faculty Coordinator: Dr A H Manianatha Reddy						

Introduction, Healthcare data, information and knowledge: Data types, data conversion, clinical data warehouse, data

analytics, challenges, role of informatics in analytics, future trends UNIT - II

UNIT - I

Electronic health records: Introduction, scope for the e health records, challenges, examples, logical steps to selecting and implementing EHR

UNIT - III

Data standards and medical coding: Introduction, medical content standards, termonology standards, transport standards, medical coding and reimbursement, future trends,

> **UNIT - IV** 9 Hrs

Healthcare Enterprise: Overview of Health Informatics: Introduction, Key players in HI, organizations involved, barriers, programs, organizations and career, HI Resoruces

> UNIT - V 9 Hrs

Health Information privacy and security: Introduction, basic security principles, authentication and identity management, data security in the cloud and client/server management

#### Course Outcomes:

After going through this course the student will be able to:

CO1	:	Understand the basic principles of Health informatics
CO2	:	Data capture to data transformation and to analysis
CO3	:	Creation of E health records, identify the challenges
CO4	:	Improvise the significant factors as per the spatio-temporal requirements

#### Reference Books:

- 1. Robert E. Hoyt Ann K. Yoshihashi, Health Informatics, Practical guide for Healthcare and Information Technology Professionals, 6th edition, Informatics Education, 2014, ISBN: 978-0-9887529-2-4
- 2. Kathryn J. Hannah Marion J. Ball, Health Informatics, Springer Series edition, Springer, 2005, ISBN: 1-85233-826-1
- 3. William R Hersh, Health Informatics, a Practical guide, 8th edition. 2022, ISBN 978-1-387-85475-2
- 4. Pentti Nieminen. Medical informatics and data analysis 1st edition, MDPI AG, 2021, ISBN-13: 978-3036500980

### Scheme of Continuous Internal Evaluation (CIE): 20 + 40 + 40 = 100

QUIZZES: Quizzes will be conducted in online/offline mode. Two quizzes will be conducted & Each Quiz will be evaluated for 10 Marks. The sum of two guizzes will be the Final Quiz marks.

**TESTS:** Students will be evaluated in test, descriptive questions with different complexity levels (Revised Bloom's Taxonomy Levels: Remembering, Understanding, Applying, Analyzing, Evaluating, and Creating). Two tests will be conducted. Each test will be evaluated for 50 Marks, adding upto 100 marks. Final test marks will be reduced to 40 Marks.

**EXPERIENTIAL LEARNING:** Students will be evaluated for their creativity and practical implementation of the problem. Case study-based teaching learning and Program specific requirements (15), Video based seminar/presentation/demonstration (25) adding upto 40 marks.

Scheme of Semester End Examination (SEE) for 100 marks: The question paper will have FIVE questions with internal choice from each unit. Each question will carry 20 marks. Student will have to answer one full question from each unit.

**2022 SCHEME** MVE., M. Tech. Page 55 of 99

	RUBRIC for CIE			RUBRIC for SEE	
SLNo	Content	Marks	Q. No	Contents	Marks
1	Quizzes - Q1 & Q2	20	Each u	nit consists of TWO questions of 20 Marks each. Answ	ver FIVE
2	Tests - T1 & T2	40		full questions selecting ONE from each unit (1 to 5).	
3	Experiential Learning - EL1 & EL2	40	1 & 2	Unit-1: Question 1 or 2	20
	Total Marks	100	3 & 4	Unit-2: Question 3 or 4	20
			5 & 6	Unit-3: Question 5 or 6	20
			7 & 8	Unit-4: Question 7 or 8	20
			9 & 10	Unit-5: Question 9 or 10	20





2011/2/22/2000								
	SEMESTER: II							
Course Code	: 22CS2D03T	BUSINESS ANALYTICS CIE Marks	:	100				
Credits L-T-P	: 3-0-0	SEE Marks	:	100				
Hours	: 42L	Elective D (Global Elective) SEE Durations	:	3 Hrs				
Facı	Faculty Coordinator: Dr. Azra Nasreen and Dr. Badarinath K							

UNIT - I 9 Hrs

Overview of Business analytics, Scope of Business analytics, Business Analytics Process, Relationship of Business Analytics Process and organization, competitive advantages of Business Analytics. Statistical Tools: Statistical Notation, Descriptive Statistical methods, Review of probability distribution and data modelling.

UNIT - II 9 Hrs

Trendiness and Regression Analysis Modelling Relationships and Trends in Data, simple Linear Regression. Important Resources, Business Analytics Personnel, Data and models for Business analytics, problem solving, Visualizing and Exploring Data, Business Analytics Technology.

UNIT - III 8 Hrs

Organization Structures of Business analytics Team management, Management Issues, Designing Information Policy, Outsourcing, Ensuring Data Quality, Measuring contribution of Business analytics, Managing Changes. Descriptive Analytics, Predictive Analytics, Predictive Modelling, Predictive analytics analysis.

UNIT - IV 8 Hrs

Forecasting Techniques Qualitative and Judgmental Forecasting, Statistical Forecasting Models, Forecasting Models for Stationary Time Series, Forecasting Models for Time Series with a Linear Trend, Forecasting Time Series with Seasonality, Regression Forecasting with Casual Variables, Selecting Appropriate Forecasting Models.

UNIT - V 8 Hrs

Decision Analysis Formulating Decision Problems, Decision Strategies with and without Outcome, Probabilities, Decision Trees, The Value of Information, Utility and Decision Making.

#### **Course Outcomes:**

### After going through this course the student will be able to:

L		
	CO1	: Apply the concepts and methods of business analytics to solve business problems
Ī	CO2	: Analyse, model and solve decision problems in different settings
Ī	CO3	: Interpret results/solutions and identify appropriate courses of action for a given business scenario
Ī	CO4	: Demonstrate skills like investigation, effective communication, working in team/Individual and following
		ethical practices by implementing solutions to decision making problems

#### Reference Books:

- 1. Business analytics Principles, Concepts, and Applications FT Press Analytics, Marc J. Schniederjans, Dara G. Schniederjans, Christopher M. Starkey, 1st Edition, 2014, ISBN-13: 978-0133989403, ISBN-10: 0133989402
- 2. The Value of Business Analytics: Identifying the Path to Profitability, Evan Stubs , John Wiley & Sons, |DOI:10.1002/9781118983881,1st Edition 2014, ISBN:978111898388
- 3. Business Analytics, James Evans, Pearsons Education 2nd Edition, ISBN-13: 978-0321997821 ISBN-10: 0321997824
- 4. Predictive Business Analytics Forward Looking Capabilities to Improve Business, Gary Cokins and Lawrence Maisel, Wiley; 1st Edition, 2013, ISBN: 978-1-118-17556-9.

### Scheme of Continuous Internal Evaluation (CIE): 20 + 40 + 40 = 100

**QUIZZES:** Quizzes will be conducted in online/offline mode. Two quizzes will be conducted & Each Quiz will be evaluated for 10 Marks. The sum of two quizzes will be the Final Quiz marks.

**TESTS:** Students will be evaluated in test, descriptive questions with different complexity levels (Revised Bloom's Taxonomy Levels: Remembering, Understanding, Applying, Analyzing, Evaluating, and Creating). Two tests will be conducted. Each test will be evaluated for 50 Marks, adding upto 100 marks. Final test marks will be reduced to 40 Marks.

**EXPERIENTIAL LEARNING:** Students will be evaluated for their creativity and practical implementation of the problem. Case study-based teaching learning and Program specific requirements (15), Video based seminar/presentation/demonstration (25) adding upto 40 marks.

**Scheme of Semester End Examination (SEE) for 100 marks:** The question paper will have FIVE questions with internal choice from each unit. Each question will carry 20 marks. Student will have to answer one full question from each unit.

MVE., M. Tech. 2022 SCHEME Page 57 of 99

RUBRIC for CIE				RUBRIC for SEE				
SLNo	Content	Marks	Q. No	Contents	Marks			
1	Quizzes - Q1 & Q2	20	Each u	nit consists of TWO questions of 20 Marks each. Answ	ver FIVE			
2	Tests - T1 & T2	40		full questions selecting ONE from each unit (1 to 5).				
3	Experiential Learning - EL1 & EL2	40	1 & 2	Unit-1: Question 1 or 2	20			
	Total Marks	100	3 & 4	Unit-2: Question 3 or 4	20			
			5 & 6	Unit-3: Question 5 or 6	20			
			7 & 8	Unit-4: Question 7 or 8	20			
			9 & 10	Unit-5: Question 9 or 10	20			





	SEMESTER: II							
Course Code	: 22CV2D04T	INDUSTRIAL AND OCCUPATIONAL HEALTH AND SAFETY	CIE Marks :		100			
Credits L-T-P	: 3-0-0		SEE Marks	:	100			
Hours	: 42L	Elective D (Global Elective)	SEE Durations	:	3 Hrs			
Facu	alty Coordinato	: Dr.V.AnanthaRam						

UNIT - I 08Hrs

Industrial safety: Accident, causes, types, results and control, mechanical and electrical hazards, types, causes and preventive steps/procedure, describe salient points of factories act 1948 for health and safety, wash rooms, drinking water layouts, light, cleanliness, fire, guarding, pressure vessels, etc, Safety color codes. Fire prevention and fire fighting, equipment and methods.

UNIT - II 09Hrs

Occupational health and safety: Introduction, Health, Occupational health: definition, Interaction between work and health, Health hazards, workplace, economy and sustainable development, Work as a factor in health promotion. Health protection and promotion Activities in the workplace: National governments, Management, Workers, Workers' representatives and unions, Communities, Occupational health professionals. Potential health hazards: Air contaminants, Chemical hazards, Biological hazards, Physical hazards, Ergonomic hazards, Psychosocial factors, Evaluation of health hazards: Exposure measurement techniques, Interpretation of findings recommended exposure limits. Controlling hazards: Engineering controls, Work practice controls, Administrative controls. Occupational diseases: Definition, Characteristics of occupational diseases, Prevention of occupational diseases.

UNIT - III 09Hrs

Hazardous Materials characteristics and effects on health: Introduction, Chemical Agents, Organic Liquids, Gases, Metals and Metallic Compounds, Particulates and Fibers, Alkalies and Oxidizers, General Manufacturing Materials, Chemical Substitutes, Allergens, Carcinogens, Mutagens, Reproductive Hazards, Sensitizers and Teratogens, Recommended Chemical Exposure Limits. Physical Agents, Noise and Vibration, Temperature and Pressure, Carcinogenicity, Mutagenicity and Teratogenicity. Ergonomic Stresses: Stress-Related Health Incidents, Eyestrain, Repetitive Motion, Lower Back Pain, Video Display Terminals.

UNIT - IV 08 Hrs

Wear and Corrosion and their prevention: Wear- types, causes, effects, wear reduction methods, lubricants-types and applications, Lubrication methods, general sketch, working and applications, i. Screw down grease cup, ii. Pressure grease gun, iii. Splash lubrication, iv. Gravity lubrication, v. Wick feed lubrication vi. Side feed lubrication, vii. Ring lubrication, Definition, principle and factors affecting the corrosion. Types of corrosion, corrosion prevention methods.

UNIT - V 08 Hrs

Periodic and preventive maintenance: Periodic inspection-concept and need, degreasing, cleaning and repairing schemes, overhauling of mechanical components, over hauling of electrical motor, common troubles and remedies of electric motor, repair complexities and its use, definition, need, steps and advantages of preventive maintenance. Steps/procedure for periodic and preventive maintenance of: I. Machine tools, ii. Pumps, iii. Air compressors, iv. Diesel generating (DG) sets, Program and schedule of preventive maintenance of mechanical and electrical equipment, advantages of preventive maintenance. Repair cycle concept and importance.

#### **Course Outcomes:**

### After going through this course the student will be able to:

CO1	:	Explain the Industrial and Occupational health and safety and its importance.
CO2	:	Demonstrate the exposure of different materials, occupational environment to which the employee can
		expose in the industries.
CO3	:	Characterize the different type materials, with respect to safety and health hazards of it.
CO4	:	Analyze the different processes with regards to safety and health and the maintenance required in the
		industries to avoid accidents

#### Reference Books:

- 1.Maintenance Engineering Handbook, Higgins & Morrow, SBN 10: 0070432015 / ISBN 13: 9780070432017, Published by McGraw-Hill Education. Da Information Services.
- 2. H. P. Garg, Maintenance Engineering Principles, Practices & Management, 2009,S. Chand and Company, New Delhi, ISBN:9788121926447
- 3. Fundamental Principles of Occupational Health and Safety, Benjamin O. ALLI, Second edition, 2008 International Labour Office Geneva: ILO, ISBN 978-92-2-120454-1
- 4. Foundation Engineering Handbook, 2008, Winterkorn, Hans, Chapman & Hall London. ISBN:8788111925428.

MVE., M. Tech. 2022 SCHEME Page 59 of 99



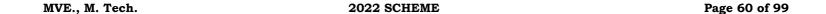
**QUIZZES:** Quizzes will be conducted in online/offline mode. Two quizzes will be conducted & Each Quiz will be evaluated for 10 Marks. The sum of two quizzes will be the Final Quiz marks.

**TESTS:** Students will be evaluated in test, descriptive questions with different complexity levels (Revised Bloom's Taxonomy Levels: Remembering, Understanding, Applying, Analyzing, Evaluating, and Creating). Two tests will be conducted. Each test will be evaluated for 50 Marks, adding upto 100 marks. Final test marks will be reduced to 40 Marks.

**EXPERIENTIAL LEARNING:** Students will be evaluated for their creativity and practical implementation of the problem. Case study-based teaching learning and Program specific requirements (15), Video based seminar/presentation/demonstration (25) adding upto 40 marks.

**Scheme of Semester End Examination (SEE) for 100 marks:** The question paper will have FIVE questions with internal choice from each unit. Each question will carry 20 marks. Student will have to answer one full question from each unit.

Rubric for CIE & SEE Theory courses							
	RUBRIC for CIE			RUBRIC for SEE			
SLNo	Content	Marks	Q. No	Contents	Marks		
1	Quizzes - Q1 & Q2	20	Each u	nit consists of TWO questions of 20 Marks each. Answ	er FIVE		
2	2 Tests - T1 & T2 40 full questions selecting ONE from each unit (1 to 5).						
3	Experiential Learning - EL1 & EL2	40	1 & 2	Unit-1: Question 1 or 2	20		
	Total Marks	100	3 & 4	Unit-2: Question 3 or 4	20		
			5 & 6	Unit-3: Question 5 or 6	20		
			7 & 8	Unit-4: Question 7 or 8	20		
			9 & 10	Unit-5: Question 9 or 10	20		
				Total Marks	100		





SEMESTER: II										
Course Code	:	22CV2D05T	INTELLIGENT TRANSPORTATION SYSTEMS	CIE Marks	:	100				
Credits L-T-P	:	3-0-0	INTELLIGENT TRANSPORTATION SISTEMS	SEE Marks :						
Hours	:	42L	Elective D (Global Elective)	SEE Durations	:	3 Hrs				
Faculty Coordinator			Dr Sunil S	•						

UNIT - I 8 Hrs

Introduction: –Historical Background, Definition, Future prospectus, ITS training and educational needs.
Fundamentals of Traffic Flow and Control- Traffic flow elements, Traffic flow models, Shock waves in Traffic streams, Traffic signalization and control principles, Ramp metering, Traffic simulation

UNIT - II 9 Hrs

ITS User services-User services bundles, Travel and Traffic management, Public Transportation Operations, Electronic Payment, Commercial Vehicles Operations, Emergency Management, Advanced Vehicle Control and safety systems, Information Management, Maintenance and construction Management. ITS Architecture-Regional and Project ITS Architecture, Need of ITS architecture, concept of Operations, National ITS Architecture, Architecture development tool

UNIT - III 9 Hrs

Technology Building Blocks for ITS-Introduction, Data acquisition, Communication Tools, Data Analysis, and Traveller Information. Various detection, identification and collection methods for ITS. ITS Applications and their benefits-Freeway and incident management systems, Advanced arterial traffic control systems, Advanced Public Transportation Systems, Multimodal Traveller Information systems

UNIT - IV 8 Hrs

ITS Planning-Transportation planning and ITS, Planning and the National ITS Architecture, Planning for ITS, Integrating ITS into Transportation Planning, relevant case studies. ITS Standards-Standard development process, National ITS architecture and standards, ITS standards application areas, National Transportation Communications for ITS Protocol, Standards testing

UNIT - V 8 Hrs

ITS Evaluation – Project selection at the planning level, Deployment Tracking, Impact Assessment, Benefits by ITS components, Evaluation Guidelines, Challenges and Opportunities. ITS for Law Enforcement: Introduction, Enhance and support the enforcement traffic rules and regulations, ITS Funding options and ITS case studies

#### **Course Outcomes:**

### After going through this course the student will be able to:

CO1:	Identify and apply ITS applications at different levels
CO2 :	Illustrate ITS architecture for planning process
CO3 :	Examine the significance of ITS for various levels
CO4 :	Compose the importance of ITS in implimentions

### Reference Books:

- 1. Pradip Kumar Sarkar and Amit Kumar Jain, "Intelligent Transport Systems", PHI Learning Private Limited, Delhi, 2018, ISBN-9789387472068
- 2. Choudury M A and Sadek A, "Fundamentals of Intelligent Transportation Systems Planning" Artech House publishers (31 March 2003); ISBN-10: 1580531601
- 3. Bob Williams, "Intelligent transportation systems standards", Artech House, London, 2008. ISBN-13: 978-1-59693-291-3
- 4. Asier Perallos, Unai Hernandez-Jayo, Enrique Onieva, Ignacio Julio García Zuazola "Intelligent Transport Systems: Technologies and Applications" Wiley Publishing ©2015, ISBN:1118894782 9781118894781

# Scheme of Continuous Internal Evaluation (CIE): 20 + 40 + 40 = 100

**QUIZZES:** Quizzes will be conducted in online/offline mode. Two quizzes will be conducted & Each Quiz will be evaluated for 10 Marks. The sum of two quizzes will be the Final Quiz marks.

**TESTS:** Students will be evaluated in test, descriptive questions with different complexity levels (Revised Bloom's Taxonomy Levels: Remembering, Understanding, Applying, Analyzing, Evaluating, and Creating). Two tests will be conducted. Each test will be evaluated for 50 Marks, adding upto 100 marks. Final test marks will be reduced to 40 Marks.

**EXPERIENTIAL LEARNING:** Students will be evaluated for their creativity and practical implementation of the problem. Case study-based teaching learning and Program specific requirements (15), Video based seminar/presentation/demonstration (25) adding upto 40 marks.

**Scheme of Semester End Examination (SEE) for 100 marks:** The question paper will have FIVE questions with internal choice from each unit. Each question will carry 20 marks. Student will have to answer one full question from each unit.

MVE., M. Tech. 2022 SCHEME Page 61 of 99

	Rubric for CIE & SEE Theory courses						
RUBRIC for CIE				RUBRIC for SEE			
SLNo	Content	Marks	Q. No	Contents	Marks		
1	Quizzes - Q1 & Q2	20	20 Each unit consists of TWO questions of 20 Marks each. Answer FIVE				
2	Tests - T1 & T2	40	full questions selecting ONE from each unit (1 to 5).				
3	Experiential Learning - EL1 & EL2	40	1 & 2	Unit-1: Question 1 or 2	20		
	Total Marks	100	3 & 4	Unit-2: Question 3 or 4	20		
			5 & 6	Unit-3: Question 5 or 6	20		
			7 & 8	Unit-4: Question 7 or 8	20		
			9 & 10	Unit-5: Question 9 or 10	20		
				Total Marks	100		





2000 000 000000000000000000000000000000	CD-14 A 2014 C 2							
SEMESTER: II								
Course Code	: 22EC2D06T	ELECTRONIC SYSTEM DESIGN CIE Marks	:	100				
Credits L-T-P	: 3-0-0	SEE Marks						
Hours	: 42L	Elective D (Global Elective) SEE Durations	:	3 Hrs				
Facı	Faculty Coordinator: Prof. Ravishankar Holla							

UNIT - I 9 Hrs

Design Process & its Fundamentals: Life Cycle of Electronic Products, Design and Development Process, Guidance for Product Planning, Design and Development, Technical Drawings, Circuit Diagrams, Computer-Aided Design (CAD)

UNIT - II 9 Hrs

System Architecture and Protection Requirements: Introduction - Terminology, Functions and Structures, Systems Design Architecture, Electronic System Levels, System Protection

Experiential Learning: (4 quizzes on the below mentioned topics other than CIE) Reliability Analysis: Introduction, Calculation Principles, Exponential Distribution, Failure of Electronic, Components, Failure of Electronic Systems, Reliability Analysis of Electronic Systems, Recommendations for Improving Reliability of Electronic Systems

UNIT - III 8 Hrs

Thermal Management and Cooling: Introduction - Terminology, Temperatures and Power Dissipation, Calculation Principles, Heat Transfer, Methods to Increase Heat Transfer, Application Examples in Electronic Systems, Recommendations for Thermal Management of Electronic Systems, Cooling systems, liquid, air and non cooling systems.

UNIT - IV 8 Hrs

Electromagnetic Compatibility (EMC):

Introduction, Coupling Between System Components, Grounding Electronic Systems, Shielding from Fields, Electrostatic Discharge (ESD), Recommendations for EMC-compliant Systems Design

UNIT - V 8 Hrs

Recycling Requirements and Design for Environmental Compliance: Introduction - Motivation and the Circular Economy, Manufacture, Use, and Disposal of Electronic Systems in the Circular Economy, Product Recycling in the Disposal Process, Material Recycling in the Disposal Process, Design and Development for Disassembly, Material Suitability in Design and Development, Recommendations for Environmentally Compliant Systems

#### **Course Outcomes:**

#### After going through this course the student will be able to:

CO1	:	Realize the fundamentals of Design, Architecture, thermal management, EMC and Recycling requirements of
		Electronic System Design
CO2	:	Analyze the various application wise design requirements in Electronic systems along with the related
		concepts of implementations, standards and Compliances.
CO3	:	Use modern open source tools to realize the various concepts of Electronic system design
CO4	:	Engage in self-study through assignments, simulations, case studies and projects

### Reference Books:

- 1. Fundamentals of Electronic Systems Design, Jens Lienig, Hans Brümmer 2017, Springer International Publishing, ISBN 978-3-319-55839-4, DOI:10.1007/978-3-319-55840-0
- 2. "Embedded System Design", Marwedel, Peter, Springer Nature, 10.1007/978-3-030-60910-8
- 3. "Electromagnetic Compatibility Engineering", Henry W. Ott, WILEY Publication, ISBN: 978-0-470-18930-6
- 4. "Handbook of Electronic Systems Design" by Charles A. Harper, McGraw-Hill Inc., US, 0070266832, 978-0070266834

### Scheme of Continuous Internal Evaluation (CIE): 20 + 40 + 40 = 100

**QUIZZES:** Quizzes will be conducted in online/offline mode. Two quizzes will be conducted & Each Quiz will be evaluated for 10 Marks. The sum of two quizzes will be the Final Quiz marks.

**TESTS:** Students will be evaluated in test, descriptive questions with different complexity levels (Revised Bloom's Taxonomy Levels: Remembering, Understanding, Applying, Analyzing, Evaluating, and Creating). Two tests will be conducted. Each test will be evaluated for 50 Marks, adding upto 100 marks. Final test marks will be reduced to 40 Marks.

**EXPERIENTIAL LEARNING:** Students will be evaluated for their creativity and practical implementation of the problem. Case study-based teaching learning and Program specific requirements (15), Video based seminar/presentation/demonstration (25) adding upto 40 marks.

**Scheme of Semester End Examination (SEE) for 100 marks:** The question paper will have FIVE questions with internal choice from each unit. Each question will carry 20 marks. Student will have to answer one full question from each unit.

MVE., M. Tech. 2022 SCHEME Page 63 of 99

		ric for	CIE &	SEE Theory courses			
RUBRIC for CIE				RUBRIC for SEE			
SLNo	Content	Marks	Q. No	Contents	Marks		
1	Quizzes - Q1 & Q2	20	Each u	nit consists of TWO questions of 20 Marks each. Answ	ver FIVE		
2	Tests - T1 & T2	40	full questions selecting ONE from each unit (1 to 5).				
3	Experiential Learning - EL1 & EL2	40	1 & 2	Unit-1: Question 1 or 2	20		
	Total Marks	100	3 & 4	Unit-2: Question 3 or 4	20		
			5 & 6	Unit-3: Question 5 or 6	20		
			7 & 8	Unit-4: Question 7 or 8	20		
			9 & 10	Unit-5: Question 9 or 10	20		
				Total Marks	100		





SEMESTER: II									
Course Code	:	22EC2D07T	EVOLUTION OF WIRELESS TECHNOLOGIES	CIE Marks	:	100			
Credits L-T-P	:	3-0-0	SEE Marks						
Hours	:	42L	Elective D (Global Elective)	SEE Durations	:	3 Hrs			
Faculty Coordinator: Dr. Mahesh A									

UNIT - I

Introduction to cellular systems: Overview of Cellular Systems and evolution 2G/3G/4G/5G, Cellular Concepts - Frequency

channel and Adjacent channel Interference, C/I, Handoff, Blocking, Erlang Capacity, Bluetooth, WiFi, WWAN and PAN.

UNIT - II

Fundamentals of wireless communication: Wireless Channel, Wireless propagation, Link budget, Free-space path loss, Noise figure of receiver, Multipath fading, Shadowing, Fading margin, Shadowing margin, Wireless Channel Capacity, OFDM and LTE, Large Scale Propagation effects and Channel Models

UNIT - III

Fundamentals of 5G architecture: Difference between 4G and 5G, 5G Architecture, Planning of 5G Network, Quality of Service Radio

Network, Requirements, Security, SIM in 5G Era, Specifications, Standardization, Terminal States

UNIT - IV

8 Hrs mmWave and Visible Light Communications: Back ground and concept of mmWave Communications, Frequency bands, propagation characteristics, channel models, applications and challenges in 5G

> UNIT - V 8 Hrs

Future Generations: Future Generations (where is the 6G?), Health Considerations, Identifiers, Interfaces, ,Key Derivation, Location Based Services, Massive Internet of Things, Measurements, Network Functions Virtualization, Network Slicing, Open Source, , User Equipment, Vehicle-to-Vehicle communications (V2V), Virtual Reality (VR/AR/XR). Case study- Bharath Stack

### Course Outcomes:

#### After going through this course the student will be able to:

	Demonstrate their understanding on functioning of wireless communication system and evolution of
	different wireless communication systems and standards
CO2 :	Compare different technologies used for wireless communication systems.
CO3:	Demonstrate an ability explain recent techniques for Wireless Communication systems
CO4 :	Update the latest trends in wireless communications

## Reference Books:

- 1. Theodore S. Rappaport, "Wireless Communications: Principles and Practice", Pearson, 2nd Edition.
- 2. Aditya K Jagannatham, "Principles of Modern Wireless Communications", McGraw Hill, 2017
- 3. Robin Chataut, Robert Akl, "Massive MIMO Systems for 5G and beyond Networks-Overview, Recent Trends, Challenges, and Future Research Direction" Sensors, May 2020
- 4. A. N. Uwaechia and N. M. Mahyuddin, A Comprehensive Survey on Millimeter Wave, Communications for Fifth-Generation Wireless Networks: Feasibility and Challenges, in IEEE, Access, vol. 8, pp. 62367-62414, 2020

### Scheme of Continuous Internal Evaluation (CIE): 20 + 40 + 40 = 100

QUIZZES: Quizzes will be conducted in online/offline mode. Two quizzes will be conducted & Each Quiz will be evaluated for 10 Marks. The sum of two quizzes will be the Final Quiz marks.

**TESTS:** Students will be evaluated in test, descriptive questions with different complexity levels (Revised Bloom's Taxonomy Levels: Remembering, Understanding, Applying, Analyzing, Evaluating, and Creating). Two tests will be conducted. Each test will be evaluated for 50 Marks, adding upto 100 marks. Final test marks will be reduced to 40 Marks.

**EXPERIENTIAL LEARNING:** Students will be evaluated for their creativity and practical implementation of the problem. Case study-based teaching learning and Program specific requirements (15), Video based seminar/presentation/demonstration (25) adding upto 40 marks.

Scheme of Semester End Examination (SEE) for 100 marks: The question paper will have FIVE questions with internal choice from each unit. Each question will carry 20 marks. Student will have to answer one full question from each unit.

**2022 SCHEME** MVE., M. Tech. Page 65 of 99

RUBRIC for CIE				RUBRIC for SEE			
SLNo	Content	Marks	Q. No	Contents	Marks		
1	Quizzes - Q1 & Q2	20	Each u	Each unit consists of TWO questions of 20 Marks each. Answer FIVE full questions selecting ONE from each unit (1 to 5).			
2	Tests - T1 & T2	40					
3	Experiential Learning - EL1 & EL2	40	1 & 2	Unit-1: Question 1 or 2	20		
	Total Marks	100	3 & 4	Unit-2: Question 3 or 4	20		
			5 & 6	Unit-3: Question 5 or 6	20		
			7 & 8	Unit-4: Question 7 or 8	20		
			9 & 10	Unit-5: Question 9 or 10	20		





SEMESTER: II								
Course Code : 22	2ET2D08T	TRACKING AND NAVIGATION SYSTEMS	CIE Marks	:	100			
Credits L-T-P : 3-	-0-0	SEE Marks		:	100			
Hours : 42	2L	Elective D (Global Elective)	SEE Durations	:	3 Hrs			
Faculty Coordinate	or:	Prof. Shambulinga .M, Dr. B. Roja Reddy						
UNIT - I								

An Introduction to Radar: Basic Radar, The simple form of the Radar Equation, Radar Block Diagram, Radar Frequencies, Application of radar, Types of Radars. Detection of signals in Noise, Receiver Noise and the Signal-to Noise Ratio, Probability of Detection and False alarm, Introduction to Doppler, MTI, UWB Radars

UNIT - II 8 Hrs

Terrestrial Network based positioning and navigation: General Issues of wireless positions location, Fundamentals, positioning in cellular networks, positioning in WLANs, Positioning in Wireless sensor networks.

UNIT - III 8 Hrs

Satellite-based navigation systems: Global Navigation satellite systems (GNSS), GNSS receivers.

UNIT - IV 9 Hrs

LiDAR: Introduction to LiDAR, context and conceptual discussion of LiDAR, Types of LiDARS, LiDARS Detection modes, Flash LiDAR versus Scanning LiDAR, Monostatic versus Bistatic LiDAR, Major Devices in a LiDAR, LiDAR remote sensing, Basic components and physical principles of LiDAR, LiDAR accuracy and data formats.

UNIT - V 8 Hrs

SONAR: Underwater acoustics, applications, comparison with radar, submarine detection and warfare, overcoming the effects of the ocean, sonar and information processing. Transmission of the acoustic signal: Introduction, detection contrast and detection index, transmission equation, equation of passive and active sonar.

### **Course Outcomes:**

### After going through this course the student will be able to:

CO1	:	Understand the concepts of Radar, LiDAR, Sonar, terrestrial and satellite based navigation system
CO2	:	Apply the concepts of radars, LiDAR, Sonar, cellular networks, WLAN, sensor networks and satellites in
		determining the user position and navigation.
CO3	:	Analyze the different parameters of satellite and terrestrial networks for navigation systems.
CO4	:	Evaluate the Radar, LiDAR, Sonar systems and satellite and terrestrial network based navigation and
		tracking systems

#### Reference Books:

- 1. M. L Skolnik, Introduction to RADAR Systems, 3rd edition, 2017, TATA Mcgraw-Hill, ISBN: 978-0070445338
- 2. Mark A Richards, James A Scheer, William A Holam, Principles of Modern Radar Basic Principles, 2010, 1st edition, SciTech Publishing Inc, ISBN:978-1891121524.
- 3. Davide dardari, Emanuela Falletti, Marco Luise, Satellite and Terrestrial Radio Positioning techniques- A signal processing perspective, 1st Edition, 2012, Elsevier Academic Press, ISBN: 978-0-12-382084-6.
- 4. Paul McManamon, LiDAR Technologies and Systems, SPIE press, 2019.
- 5. Pinliang Dong and Qi Chen, LiDAR Remote Sensing and Applications, CRC Press, 2018, ISBN: 978-1-4822-4301-7
- 6. Jean-Paul Marage, Yvon Mori, Sonar and Underwater Acoustics, Wiley, 2013, ISBN: 9781118600658

### Scheme of Continuous Internal Evaluation (CIE): 20 + 40 + 40 = 100

**QUIZZES:** Quizzes will be conducted in online/offline mode. Two quizzes will be conducted & Each Quiz will be evaluated for 10 Marks. The sum of two quizzes will be the Final Quiz marks.

**TESTS:** Students will be evaluated in test, descriptive questions with different complexity levels (Revised Bloom's Taxonomy Levels: Remembering, Understanding, Applying, Analyzing, Evaluating, and Creating). Two tests will be conducted. Each test will be evaluated for 50 Marks, adding upto 100 marks. Final test marks will be reduced to 40 Marks.

**EXPERIENTIAL LEARNING:** Students will be evaluated for their creativity and practical implementation of the problem. Case study-based teaching learning and Program specific requirements (15), Video based seminar/presentation/demonstration (25) adding upto 40 marks.

**Scheme of Semester End Examination (SEE) for 100 marks:** The question paper will have FIVE questions with internal choice from each unit. Each question will carry 20 marks. Student will have to answer one full question from each unit.

MVE., M. Tech. 2022 SCHEME Page 67 of 99

RUBRIC for CIE				RUBRIC for SEE			
SLNo	Content	Marks	Q. No	Contents	Marks		
1	Quizzes - Q1 & Q2	20	Each u	Each unit consists of TWO questions of 20 Marks each. Answer FIVE full questions selecting ONE from each unit (1 to 5).			
2	Tests - T1 & T2	40	1				
3	Experiential Learning - EL1 & EL2	40	1 & 2	Unit-1: Question 1 or 2	20		
	Total Marks	100	3 & 4	Unit-2: Question 3 or 4	20		
			5 & 6	Unit-3: Question 5 or 6	20		
			7 & 8	Unit-4: Question 7 or 8	20		
			9 & 10	Unit-5: Question 9 or 10	20		





501100000000	1000 PM								
SEMESTER: II									
Course Code	: 22IM2D09T	PROJECT MANAGEMENT  CIE Marks	:	100					
Credits L-T-P	: 3-0-0	SEE Marks							
Hours	: 42L	Elective D (Global Elective) SEE Durations	:	3 Hrs					
Facı	alty Coordinator:	Dr. Vikram N Bahadurdesai							

UNIT - I 8 Hrs

**Introduction**: Project Planning, Need of Project Planning, Project Life Cycle, Roles, Responsibility and Team Work, Project Planning Process, Work Breakdown Structure (WBS), Introduction to Agile Methodology.

UNIT - II 8 Hrs

**Capital Budgeting**: Capital Investments: Importance and Difficulties, phases of capital budgeting, levels of decision making, facets of project analysis, feasibility study – a schematic diagram, objectives of capital budgeting

UNIT - III 9 Hrs

**Project Costing**: Cost of Project, Means of Finance, Cost of Production, Working Capital Requirement and its Financing, Profitability Projections, Projected Cash Flow Statement, Projected Balance Sheet, Multi-year Projections, Financial Modeling, Social Cost Benefit Analysis

UNIT - IV 8 Hrs

Tools & Techniques of Project Management: Bar (GANTT) chart, bar chart for combined activities, logic diagrams and networks, Project evaluation and review Techniques (PERT) Critical Path Method (CPM), Computerized project management

UNIT - V

9 Hrs

**Project Management and Certification**: An introduction to SEI, CMMI and project management institute USA – importance of the same for the industry and practitioners. PMBOK 6 - Introduction to Agile Methodology, hemes / Epics / Stories, Implementing Agile.

Domain Specific Case Studies on Project Management: Case studies covering project planning, scheduling, use of tools & techniques, performance measurement.

### **Course Outcomes:**

### After going through this course the student will be able to:

CO1	:	Explain project planning activities that accurately forecast project costs, timelines, and quality.
CO2	:	Evaluate the budget and cost analysis of project feasibility.
CO3	:	Analyze the concepts, tools and techniques for managing projects.
CO4	:	Illustrate project management practices to meet the needs of Domain specific stakeholders from multiple
		sectors of the economy (i.e. consulting, government, arts, media, and charity organizations).

### Reference Books:

- 1. Prasanna Chandra, Project Planning Analysis Selection Financing Implementation & Eview, Tata McGraw Hill Publication, 8th Edition, 2010, ISBN 0-07-007793-2.
- 2. Project Management Institute, A Guide to the Project Management Body of Knowledge (PMBOK Guide), 5th Edition, 2013, ISBN: 978-1-935589-67-9
- 3. Harold Kerzner, Project Management A System approach to Planning Scheduling & Emp; Controlling, John Wiley & Sons Inc., 11th Edition, 2013, ISBN 978-1-118-02227-6.
- 4. Rory Burke, Project Management Planning and Controlling Techniques, John Wiley & Sons, 4th Edition, 2004, ISBN: 9812-53-121-1

# Scheme of Continuous Internal Evaluation (CIE): 20 + 40 + 40 = 100

**QUIZZES:** Quizzes will be conducted in online/offline mode. Two quizzes will be conducted & Each Quiz will be evaluated for 10 Marks. The sum of two quizzes will be the Final Quiz marks.

**TESTS:** Students will be evaluated in test, descriptive questions with different complexity levels (Revised Bloom's Taxonomy Levels: Remembering, Understanding, Applying, Analyzing, Evaluating, and Creating). Two tests will be conducted. Each test will be evaluated for 50 Marks, adding upto 100 marks. Final test marks will be reduced to 40 Marks.

**EXPERIENTIAL LEARNING:** Students will be evaluated for their creativity and practical implementation of the problem. Case study-based teaching learning and Program specific requirements (15), Video based seminar/presentation/demonstration (25) adding upto 40 marks.

**Scheme of Semester End Examination (SEE) for 100 marks:** The question paper will have FIVE questions with internal choice from each unit. Each question will carry 20 marks. Student will have to answer one full question from each unit.

MVE., M. Tech. 2022 SCHEME Page 69 of 99

	Rub	ric for	CIE &	SEE Theory courses		
	RUBRIC for CIE			RUBRIC for SEE		
SLNo	Content	Marks	Q. No	Contents	Marks	
1	Quizzes - Q1 & Q2	20	Each u	Each unit consists of TWO questions of 20 Marks each. Answer FIVE full questions selecting ONE from each unit (1 to 5).		
2	Tests - T1 & T2	40	1			
3	Experiential Learning - EL1 & EL2	40	1 & 2	Unit-1: Question 1 or 2	20	
	Total Marks	100	3 & 4	Unit-2: Question 3 or 4	20	
			5 & 6	Unit-3: Question 5 or 6	20	
			7 & 8	Unit-4: Question 7 or 8	20	
			9 & 10	Unit-5: Question 9 or 10	20	
				Total Marks	100	





		SEMESTER: II		
Course Code	: 22IS2D10T	DATABASE AND INFORMATION SYSTEMS  CIE Marks	:	100
Credits L-T-P	: 3-0-0	SEE Marks	:	100
Hours	: 42L	Elective D (Global Elective) SEE Duration	s :	3 Hrs
Facu	alty Coordinator:	Prof.Smitha G R		

UNIT - I 8 Hrs

Advanced Database Models, Systems, and Applications: Enhanced Data Models: Introduction to Active, Temporal, Spatial, Multimedia, and Deductive Databases. Distributed Database Concepts: Distributed Database Concepts, Data Fragmentation, Replication, and Allocation Techniques for Distributed Database Design, Overview of Concurrency Control and Recovery in Distributed Databases

UNIT - II 8 Hrs

Introduction to Information Retrieval and Web Search: Information Retrieval (IR) Concepts Retrieval Models, Types of Queries in IR Systems, Text Preprocessing, Inverted Indexing, Evaluation Measures of Search Relevance, Web Search and Analysis, Trends in Information Retrieval.

UNIT - III 8 Hrs

Information Systems, Organizations and Strategy: Organizations and information systems, How information systems impact organization and business firms, Using information systems to gain competitive advantage, management issues, Ethical and Social issues in Information Systems: Understanding ethical and Social issues related to Information Systems, Ethics in an information society, The moral dimensions of information society. A Case study on business planning.

UNIT - IV 9 Hrs

Achieving Operational Excellence and Customer Intimacy: Enterprise systems, Supply chain management(SCM) systems, Customer relationship management(CRM) systems, Enterprise application. E-commerce: Digital Markets Digital Goods: E-commerce and the internet, E-commerce-business and technology, The mobile digital platform and mobile E-commerce, Building and E-commerce web site. A Case study on ERP.

UNIT - V 9 Hrs

Managing Knowledge:

The knowledge management landscape, Enterprise-wide knowledge management system, Knowledge work systems, Intelligent techniques. Enhancing Decision Making: Decision making and information systems, Business intelligence in the enterprise. Business intelligence constituencies. Building Information Systems: Systems as planned organizational change, Overview of systems development.

#### **Course Outcomes:**

#### After going through this course the student will be able to:

CO1	:	Understand the different models for Infromation Retrieval.
CO2	:	Appricieate the technology of Information Retrieval and Web Search
CO3	:	To understand the basic principles and working of information technology.
CO4	:	Describe the role of information technology and information systems in business.

#### Reference Books:

- 1. Kenneth C. Laudon and Jane P. Laudon: Management Information System, Managing the Digital Firm, Pearson Education, 14th Global edition, 2016, ISBN:9781292094007.
- 2. Fundamentals of Database Systems, Ramez Elmasri, Shamkant B. Navathe, 7th Edition, 2016, Published by Pearson, Copyright © , ISBN-10: 0133970779
- 3. James A. O'Brien, George M. Marakas: Management Information Systems, Global McGraw Hill, 10th Edition, 2011, ISBN: 978-0072823110.
- 4. Database Management Systems, Raghu Ramakrishnan and Johannes Gehrke, 3rd Edition, 2003, McGraw-Hill, ISBN: 9780071231510

## Scheme of Continuous Internal Evaluation (CIE): 20 + 40 + 40 = 100

**QUIZZES:** Quizzes will be conducted in online/offline mode. Two quizzes will be conducted & Each Quiz will be evaluated for 10 Marks. The sum of two quizzes will be the Final Quiz marks.

**TESTS:** Students will be evaluated in test, descriptive questions with different complexity levels (Revised Bloom's Taxonomy Levels: Remembering, Understanding, Applying, Analyzing, Evaluating, and Creating). Two tests will be conducted. Each test will be evaluated for 50 Marks, adding upto 100 marks. Final test marks will be reduced to 40 Marks.

**EXPERIENTIAL LEARNING:** Students will be evaluated for their creativity and practical implementation of the problem. Case study-based teaching learning and Program specific requirements (15), Video based seminar/presentation/demonstration (25) adding upto 40 marks.

**Scheme of Semester End Examination (SEE) for 100 marks:** The question paper will have FIVE questions with internal choice from each unit. Each question will carry 20 marks. Student will have to answer one full question from each unit.

Rubric for CIE & SEE Theory courses

MVE., M. Tech. 2022 SCHEME Page 71 of 99

RUBRIC for CIE			RUBRIC for SEE		
SLNo	Content	Marks	Q. No	Contents	Marks
1	Quizzes - Q1 & Q2	20	Each u	nit consists of TWO questions of 20 Marks each. Answ	ver FIVE
2	Tests - T1 & T2	40		full questions selecting ONE from each unit (1 to 5).	
3	Experiential Learning - EL1 & EL2	40	1 & 2	Unit-1: Question 1 or 2	20
	Total Marks	100	3 & 4	Unit-2: Question 3 or 4	20
			5 & 6	Unit-3: Question 5 or 6	20
			7 & 8	Unit-4: Question 7 or 8	20
			9 & 10	Unit-5: Question 9 or 10	20
				Total Marks	100





	Angue de composit e co	SEMESTER: II		
Course Code	: 22IS2D11T	MANAGEMENT INFORMATION SYSTEMS	CIE Marks :	: 100
Credits L-T-P	: 3-0-0	MANAGEMENT INFORMATION SISTEMS	SEE Marks	: 100
Hours	: 42L	Elective D (Global Elective)	SEE Durations :	: 3 Hrs
Facı	ulty Coordinator:	Prof. Vanishree K	_	
		UNIT - I		8 Hrs

Overview: Introduction:

Professional Software Development, Software Engineering Ethics, Case studies. Software Processes: Models, Process activities, Coping with Change, Process improvement. The Rational Unified Process. Computer Aided Software Engineering. Agile Software Development: Introduction to agile methods, Agile development techniques, Agile project management and scaling agile methods. Information Systems in Global Business Today: The role of information systems in business today, Perspectives on information systems, Contemporary approaches to information systems

UNIT - II 9 Hrs

Requirements Engineering and System Modeling:

Software Requirements: Functional and Non-functional requirements. Requirements Elicitation, Specification, Validation and Change. System Modeling: Context models, Interaction models, Structural models, Behavioural models, Model driven architecture. Information Systems, Organizations and Strategy: Organizations and information systems, How information systems impact organization and business firms, Using information systems to gain competitive advantage, management issues

UNIT - III 9 Hrs

Development and Testing:

Design and implementation: Object oriented design using UML, Design patterns, Implementation issues, Open-source development. Software Testing: Development testing, Test-driven development, Release testing, User testing. Securing Information Systems: System vulnerability and abuse, Business value of security and control, Establishing framework for security and control, Technology and tools for protecting information resources. A case study on cybercrime.

UNIT - IV 8 Hrs

Advanced Software Engineering:

Dependable systems: Dependability properties, Sociotechnical systems, dependable processes, formal methods and dependability, A15 Availability and reliability, reliability requirements, Reliability measurements E-commerce: Digital Markets Digital Goods: E-commerce and the internet, E-commerce-business and technology, A Case study on ERP.

UNIT - V 8 Hrs

Software Management:

Project Management: Risk Management, Managing People, Teamwork, Project Planning: Software Pricing, Plan driven development, Project Scheduling, Agile planning, Estimation Techniques, COCOMO cost modeling. Building Information Systems: Systems as planned organizational change, Overview of systems development.

#### **Course Outcomes:**

## After going through this course the student will be able to:

CO1	: Understand and apply the fundamental concepts of software engineering for information systems.
CO2	: Develop the knowledge about software engineering for management of information systems.
CO3	: Interpret and recommend the use information technology to solve business problems.
CO4	: Apply a framework and process for aligning organization's IT objectives with business strategy.

#### Reference Books:

- 1. Kenneth C. Laudon and Jane P. Laudon: Management Information System, Managing the Digital Firm, Pearson Education, 14th Global edition, 2016, ISBN:9781292094007.
- 2. Ian Sommerville,— Software Engineering, 9th Edition, Pearson Education, 2013, ISBN: 9788131762165
- 3. W.S. Jawadekar: Management Information Systems, Tata McGraw Hill, 2006, ISBN: 9780070616349.
- 4. James A. O'Brien, George M. Marakas: Management Information Systems, Global McGraw Hill, 10th Edition, 2011, ISBN: 978-0072823110

## Scheme of Continuous Internal Evaluation (CIE): 20 + 40 + 40 = 100

**QUIZZES:** Quizzes will be conducted in online/offline mode. Two quizzes will be conducted & Each Quiz will be evaluated for 10 Marks. The sum of two quizzes will be the Final Quiz marks.

**TESTS:** Students will be evaluated in test, descriptive questions with different complexity levels (Revised Bloom's Taxonomy Levels: Remembering, Understanding, Applying, Analyzing, Evaluating, and Creating). Two tests will be conducted. Each test will be evaluated for 50 Marks, adding upto 100 marks. Final test marks will be reduced to 40 Marks.

**EXPERIENTIAL LEARNING:** Students will be evaluated for their creativity and practical implementation of the problem. Case study-based teaching learning and Program specific requirements (15), Video based seminar/presentation/demonstration (25) adding upto 40 marks.

**Scheme of Semester End Examination (SEE) for 100 marks:** The question paper will have FIVE questions with internal choice from each unit. Each question will carry 20 marks. Student will have to answer one full question from each unit.

Rubric for CIE & SEE Theory courses

	RUBRIC for CIE			RUBRIC for SEE		
SLNo	Content	Marks	Q. No	Contents	Marks	
1	Quizzes - Q1 & Q2	20	Each u	nit consists of TWO questions of 20 Marks each. Answ	er FIVE	
2	Tests - T1 & T2	40		full questions selecting ONE from each unit (1 to 5).		
3	Experiential Learning - EL1 & EL2	40	1 & 2	Unit-1: Question 1 or 2	20	
	Total Marks	100	3 & 4	Unit-2: Question 3 or 4	20	
			5 & 6	Unit-3: Question 5 or 6	20	
			7 & 8	Unit-4: Question 7 or 8	20	
			9 & 10	Unit-5: Question 9 or 10	20	
				Total Marks	100	





	,			
	SEMESTER: II			
Course Code : 22MAT2D127	STATISTICAL AND OPTIMIZATION METHODS	CIE Marks	: 100	
Credits L-T-P : 3-0-0	STATISTICAL AND OFTIMIZATION METHODS	SEE Marks	: 100	
Hours : 42L	Elective D (Global Elective)	SEE Durations	: 3 Hr	rs
Faculty Coordinator:	Dr. PRAKASH R			
	UNIT - I		9 H1	rs

#### Random Vectors:

Probability models of N random variables, Vector notation, Marginal probability functions, Independence of random variables and random vectors, Functions of random vectors, Expected value vector and Correlation matrix, Gaussian random vectors, Expected values of sums, Probability density function of the sum of two random variables, Moment Generating Functions (MGF), MGF of the sum of independent random variables, Characteristic function and Probability generating function.

UNIT - II 8 Hrs

**Estimation:** Point estimation, Estimator and estimate, Criteria for good estimates - unbiasedness, consistency, efficiency and sufficiency, Variance of a point estimator, Methods of point estimation - Method of moments and Method of maximum likelihood, Bayesian estimation of parameters.

UNIT - III 9 Hrs

**Inferential Statistics:** Principles of Statistical Inference, Formulation of the problems with examples. Test of hypothesis - Null and alternative hypothesis, Procedure for statistical testing, Type I and Type II errors: level of significance, Rejection regions and power, Standard Normal null distribution (Z-test), Z-tests for means and proportions, Duality: two-sided tests and two-sided confidence intervals, P-value, Inference about variances, Special tests of significance for large and small samples (F, Chi – square, Z, t – test).

UNIT - IV 8 Hrs

#### Fuzzy Optimization:

Basic concepts of fuzzy sets - Operations on fuzzy sets, Fuzzy relation equations, Fuzzy logic control, Fuzzification, Defuzzification, Knowledge base, Decision making logic, Membership functions, Rule base.

Artificial Neural Networks: Introduction - Neuron model, Multilayer percepti<mark>ons -</mark> Back propagation algorithm and its variants, Loss functions in artificial neural networks, Stochastic gradient descent method.

UNIT - V 8 Hrs

#### **Machine Learning Algorithms:**

Data mining, Hierarchy Clustering, k-Means Clustering, Distance Metric, Data mining for Big data, Characteristics of Big data, Statistical nature of Big data, Support Vector Machines, Statistical Learning Theory, Linear Support Vector Machine, Kernel functions and Nonlinear Support Vector Machines.

#### **Course Outcomes:**

### After going through this course the student will be able to:

1	CO1	: Illustrate the fundamental concepts of statistics, random variables, estimation, inferential statistics, fuzzy
		optimization and machine learning algorithms.
	CO2	: Derive the solution by applying the acquired knowledge of random variables, estimation, inferential
		statistics, fuzzy optimization and machine learning algorithms to the problems of engineering applications.
(	CO3	Evaluate the solution of the problems using appropriate statistical and probability techniques to the real
		world problems arising in many practical situations.
	CO4	: Compile the overall knowledge of statistics, probability distributions and estimation, tests of hypothesis and
		optimization gained to engage in life - long learning.

## Reference Books:

- 1. Roy D. Yates, David J. Goodman, "Probability and Stochastic Processes", 3rd Edition, An Indian Adaptation, Wiley, 2021, ISBN: 9789354243455.
- 2. Douglas C. Montgomery and George C. Runger, "Applied Statistics and Probability for Engineers", 7th Edition, John Wiley & Sons, 2019, ISBN: 9781119570615.
- 3. Trevor Hastie Robert Tibshirani Jerome Friedman, "The Elements of Statistical Learning Data Mining, Inference, and Prediction", 2nd Edition, Springer, 2009 (Reprint 2017), ISBN-10: 0387848576, ISBN-13: 9780387848570.
- 4. Michael Baron, "Probability and Statistics for Computer Scientists", 2nd Edition, CRC Press, 2014, ISBN- 13: 978-1-4822-1410-9.
- 5. Shai Shalev-Shwartz and Shai Ben-David "Understanding Machine Learning: From Theory to Algorithms", 1st Edition, Cambridge University Press, 2014, ISBN: 978-1-107-05713-5.

MVE., M. Tech. 2022 SCHEME Page 75 of 99



Scheme of Continuous Internal Evaluation (CIE): 20 + 40 + 40 = 100

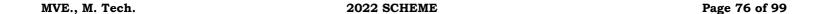
**QUIZZES:** Quizzes will be conducted in online/offline mode. Two quizzes will be conducted & Each Quiz will be evaluated for 10 Marks. The sum of two quizzes will be the Final Quiz marks.

**TESTS:** Students will be evaluated in test, descriptive questions with different complexity levels (Revised Bloom's Taxonomy Levels: Remembering, Understanding, Applying, Analyzing, Evaluating, and Creating). Two tests will be conducted. Each test will be evaluated for 50 Marks, adding upto 100 marks. Final test marks will be reduced to 40 Marks.

**EXPERIENTIAL LEARNING:** Students will be evaluated for their creativity and practical implementation of the problem. Case study-based teaching learning and Program specific requirements (15), Video based seminar/presentation/demonstration (25) adding upto 40 marks.

**Scheme of Semester End Examination (SEE) for 100 marks:** The question paper will have FIVE questions with internal choice from each unit. Each question will carry 20 marks. Student will have to answer one full question from each unit.

		ric for	CIE & S	SEE Theory courses				
RUBRIC for CIE				RUBRIC for SEE				
SLNo	Content	Marks	Q. No	Contents	Marks			
1	Quizzes - Q1 & Q2	20	Each unit consists of TWO questions of 20 Marks each. Answer					
2	Tests - T1 & T2	40		full questions selecting ONE from each unit (1 to 5).				
3	Experiential Learning - EL1 & EL2	40	1 & 2	Unit-1: Question 1 or 2	20			
	Total Marks	100	3 & 4	Unit-2: Question 3 or 4	20			
			5 & 6	Unit-3: Question 5 or 6	20			
			7 & 8	Unit-4: Question 7 or 8	20			
7.0			9 & 10	Unit-5: Question 9 or 10	20			
				Total Marks	100			





20110-2019/0	00 40 de 40 d	SEMESTER: II		
		SEMESTER: II		
Course Code	: 22ME2D13T	INDUSTRY 4.0	:	100
Credits L-T-P	: 3-0-0	SEE Marks	:	100
Hours	: 42L	Elective D (Global Elective) SEE Durations	:	3 Hrs
Facu	ılty Coordinator:	Dr. Gopalakrishna H D		
	_	UNIT - I		8 Hrs

#### Fundamentals of Industry 4.0

Introduction, Industry 4.0, RAMI 4.0 (Reference Architecture Model Industry 4.0), Servitization, Product Service-System (PSS) Industry 4.0 across the Sectors Introduction, Transportation 4.0: Multimodal Transportation Systems, Rail 4.0, Digital Transformation of Railways, Logistics 4.0 (Implications), Fundamentals of Industry 4.0, Introduction, Industry 4.0, RAMI 4.0 (Reference Architecture Model Industry 4.0), Servitization, Product Service-System (PSS)

Industry 4.0 across the Sectors

Introduction, Transportation 4.0: Multimodal Transportation Systems, Rail 4.0, Digital Transformation of Railways, Logistics 4.0 (Implications)

UNIT - II 8 Hrs

The Concept of the IIoT: Modern Communication Protocols, Wireless Communication Technologies, Proximity Network Communication Protocols, TCP/IP, API: A Technical Perspective, Middleware Architecture.

UNIT - III 8 Hrs

Data Analytics in Manufacturing: Introduction, Power Consumption in manufacturing, Anomaly Detection in Air Conditioning, Smart Remote Machinery Maintenance Systems with Komatsu, Quality Prediction in Steel Manufacturing. Internet of Things and New Value Proposition, Introduction, Internet of Things Examples, IoTs Value Creation Barriers: Standards, Security and Privacy Concerns.

Advances in Robotics in the Era of Industry 4.0, Introduction, Recent Technological Components of Robots, Advanced Sensor Technologies, Artificial Intelligence, Internet of Robotic Things, Cloud Robotics.

UNIT - IV 9 Hrs

Additive Manufacturing Technologies and Applications: Introduction, Additive Manufacturing (AM) Technologies, Stereo lithography, 3DP, Fused Deposition Modeling, Selective Laser Sintering, Laminated Object Manufacturing, Laser Engineered Net Shaping, Advantages of Additive Manufacturing, Disadvantages of Additive Manufacturing.

Advances in Virtual Factory Research and Applications, The State of Art, The Virtual Factory Software, Limitations of the Commercial Software.

UNIT - V 9 Hrs

Augmented Reality: Definitions and application of AR, VR, MR, Limitations of AR, VR, Hardware devices and Software systems, Technical issues and challenges in AR, Industrial applications, IoT and the Need for Data Rationalization Internet of Things (IoT), Internet of Things Vision, Internet of Things (IoT) Frameworks, Architecture of Internet of Things (IoT), Visualizing the Internet of Things (IoT), Essential Technologies of the Internet of Things (IoT), Key Technologies Involved in Internet of Things, Enablers of IoT, Collaborative Operations, Training.

Smart Factories: Introduction, Smart factories in action, Importance, Real world smart factories, The way forward.

A Roadmap: Digital Transformation, Transforming Operational Processes, Business Models, Increase Operational Efficiency, Develop New Business Models.

## **Course Outcomes:**

#### After going through this course the student will be able to:

CO1	:	Understand the opportunities, challenges brought about by Industry 4.0 for benefits of organizations and
		individuals
CO2	:	Analyze the effectiveness of Smart Factories, Smart cities, Smart products and Smart services
CO3	:	Apply the Industrial 4.0 concepts in a manufacturing plant to improve productivity and profits
CO4	:	Evaluate the effectiveness of Cloud Computing in a networked economy

#### Reference Books:

- 1. Alasdair Gilchrist, Industry 4.0 The Industrial Internet Of Things, Apress Publisher, ISBN-13 (pbk): 978-1-4842-2046-7
- 2. Alp Ustundag, Emre Cevikcan, Industry 4.0: Managing The Digital Transformation, Springer, 2018 ISBN 978-3-319-57869-9.
- 3.Ovidiu Vermesan and Peer Friess, Designing the industry Internet of things connecting the physical, digital and virtual worlds, Rivers Publishers, 2016 ISBN 978-87-93379-81-7
- 4.Christoph Jan Bartodziej, The concept Industry 4.0- An Empirical Analysis of Technologies and Applications in Production Logistics, Springer Gabler, 2017 ISBN 978-3-6581-6502-4.

MVE., M. Tech. 2022 SCHEME Page 77 of 99



Scheme of Continuous Internal Evaluation (CIE): 20 + 40 + 40 = 100

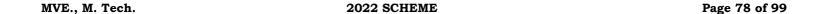
**QUIZZES:** Quizzes will be conducted in online/offline mode. Two quizzes will be conducted & Each Quiz will be evaluated for 10 Marks. The sum of two quizzes will be the Final Quiz marks.

**TESTS:** Students will be evaluated in test, descriptive questions with different complexity levels (Revised Bloom's Taxonomy Levels: Remembering, Understanding, Applying, Analyzing, Evaluating, and Creating). Two tests will be conducted. Each test will be evaluated for 50 Marks, adding upto 100 marks. Final test marks will be reduced to 40 Marks.

**EXPERIENTIAL LEARNING:** Students will be evaluated for their creativity and practical implementation of the problem. Case study-based teaching learning and Program specific requirements (15), Video based seminar/presentation/demonstration (25) adding upto 40 marks.

**Scheme of Semester End Examination (SEE) for 100 marks:** The question paper will have FIVE questions with internal choice from each unit. Each question will carry 20 marks. Student will have to answer one full question from each unit.

		ric for	CIE &	SEE Theory courses				
RUBRIC for CIE				RUBRIC for SEE				
SLNo	Content	Marks	Q. No	Contents	Marks			
1	Quizzes - Q1 & Q2	20	Pach unit consists of 1 wo questions of 20 marks each. Answer					
2	Tests - T1 & T2	40		full questions selecting ONE from each unit (1 to 5).				
3	Experiential Learning - EL1 & EL2	40	1 & 2	Unit-1: Question 1 or 2	20			
	Total Marks	100	3 & 4	Unit-2: Question 3 or 4	20			
			5 & 6	Unit-3: Question 5 or 6	20			
			7 & 8	Unit-4: Question 7 or 8	20			
10			9 & 10	Unit-5: Question 9 or 10	20			
				Total Marks	100			





			SEMESTER: II			
Course Code	:	22MVE24L	Analog Layout Design Lab	CIE Marks	:	50
Credits L-T-P	:	1 - 0 - 1	Analog Layout Design Lab	SEE Marks	:	50
Hours	:	28P	(Coding / Skill Laboratory)	SEE Durations	:	3 Hrs
Facu	lt;	y Coordinator:	Dr. Arun Kumar P.Chavan			
						8 Hrs

- 1. Design a standard cell layout of Inverter and AND gate using 45nm CMOS technology.
- 2. Design a standard cell layout of AOI/OAI using 45nm CMOS technology
- 3. Design a current mirror circuit and perform post layout simulation using 45nm CMOS technology.
- 4. Design a single stage differential amplifier and perform post layout simulation using 45nm CMOS technology.
- 5. Design a band gap reference circuit and perform post layout simulation using 45nm CMOS technology.
- 6. Designs a five stage single ended VCO and perform post layout simulation using 45nm CMOS technology.
- 7. Design a 6T Bit cell circuit and perform post layout simulation using 45nm CMOS technology.
- 8. Design a two stage op-amp and perform post layout simulation using 45nm CMOS technology.

# Course Outcomes:

After going thro	ugh this course the student will be able to:
CO1	Apply the knowledge in layout design concepts such as antenna effect, latch-up,
	Electro-Migration, IR drop and self heat.
CO2	Analyze the challenges in deep sub micron process using well proximity effect, LOD and
	Shallow trench isolation.
CO3	Verify chip layout design using all physical verification concepts and tools.
CO4	Design optimized analog circuit layouts of VCO, Memory, BGR and current mirror.

Scheme of Continuous Internal Evaluation (CIE- Laboratory): Only LAB Course 30 + 10 + 10 = 50. The Laboratory session is held every week as per the timetable and the performance of the student is evaluated in every session. The average of marks over number of experiments conducted over the weeks is considered for 30 Marks i.e (Lab Report, Observation & Analysis). The students are encouraged to implement additional innovative experiments in the lab (10 marks). At the end of the semester a test is conducted for 10 Marks (Lab Test). This adds to 50 Marks.

Scheme of Semester End Examination (SEE- Laboratory): Only LAB Course 40 + 10 =50. Students will be evaluated for Write-up, Experimental Setup, Experiment Conduction with Results, Analysis & Discussions for 40 Marks and Viva will be conducted for 10 Marks adding to 50 Marks.

Onler I	AR Co	14000 TI	ith EC	) Marks

	RUBRIC FOR CIE	RUBRIC FOR SEE		
S1.No	Content	Marks	Content	Marks
1	Write Up, Setup, Conduction Results, Analysis & Discussions	30	1. Write Up, Setup, Conduction	
2	Innovative Experiment/Concept Design & Implementation	10	2. Results, Analysis & Discussions	40
3	Laboratory Internal	10	Viva Voce	10
	Total Marks	50	Total Marks	50

**2022 SCHEME** MVE., M. Tech. Page 79 of 99



			SEMESTER: II			
Course Code		22HSS25T	PROFESSIONAL SKILL	CIE Marks	••	50
Credits L-T-P	:	2-0-0	DEVELOPMENT- I	SEE Marks	:	50
Hours	:	28L	Common Course to all M.Tech Programs	SEE Durations	:	2 Hrs
Facul	lty	Coordinator:	Dr. C.Bindu Ashwini	•		
			UNIT - I			4 Hrs

Communication Skills: Basics of Communication, Personal Skills & Development, Presentation Skills – Introduction, Application, Simulation, Attitudinal Development, Self Confidence, SWOC analysis. Resume Writing: Understanding the basic essentials for a resume, Resume writing tips Guidelines for better presentation of facts. Theory and Applications.

UNIT - II 8 Hrs

Quantitative Aptitude and Data Analysis: Number Systems, Math Vocabulary, fraction decimals, digit places etc. Simple equations – Linear equations, Elimination Method, Substitution method, Inequalities. Reasoning – a. Verbal - Blood Relation, Sense of Direction, Arithmetic & Samp; Alphabet. b. Non- Verbal reasoning - Visual Sequence, Visual analogy and classification. Analytical Reasoning - Single & Samp; Multiple comparisons, Linear Sequencing.

Logical Aptitude, - Syllogism, Venn-diagram method, Three statement syllogism, Deductive and inductive reasoning. Introduction to puzzle and games organizing information, parts of an argument, common flaws, arguments and assumptions.

Verbal Analogies/Aptitude – introduction to different question types – analogies, Grammar review, sentence completions, sentence corrections, antonyms/synonyms, vocabulary building etc. Reading Comprehension, Problem Solving,

UNIT - III 6 Hrs

Interview Skills: Questions asked & Drofessional, Dress code in interview, Professional attire and Grooming, Behavioral and technical interviews, Mock interviews - Mock interviews with different Panels. Practice on Stress Interviews, Technical Interviews, and General HR interviews

UNIT - IV 5 Hrs

Interpersonal and Managerial Skills: Optimal co-existence, cultural sensitivity, gender sensitivity; capability and maturity model, decision making ability and analysis for brain storming; Group discussion(Assertiveness) and presentation skills;

UNIT - V

Motivation: Self-motivation, group motivation, Behavioral Management, Inspirational and motivational speech with conclusion. (Examples to be cited). Leadership Skills: Ethics and Integrity, Goal Setting, leadership ability.

### **Course Outcomes:**

## After going through this course the student will be able to:

CO1	• •	Develop professional skill to suit the industry requirement.
CO2	:	Analyze problems using quantitative and reasoning skills
CO3	:	Develop leadership and inter personal working skills.
CO4	:	Demonstrate verbal communication skills with appropriate body language.

#### Reference Books:

- 1. The 7 Habits of Highly Effective People, Stephen R Covey Free Press, 2004 Edition, ISBN: 0743272455
- 2. How to win friends and influence people, Dale Carnegie General Press, 1st Edition, 2016, ISBN: 9789380914787
- 3. Crucial Conversation: Tools for Talking When Stakes are High, Kerry Patterson, Joseph Grenny, Ron Mcmillan 2012 Edition, McGraw-Hill Publication ISBN: 9780071772204
- 4. Ethnus, Aptimithra: Best Aptitude Book ,2014 Edition, Tata McGraw Hill ISBN: 9781259058738



Phase *	Activity
	Test 1 is conducted after the completion of 9 hours of training programme (3
т	Classes). Question paper will have two parts. Part A will be Quiz for 10 Marks and
1	Part B for 50 Marks Descriptive answers.
	Test 2 is conducted after the completion of 18 hours of training programme (6 Classes).
TT	Question paper will have two parts. Part A will be Quiz for 10 Marks and Part B for 50
II	Marks Descriptive answers. Total test marks will be reduced to 30 Marks and Total Qui
	marks will be 20 Marks. Final CIE would be 50 Marks
	CIE marks 20 Quiz + 30 Test = 50 Marks
emester E	<b>nd Examination:</b> SEE is conducted for 50 Marks for a duration of 2 hours.





		SEMESTER: III	•		
Course Code	: 22MVE31T	Algorithms for VLSI Design Automation	CIE Marks	:	100
Credits L-T-P	: 3- 1 - 0	Algorithms for VLSI Design Automation	SEE Marks	:	100
Hours	: 42L+28T	Professional Core - 5	SEE Durations	:	3 Hrs
Facu	ılty Coordinator:	Dr. Shilpa D.R	•		
		UNIT - I			9 Hrs

Architectural level design &Scheduling Algorithms:Introduction to architectural level design, A model for scheduling problems, Scheduling without and with resource constraints, Scheduling algorithms for extended sequencing models, Scheduling pipelined circuits, Resource sharing and binding.

UNIT - II 9 Hr

Data Structure and Basic Algorithms: Basic Terminology, Graph Search Algorithms, Computational Geometry Algorithms, Basic Data structures. Partitioning: Problem Formulation, Classification of Partitioning Algorithms, Group migration Algorithms, Simulated Annealing and evolution algorithm, other partitioning algorithms

UNIT - III 8 Hrs

Floor Planning and Pin Assignment: Problem formulation, classification, Constraint based, Integer programming based, rectangular Dualization, simulated evolution floor planning algorithms. Placement: Problem formulation, Classification, Simulation based, Partitioning based Placement Algorithms

UNIT - IV 8 Hrs

Global Routing: Problem formulation, Classification, Maze routing Algorithms, Line Probe Algorithms, shortest path-based Algorithms, Steiner tree-based Algorithms Detailed Routing: Problem formulation, Classification single Layer routing, General river routing, Single row routing

UNIT - V 8 Hrs

Channel, Clock and Power Routing: Two-layer channel routing Algorithms, Design considerations for the clocking system, delay calculation for clock trees, Problem formulation, Clock routing Algorithms, H-tree based Algorithms, MMM Algorithms, Geometric matching based Algorithms, Introduction to compaction, shadow propagation algorithm.

#### **Course Outcomes:**

After going through this course the student will be able to:

CO1	: Analyze each stage of VLSI design flow to develop a CAD tool for physical design.
CO2	: Apply design knowledge to develop algorithms for VLSI design automation.
CO3	Evaluate the algorithms for optimizing VLSI design with respect to speed, power and area.
CO4	: Create an optimized VLSI IC design technique using various algorithms.

#### **Reference Books**

- 1. Synthesis and Optimization of Digital Circuit, 1994, Giovanni De Micheli, McGraw-Hill, ISBN: 10-0070163332
- 2. Algorithms for VLSI Physical Design Automation, N.A. Sherwani, 2002, Kluwar Academic Publishers, ISBN: 0-7923-8393-1
- 3. An Introduction to VLSI Physical Design, M Sarraf Zadeh, C K Wong, 1996, McGraw Hill, ISBN:0070571945
- 4. Algorithms for VLSI Design Automation , S.H. Gerez, 1998, John Wiley & Sons, ISBN: 978-0-471-98489-4

## Scheme of Continuous Internal Evaluation (CIE): 20 + 40 + 40 = 100

**QUIZZES:** Quizzes will be conducted in online/offline mode. Two quizzes will be conducted & Each Quiz will be evaluated for 10 Marks. The sum of two quizzes will be the Final Quiz marks.

**TESTS:** Students will be evaluated in test, descriptive questions with different complexity levels (Revised Bloom's Taxonomy Levels: Remembering, Understanding, Applying, Analyzing, Evaluating, and Creating). Two tests will be conducted. Each test will be evaluated for 50 Marks, adding upto 100 Marks. Final test marks will be reduced to 40 Marks.

**EXPERIENTIAL LEARNING:** Students will be evaluated for their creativity and practical implementation of the problem. Case study-based teaching learning and Program specific requirements (15), Video based seminar/presentation/demonstration (25) adding upto 40 marks.

**Scheme of Semester End Examination (SEE) for 100 marks:** The question paper will have FIVE questions with internal choice from each unit. Each question will carry 20 marks. Student will have to answer one full question from each unit.

MVE., M. Tech. 2022 SCHEME Page 82 of 99

Rubric for CIE & SEE Theory courses RUBRIC for CIE RUBRIC for SEE SLNo Content Marks Q. No Contents Morks Quizzes - Q1 & Q2 20 Each unit consists of TWO questions of 20 Marks each. Answer FIVE full questions selecting ONE from each unit (1 to 5). Tests - T1 & T2 40 Experiential Learning - EL1 & EL2 40 1 & 2 Unit-1: Question 1 or 2 20 3 & 4 Unit-2: Question 3 or 4 20 100 **Total Marks** 5 & 6 Unit-3: Question 5 or 6 20 7 & 8 Unit-4: Question 7 or 8 20 9 & 10 Unit-5: Question 9 or 10 20 100 **Total Marks** 





		SEMESTER: III		•
Course Code	: 22MVE3E1T	VI SI Tooting	CIE Marks	: 100
Credits L-T-P	: 3- 1 - 0	VLSI Testing	SEE Marks	: 100
Hours	: 42L+28T	Elective E (Professional Elective)	SEE Durations	: 3 Hrs
Facu	lty Coordinator:	Prof. Sujatha Hiremath		-
		UNIT - I		9 Hrs

Introduction to Testing: Role of testing VLSI circuits, VLSI trends affecting testing, Importance of testing, Testing Philosophy, yield and Reject ratio. Fault Modeling- Functional Testing, Structural Testing, Types of Fault Models, Stuck-at Faults, Bridging Faults, cross point faults, Fault Equivalence, Fault Dominance and checkpoint theorem.

UNIT - II 9 Hrs

Combinational Circuit Test Generation: A Basic ATPG Algorithm, Boolean Difference, Path Sensitization Methods, Roth's D- Algorithm, PODEM. Sequential ATPG: Time Frame Expansin. Testability Measure – Controllability, Observability, and SCOAP measures for combinational and sequential circuits, Probability-based Testability Analysis.

UNIT - III 8 Hrs

Fault Simulation- Fault Simulation algorithm- Serial, Parallel, Deductive and Concurrent Fault Simulation, Comparison of fault simulation. Design for Testability- Ad-hoc, Structured DFT- Scan method, Scan Design Rules, Overheads of Scan Design, partial scan methods, multiple chain scan methods.

UNIT - IV 8 Hrs

Built in self-test: BIST Design rules, Test pattern generation for BIST, Output response analysis, BIST Architectures: Without scan chains, with scan chains and using Register reconfiguration. Boundary Scan Standard - TAP Controller, Test Instructions, IEEE 1149.1 standard

UNIT - V 8 Hrs

Memory Testing & BIST: Introduction, RAM functional fault models & Test Algorithms, March Test. Memory BIST. Fault Diagnosis Logical Level Diagnosis, Diagnosis by UUT reduction, Fault Diagnosis for Combinational Circuits

#### **Course Outcomes:**

After going through this course the student will be able to:

	: Apply the knowledge of testing, fault modeling & fault coverage.
CO2	: Analysis of various fault simulation methods, different testability analysis and self testing
	Digital circuits.
CO3	: Develop an algorithm for fault detection and analysis of scan design and its limitations.
CO4	: Design of different ATPG, and knowledge about different methods of BIST and Memory BIST
	associated with testing.

#### Reference Books

- 1. M. L. Bushnell and V. D. Agrawal, Essentials of Electronic Testing for Digital, Memoryand Mixed-Signal VLSI Circuits, Kluwer Academic Publishers, 2000, ISBN:0-7923-7991-8. 2
- 2. L. T. Wang, C. W. Wu, and X. Wen, VLSI Test Principles and Architectures, Morgan Kaufmann, 2006, ISBN-13: 978-0-12-370597-6
- 3. Parag.K.Lala, Digital Circuit Testing and Testability, Academic Press
- 4. M. Abramovici, M. A. Breuer, and A. D. Friedman, Digital Systems Testing and Testable Design, Computer Science Press, 1990, ISBN: 0-7167-8179-4

MVE., M. Tech. 2022 SCHEME Page 84 of 99

Scheme of Continuous Internal Evaluation (CIE): 20 + 40 + 40 = 100

**QUIZZES:** Quizzes will be conducted in online/offline mode. Two quizzes will be conducted & Each Quiz will be evaluated for 10 Marks. The sum of two quizzes will be the Final Quiz marks.

**TESTS:** Students will be evaluated in test, descriptive questions with different complexity levels (Revised Bloom's Taxonomy Levels: Remembering, Understanding, Applying, Analyzing, Evaluating, and Creating). Two tests will be conducted. Each test will be evaluated for 50 Marks, adding upto 100 Marks. Final test marks will be reduced to 40 Marks.

**EXPERIENTIAL LEARNING:** Students will be evaluated for their creativity and practical implementation of the problem. Case study-based teaching learning and Program specific requirements (15), Video based seminar/presentation/demonstration (25) adding upto 40 marks.

**Scheme of Semester End Examination (SEE) for 100 marks:** The question paper will have FIVE questions with internal choice from each unit. Each question will carry 20 marks. Student will have to answer one full question from each unit.

RUBRIC for CIE				RUBRIC for SEE	
SLNo	Content	Marks	Q. No	Contents	Marks
1 Quizzes - Q1 & Q2 20 Each unit consists of TWO questions of 20 Marks each. Answer FIVE					
2	Tests - T1 & T2	40		full questions selecting ONE from each unit (1 to 5	i).
3	Experiential Learning - EL1 & EL2	40	1 & 2	Unit-1: Question 1 or 2	20
	Total Marks	100	3 & 4	Unit-2: Question 3 or 4	20
			5 & 6	Unit-3: Question 5 or 6	20
			7 & 8	Unit-4: Question 7 or 8	20
			9 & 10	Unit-5: Question 9 or 10	20



SEMESTER: III							
Course Code	: 22MVE3E2T	High Speed Digital Design	CIE Marks :	100			
Credits L-T-P	: 3- 1 - 0	High Speed Digital Design	SEE Marks :	100			
Hours	: 42L+28T	Elective E (Professional Elective)	SEE Durations :	3 Hrs			
Faculty Coordinator: Dr. Srividya P							
UNIT - I							

Introduction to high speed digital design: Frequency, time and distance issues in digital VLSI design. Capacitance and inductance effects, high speed properties of logic gates, speed and power. Modeling of wires, geometry and electrical properties of wires, Electrical models of wires, transmission lines, lossless LC transmission lines, lossy RLC transmission lines and special transmission lines.

UNIT - II 9 Hrs

Power distribution and Noise: Power supply network, local power regulation, IR drops, area bonding. On-chip bypass capacitors and symbiotic bypass capacitors. Power supply isolation. Noise sources in digital systems, power supply noise, crosstalk and inter symbol interference. Power distribution on chips, Transient Power analysis, cross talk and Ground bounce.

UNIT - III 8 Hrs

Signaling convention and circuits: Signaling modes for transmission lines, signaling over lumped transmission media, signaling over RC interconnect, driving lossy LC lines, simultaneous bi-directional signaling terminations, transmitter and receiver circuits.

UNIT - IV 8 Hrs

Non Clocked & Clocked Logic styles: (i) Non clocked Logic Styles: Static CMOS structures: Static Combinatorial CMOS Logic, Pulsed Static Logic. DCVS Logic: Differential Cascode Voltage-Switched Logic, Differential Split Level Logic, Cascode Non-Threshold Logic. Non-Clocked Pass Gate Families: CMOS Pass Gate and Transmission Gate Logic, DCYS Logic with the Pass Gate, Complementary Pass Gate Logic, Swing-Restored Pass Gate Logic, Energy-Economized Pass Transistor Logic. (ii) Clocked Logic Styles: Single-Rail Domino Logic: Domino CMOS, Multiple Output Domino Logic, Compound Domino Logic, Noise Tolerant Precharge Logic. Dual-Rail Domino Structures: Differential Domino, Cross-Coupled Domino, Modified Dual-Rail Domino.

UNIT - V 8 Hrs

Latching Strategies: Basic Latch Design: Storage Elements, Static and Dynamic Latches, Latch, Noise/Robust Design, Latch Implementation Latching single-ended logic: pseudo Inverter Latch, True Single Phase Clocking, Double-Edge-Triggered Flip-Flops Differential Logic: DCVS Latches, Static Ram Latches, Ratio Insensitive Differential Latch, Differential Flip-Flops

#### **Course Outcomes:**

After going through this course the student will be able to:

CO1	: Analyse the special requirements that are imposed on high speed digital design.
CO2	: Analyze the characteristics of transmission lines, Power supply network and Noise sources in
	digital systems.
CO3	: Apply different Clocked & non clocked digital Logics in designs
CO4	: Evaluate the performance of various transmission lines and digital circuits.

### Reference Books

- 1. William S. Dally & John W. Poulton, "Digital Systems Engineering", Cambridge University Press, 1998. ISBN 0-521-59292-5.
- 2. Kerry Bernstein, Keith M. Carrig, Christopher M. Durham, Patrick R. Hansen, David Hogenmiller, Edward J. Nowak, Norman J. Rohrer., "High Speed CMOS Design Styles", Kluwer Academic Publishers in 1999, ISBN 978-1-4613-7549-4.
- 3. Masakazu Shoji, "High Speed Digital Circuits", Addison Wesley Publishing Company, 1996. ISBN 978-0201634839.
- 4. Howard Johnson & Martin Graham, "High Speed Digital Design" A Handbook of Black Magic, Prentice Hall PTR, 1993.



Scheme of Continuous Internal Evaluation (CIE): 20 + 40 + 40 = 100

**QUIZZES:** Quizzes will be conducted in online/offline mode. Two quizzes will be conducted & Each Quiz will be evaluated for 10 Marks. The sum of two quizzes will be the Final Quiz marks.

**TESTS:** Students will be evaluated in test, descriptive questions with different complexity levels (Revised Bloom's Taxonomy Levels: Remembering, Understanding, Applying, Analyzing, Evaluating, and Creating). Two tests will be conducted. Each test will be evaluated for 50 Marks, adding upto 100 Marks. Final test marks will be reduced to 40 Marks.

**EXPERIENTIAL LEARNING:** Students will be evaluated for their creativity and practical implementation of the problem. Case study-based teaching learning and Program specific requirements (15), Video based seminar/presentation/demonstration (25) adding upto 40 marks.

**Scheme of Semester End Examination (SEE) for 100 marks:** The question paper will have FIVE questions with internal choice from each unit. Each question will carry 20 marks. Student will have to answer one full question from each unit.

Rubric	for C	IE &	SEE	Theory	courses	
						•

	RUBRIC for CIE		RUBRIC for SEE			
SLNo	Content	Marks	Q. No	Contents	Merks	
1	Quizzes - Q1 & Q2	20	Each u	nit consists of TWO questions of 20 Marks each. Ans	wer FIVE	
2	Tests - T1 & T2	40		full questions selecting ONE from each unit (1 to 5).		
3	Experiential Learning - EL1 & EL2	40	1 & 2	Unit-1: Question 1 or 2	20	
	Total Marks	100	3 & 4	Unit-2: Question 3 or 4	20	
			5 & 6	Unit-3: Question 5 or 6	20	
			7 & 8	Unit-4: Question 7 or 8	20	
			9 & 10	Unit-5: Question 9 or 10	20	
				Total Marks	s 100	



SEMESTER: III							
Course Code : 22MVE3	E3T RFIC Design	CIE Marks : 100					
Credits L-T-P : 3-1-0	RFIC Design	SEE Marks : 100					
Hours : 42L+28T	Elective E (Professional Elective)	SEE Durations : 3 Hrs					
Faculty Coordinator: Dr. Chinmaye R							
UNIT - I							

Basic concepts in RF design - Units in RF design, Nonlinearity and Time Variance, Effects of nonlinearity – harmonic distortion, gain compression – 1 dB compression point, desensitization, blocking, cross modulation, intermodulation – third intercept point, cascaded nonlinear stages – IM spectra in a cascade. Noise in RF circuits - Representation of noise in circuits – input referred noise, Noise figure, Noise figure of cascaded stages, Noise figure of lossy circuits, Sensitivity, dynamic range – spurious free dynamic range (SFDR).

UNIT - II 9 Hrs

Transceiver architectures – channel selection and band selection, Heterodyne – constant LO and constant IF downconversion, problem of image, image rejection vs channel selection, dual IF topology, Homodyne – simple homodyne and homodyne with quadrature down conversion, issues in homodyne receivers, Image Reject – Hartley & Weaver architecture. Transmitter architectures - Direct conversion and two-step transmitters. Review of two port parameters and their significance. Nanoscale MOSFETs - Parasitic resistances (Rs, Rd, Rg), parasitic capacitances (Cgs, Cgd,), simplified and extrinsic small-signal models. High-frequency figures of merit: fT and fMAX

UNIT - III 8 Hrs

Matching networks – Passive RLC circuits, impedance transformation – Quality factor, series to parallel conversion, basic matching networks- L, Pi-match networks – design example. Low noise Amplifier - Performance parameters, Problem of Input matching, CS stage with inductive load, Cascode CS stage with inductive degeneration (MOSFET circuits only), Noise figure calculation, Amplifier bandwidth extension techniques, Millimeter Wave LNAs

UNIT - IV 8 Hrs

Mixer - Performance parameters, Mixer noise figures, single balanced and double balanced (active and passive) – working (MOSFET circuits only), Millimeter Wave Mixers. Oscillators - Performance parameters, Feedback view and one port view of oscillators, Cross coupled oscillator, three point oscillators, (MOSFET circuits only), Ring oscillators.

UNIT - V

Phase Locked Loops - Basic concepts - Phase detector, Type I PLL, Dynamics of simple PLL, Drawbacks of simple PLL, Type II PLLs - PFD, charge pump, charge pump PLL, PFD/CP Nonidealities (concepts only) – Up and Down Skew and Width Mismatch, Charge Injection and clock feedthrough.

#### **Course Outcomes:**

After going through this course the student will be able to:

CO1	: Investigate the functionality of a typical RF system.
CO2	: Analyze CMOS circuits and its impact on Radio frequency and Millimeter Wave IC design.
CO3	: Design and implement various circuit blocks for RF transceiver chain with specification.
CO4	Evaluate the different performance parameters used in RF design.

## Reference Books

- 1. Behzad Razavi, "RF Microelectronics", 2nd Edition Pearson Education, 2012, ISBN: 13:9780137134731
- 2. Thomas H Lee , "The Design of CMOS Radio Frequency Integrated Circuits", 2nd Edition, Cambridge University Press, 2004, ISBN: 9780511817281
- 3. John Rogers ,CalvinPlett, "Radio Frequency Integrated Circuits Design", Artech House, 2003, ISBN : 1-58053-502-x
- 4. S. Voinigescu, "High-Frequency Integrated Circuits", The Cambridge RF and Microwave Engineering Series, 1st edition, 2013, ISBN: 978-0521873024

**Total Marks** 

100

Scheme of Continuous Internal Evaluation (CIE): 20 + 40 + 40 = 100

**QUIZZES:** Quizzes will be conducted in online/offline mode. Two quizzes will be conducted & Each Quiz will be evaluated for 10 Marks. The sum of two quizzes will be the Final Quiz marks.

**TESTS:** Students will be evaluated in test, descriptive questions with different complexity levels (Revised Bloom's Taxonomy Levels: Remembering, Understanding, Applying, Analyzing, Evaluating, and Creating). Two tests will be conducted. Each test will be evaluated for 50 Marks, adding upto 100 Marks. Final test marks will be reduced to 40 Marks.

**EXPERIENTIAL LEARNING:** Students will be evaluated for their creativity and practical implementation of the problem. Case study-based teaching learning and Program specific requirements (15), Video based seminar/presentation/demonstration (25) adding upto 40 marks.

**Scheme of Semester End Examination (SEE) for 100 marks:** The question paper will have FIVE questions with internal choice from each unit. Each question will carry 20 marks. Student will have to answer one full question from each unit.

	RUBRIC for CIE		RUBRIC for SEE			
SLNo	Content	Morks	Q. No	Contents	Morks	
1	Quizzes - Q1 & Q2	20	Each u	nit consists of TWO questions of 20 Marks e	ach. Answer FIVE	
2	Tests - T1 & T2	40		full questions selecting ONE from each un	it (1 to 5).	
3	Experiential Learning - EL1 & EL2	40	1 & 2	Unit-1: Question 1 or 2	20	
	Total Marks	100	3 & 4	Unit-2: Question 3 or 4	20	
			5 & 6	Unit-3: Question 5 or 6	20	
			7 & 8	Unit-4: Question 7 or 8	20	
			9 & 10	Unit-5: Question 9 or 10	20	

MVE., M. Tech. 2022 SCHEME Page 89 of 99



	SEMESTER: III							
Course Code :	22MVE3E4T	Signal Processing & ML on Microcontrollers	CIE Marks	: 100				
Credits L-T-P :	3- 1 - 0	Signal Processing & ML on Microcontrollers	SEE Marks	: 100				
Hours :	42L+28T	Elective E (Professional Elective)	SEE Durations	: 3 Hrs				
Facult	Faculty Coordinator: Prof. Mahendra B M							
UNIT - I								

Introduction: ARM Profiles, ARM Cortex M Family, Digital Signal Controller Vs Digital Signal Processor, CMSIS, TI Math and DSP Libraries Analog Input and Output Digital Signal Processing System, Data Representation, Stereo Codecs Input and Output, Data communication using Polling, Interrupts, DMA Practice: STM32F407 Discovery, WM5102 Codecs Programming Examples: Configuration of Codecs, Real Time Input and Output, Demonstration of Polling, Interrupts and DMA based IO. Fixed point tool box in MATLAB.

UNIT - II 9 Hrs

Sampling, Reconstruction and Aliasing - Time and Frequency Domains, Fast Fourier Transform - Derivation of Radix-2 Practice: Sampling and Aliasing – Generating Sinusoids of Arbitrary Frequency, Step Response of the WM5102 Antialiasing Filter, Discrete Fourier Transform of a Sequence of Real Numbers, FFT of A Signal in Real-Time, Spectral Leakage

UNIT - III 8 Hrs

Introduction: Overview of Linear Regression model and model estimations, Neural Network Model, Decision tree and Random Forests (Signal processing Perspective), Introduction to TinyML, Tensor Flow, Keras.

UNIT - IV 8 Hrs

Model & Application development: ML/ DL work flow, Building and training a model, Machine Learning Tool chain, Building and training an application, Deployment on Microcontrollers.

UNIT - V 8 Hrs

Tensor flow Lite for Microcontrollers: Building and training the models for applications, Optimizing Latency, Optimizing Energy Usage, Optimizing Model and Binary Size, Debugging, Privacy, Security and Deployment.

#### **Course Outcomes:**

After going through this course the student will be able to:

CO1	: Identify different blocks of signal processing chain and constructs of tiny ML.		
CO2	valuate the architecture of ARM CPUs to identify their suitability for realizing signal		
	processing and ML applications.		
CO3	: Realize signal processing operations and ML applications on different architectures by making		
	use of software libraries.		
CO4	: Design and analyze the applications to realize on embedded development boards.		

### Reference Books

- 1.Donald S Reay, Digital Signal Processing on using ARM Cortex M4, 2016, John Wiley & Sons, ISBN 978-1-118-85904-9
- 2. ARM-based Digital Signal Processing Lab-in-a-Box, ARM University Program, World Wide Education Program, ISBN- 10: 9780470936863
- 3. Technical reference manual for ARM processor cores including Cortex M, Wolfson PI Codec, Keil Products
- 4. Pete Warden, TinyML: Machine Learning with TensorFlow Lite on Arduino and Ultra-Low-Power Microcontrollers, O'Reilly Media; 1st edition, ISBN-10 : 1492052043, ISBN-13 : 978-1492052043

## Scheme of Continuous Internal Evaluation (CIE): 20 + 40 + 40 = 100

**QUIZZES:** Quizzes will be conducted in online/offline mode. Two quizzes will be conducted & Each Quiz will be evaluated for 10 Marks. The sum of two quizzes will be the Final Quiz marks.

**TESTS:** Students will be evaluated in test, descriptive questions with different complexity levels (Revised Bloom's Taxonomy Levels: Remembering, Understanding, Applying, Analyzing, Evaluating, and Creating). Two tests will be conducted. Each test will be evaluated for 50 Marks, adding upto 100 Marks. Final test marks will be reduced to 40 Marks.

**EXPERIENTIAL LEARNING:** Students will be evaluated for their creativity and practical implementation of the problem. Case study-based teaching learning and Program specific requirements (15), Video based seminar/presentation/demonstration (25) adding upto 40 marks.

MVE., M. Tech. 2022 SCHEME Page 90 of 99

**Scheme of Semester End Examination (SEE) for 100 marks:** The question paper will have FIVE questions with internal choice from each unit. Each question will carry 20 marks. Student will have to answer one full question from each unit.

	RUBRIC for CIE			RUBRIC for SEE	
SLNo	Content	Marks	Q. No	Contents	Marks
1	Quizzes - Q1 & Q2	20	Each u	nit consists of TWO questions of 20 Marks each. An	swer FIVE
2 Tests - T1 & T2		40		full questions selecting ONE from each unit (1 to 5	)-
3	Experiential Learning - EL1 & EL2	40	1 & 2	Unit-1: Question 1 or 2	20
	Total Marks	100	3 & 4	Unit-2: Question 3 or 4	20
		•	5 & 6	Unit-3: Question 5 or 6	20
			7 & 8	Unit-4: Question 7 or 8	20
			9 & 10	Unit-5: Question 9 or 10	20
				Total Mari	ks 100





SEMESTER: III							
Course Code	:	22MVE3E5T	MEMS and Smart Systems	CIE Marks	:	100	
Credits L-T-P : 3- 1 - 0		3-1-0	MEMS and Smart Systems	SEE Marks	:	100	
Hours	:	42L+28T	Elective E (Professional Elective)	SEE Durations	:	3 Hrs	
Faculty Coordinator: Dr. Ramavenkateswaran N							
UNIT - I						9 Hrs	

Introduction to Micro and Smart Systems: Introduction, Microsystem vs MEMS, Smart Materials, structures and system, Integrated Microsystems, Application of Smart Materials and Microsystems. Feynman's vision, Evolution of micro-manufacturing. Multi-disciplinary aspects. Applications areas. Commercial products.

Modelling: Scaling issues, Scaling in geometry, Scaling in rigid body dynamics, scaling in electrostatic forces, scaling in electromagnetic forces, scaling in electricity, scaling in fluid dynamics. scaling effects in the optical domain, scaling in biochemical phenomena

UNIT - II 9 Hrs

Micro and Smart Devices and Systems: Principles Definitions and salient features of sensors, actuators, and systems. Sensors: silicon capacitive

accelerometer, piezo-resistive pressure sensor, Actuators: silicon micro-mirror arrays, magnetic micro relay, piezo-electric based inkjet print head, electro-thermal actuator. portable blood analyzer, fiber optic sensors, Electrostatic Comb drive, Microsystems at Radio frequency

UNIT - III 8 Hrs

Materials: Introduction, Substrates and Wafers, Active substrate materials, Si as a substrate material, Si compounds, Si Piezoresistors, Gallium Arsenide, Quartz, Piezoelectric Crystals and Polymers. Micro Manufacturing and Material Processing: Silicon wafer processing, Oxidation, CVD, PVD, lithography, thin-film deposition, etching (wet and dry), wafer-bonding, and metallization, Silicon micromachining: surface, bulk, bonding based process flows.

UNIT - IV 8 Hrs

Electronics Circuits for Micro and Smart Systems: Electronic Amplifiers, Signal Conditioning Circuits: Differential Amplifier, Instrumentation Amplifier, Wheatstone Bridge, Phase Locked Loop, Analog to Digital Conversion, Practical Signal Conditioning Circuits: Differential Charge Measurement, Switched Capacitor circuits, Circuits for frequency measurement shifts.

UNIT - V 8 Hrs

Electronics, Circuits and Packaging: Micro Systems Packaging, objectives and special issues in micro system packaging, Types of Microsystem Packages, Packaging Technologies Case study of devices Cantilevers, Pressure sensors, accelerometers, micro heater.

## **Course Outcomes:**

After going through this course the student will be able to:

CO1	:	Describe working principles and packaging techniques in MEMS and smarts stems.
CO2	:	Analyze various sensors and actuator circuits for MEMS and smart systems.
CO3	:	Design of electronic circuits, sensor and actuators for MEMS and smart systems.
CO4	:	Evaluate the performance of electronic circuits for micro and smart systems.

## Reference Books

- 1.MEMS & Microsystems: Design and Manufacture, Tai-Ran Tsu, Tata Mc-Graw-Hill.ISBN- 13:9780070487093
- 2. Micro and Smart Systems, K.J.Vinoy, G.K.Ananthasuresh, S.Gopalakrishnan, K.N.Bhat, Wiley India, ISBN: 9788126527151
- 3. Microsystems Design, S. D. Senturia, Kluwer Academic Publishers, Boston, USA, 2001, ISBN 0-7923-7246-8.
- 4. Analysis and Design Principles of MEMS Devices, Minhang Bao, Elsevier, Amsterdam, Netherlands, ISBN 0-444-51616-6.



Scheme of Continuous Internal Evaluation (CIE): 20 + 40 + 40 = 100

**QUIZZES:** Quizzes will be conducted in online/offline mode. Two quizzes will be conducted & Each Quiz will be evaluated for 10 Marks. The sum of two quizzes will be the Final Quiz marks.

**TESTS:** Students will be evaluated in test, descriptive questions with different complexity levels (Revised Bloom's Taxonomy Levels: Remembering, Understanding, Applying, Analyzing, Evaluating, and Creating). Two tests will be conducted. Each test will be evaluated for 50 Marks, adding upto 100 Marks. Final test marks will be reduced to 40 Marks.

**EXPERIENTIAL LEARNING:** Students will be evaluated for their creativity and practical implementation of the problem. Case study-based teaching learning and Program specific requirements (15), Video based seminar/presentation/demonstration (25) adding upto 40 marks.

**Scheme of Semester End Examination (SEE) for 100 marks:** The question paper will have FIVE questions with internal choice from each unit. Each question will carry 20 marks. Student will have to answer one full question from each unit.

Rubric for CIE & SEE Theory courses						
	RUBRIC for CIE			RUBRIC for SEE		
SLNo	Content	Marks	Q. No	Contents	Morks	
1	Quizzes - Q1 & Q2	20 Each unit consists of TWO questions of 20 Marks each. Answer FIVI		ver FIVE		
2	Tests - T1 & T2	40	1110	full questions selecting ONE from each unit (1 to 5).		
3	Experiential Learning - EL1 & EL2	40	1 & 2	Unit-1: Question 1 or 2	20	
	Total Marks	100	3 & 4	Unit-2: Question 3 or 4	20	
			5 & 6	Unit-3: Question 5 or 6	20	
			7 & 8	Unit-4: Question 7 or 8	20	
			9 & 10	Unit-5: Question 9 or 10	20	
				Total Marks	100	

MVE., M. Tech. 2022 SCHEME Page 93 of 99



SEMESTER III					
Course Code   : 22MVE32N		CIE Marks	: 50		
Credits L-T-P : 0 - 0 - 6	INTERNSHIP	SEE Marks	: 50		
Hours/Week : 12		SEE Durations	: 3 Hrs		

#### Guidelines:

- 1. The duration of the internship shall be for a period of 6 weeks on full time basis after II semester final exams and before the commencement of III semester.
- 2. The student must submit letters from the industry clearly specifying his / her name and the duration of the internship on the company letter head with authorized signature.
- 3. Internship must be related to the field of specialization of the respective PG programme in which the student has enrolled.
- 4. Students undergoing internship training are advised to report their progress and submit periodic progress reports to their respective guides.
- 5. Students have to present the internship activities carried out to the departmental committee and only upon approval by the committee, the student can proceed to prepare and submit the hard copy of the final internship report. 6. The reports shall be printed on A4 size with 1.5 spacing and Times New Roman with font size 12, outer cover of the report (wrapper) has to be softbound in Ivory color for PG circuit Programs and Light Blue for Non-Circuit Programs.

## Course Outcomes: After going through the internship the student will be able to

- CO1: Apply Engineering and Management principles to solve the problems
- CO2: Analyze real-time problems and suggest alternate solutions
- CO3: Communicate effectively and work in teams
- CO4: Imbibe the practice of professional ethics and lifelong learning

#### Scheme of Continuous Internal Evaluation (CIE):

The evaluation committee sha<mark>ll consi</mark>st of Guide, Professor, Ass<mark>ociate P</mark>rofessor/Assistant Professor. The committee shall assess the presentation and the progress reports.

The evaluation criteria shall be as per the rubrics given below:

Reviews	Activity Weightag			
I Application of Engineering knowledge in industries, ability to comprehend the functioning of the Organization/ Departments.		40%		
Importance of Resource Management, Environment and Sustainability		60%		

## Scheme for Semester End Evaluation (SEE):

The SEE examination shall be conducted by an external examiner (domain expert) and an internal examiner. Evaluation shall be done in batches, not exceeding 6 students per batch.

08.0000000000						
	SEMESTER III					
Course Code	:	22MVE33P		CIE Marks	:	50
Credits L-T-P	:	0 - 0 - 6	MINOR PROJECT	SEE Marks	:	50
Hours/Week	:	12		SEE Durations	:	3 Hrs

#### Guidelines:

- 1. Each project group will consist of maximum of two students.
- 2. Each student / group has to select a contemporary topic that will use the technical knowledge of their program of study after intensive literature survey.
- 3. Allocation of the guides preferably in accordance with the expertise of the faculty.
- 4. The minor project would be performed in-house.
- 5. The implementation of the project must be preferably carried out using the resources available in the department/college.

## Course Outcomes: After completing the course, the students will be able to

- CO1: Conceptualize, design and implement solutions for specific problems.
- CO2: Communicate the solutions through presentations and technical reports.
- CO3: Apply resource managements skills for projects.
- CO4: Synthesize self-learning, team work and ethics.

#### Scheme of Continuous Internal Examination

Evaluation shall be carried out in three reviews. The evaluation committee shall consist of Guide, Professor and Associate Professor/Assistant Professor.

Phase *	Activity	Weightage
I	Approval of the selected topic, formulation of Problem Statement and Objectives with Synopsis submission	20 %
II	Mid-term seminar to review the progress of the work with documentation	40 %
III	Oral presentation, demonstration and submission of project report	40 %

<sup>\*</sup> Phase wise rubrics to be prepared by the respective departments

#### CIE Evaluation shall be done with weightage / distribution as follows:

	<ul> <li>Selection of the topic &amp; formulation of Problem Statement and Objectives</li> </ul>	10 %
	• Design and simulation/ Algorithm development/ Experimental setup	25 %
	Conducting experiments/ Implementation / Testing	25 %
	Demonstration & Presentation	25 %
	• Report writing	15 %
1		

## Scheme of Semester End Examination (SEE):

The evaluation will be done by ONE senior faculty from the department and ONE external faculty member from Academia / Industry / Research Organization. The following weightages would be given for the examination. Evaluation will be done in batches, not exceeding 6 students.

- Brief write up about the project 05%
- Methodology and Experimental Results & Discussion 20%
- Presentation / Demonstration of the Project 25%
- Report 20%
- Viva Voce 30%



	SEMESTER IV					
Course Code :	Course Code : 22MVE41P CIE Marks : 100					
Credits L-T-P :	0 - 0 - 18	MAJOR PROJECT	SEE Marks	:	100	
Hours/Week :	36		SEE Durations	:	3 Hrs	

#### Guidelines:

- 1. Major Project is to be carried out for a duration of 18 weeks
- 2. Students must adhere to the Project Presentation Schedule, report to their guide on a weekly basis and get their Project diary signed by their guide 4. Students must execute the Major Project individually and not in teams.
- 5. It is mandatory for the students to present/publish their project work in National/International Conferences or Journals
- 6. The reports shall be printed on A4 size with 1.5 spacing and Times New Roman with font size 12, outer cover of the report (wrapper) has to be soft bound and in Ivory color for PG circuit Programs and Light Blue for Non-Circuit Programs

## Course Outcomes: After completing the course, the students will be able to

- CO1: Conceptualize, Design and Implement solutions for specific problems.
- CO2: Communicate the solutions through presentations and technical reports.
- CO3: Apply project and resource managements skills, professional ethics and societal concerns
- CO4: Synthesize self-learning, sustainable solutions and demonstrate life-long learning

#### Scheme of Continuous Internal Examination

Evaluation shall be carried out in three reviews. The evaluation committee shall consist of Guide, Professor, Associate Professor/Assistant Professor.

Phase *	Activity	Weightage	
I Selection of Project Title, Formulation of Problem Statement and Objectives 20 %		20 %	
II	Design, Implementation and Testing 40 %		
II	Experimental Result & Analysis, Conclusions and Future Scope of Work,		
11	Report Writing and Paper Publication	40 %	

<sup>\*</sup> Phase wise rubrics to be prepared by the respective departments

## Scheme for Semester End Evaluation (SEE):

Major Project SEE evaluation shall be conducted in two stages. This is initiated after fulfilment of submission of Project Report and CIE marks.

**Stage-1 Report Evaluation:** Evaluation of Project Report shall be done by the Guide and an External examiner.

**Stage-2 Project Viva-voce:** Major Project Viva-voce examination is conducted after receipt of evaluation reports from Guide and External examiner.

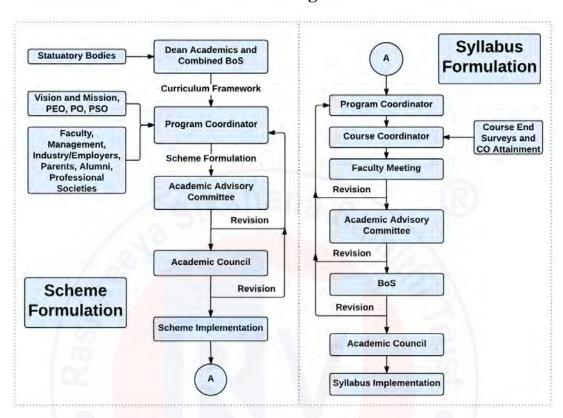
SEE procedure is as follows:					
Report	Internal Examiner: 100 Marks	= 20	00		
Evaluation	External Examiner: 100 Marks	200 / 2 = <b>100</b>	A		
Viva-Voce Jointly evaluated by Internal Guide & External Evaluator = 100 B					
	Total Marks = $(A + B) / 2 =$	100			

MVE., M. Tech. 2022 SCHEME Page 96 of 99

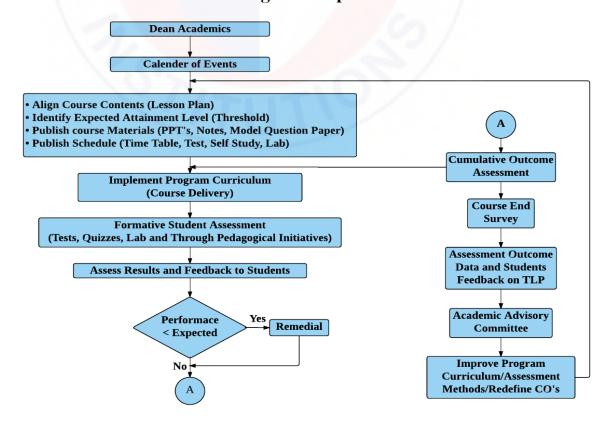


Autonomous Institution Affiliated to Visvesvaraya Technological University, Belagavi Approved by AICTE, New Delhi

## **Curriculum Design Process**

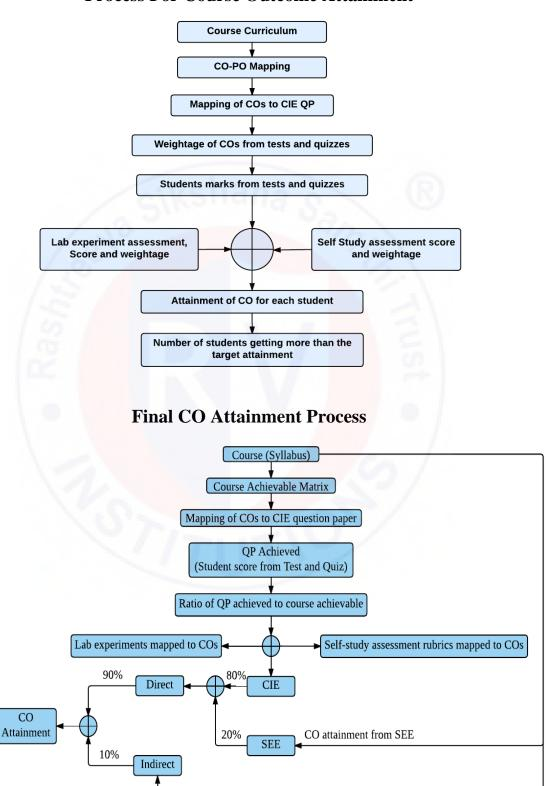


## **Academic Planning And Implementation**





## **Process For Course Outcome Attainment**



At the end of the course

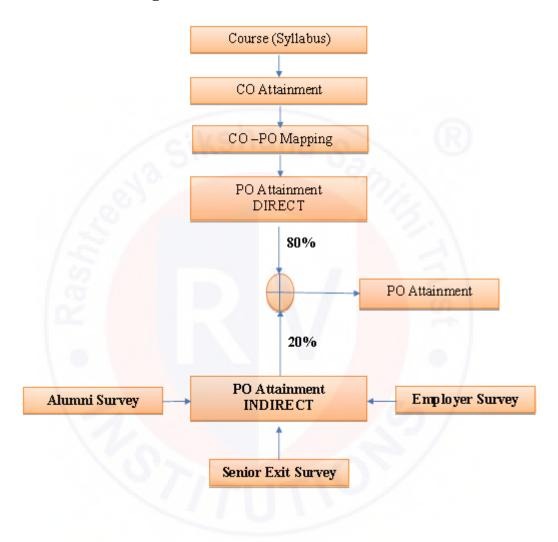
Course end

survey mapped to COs



Technological University, Belagavi

## **Program Outcome Attainment Process**



## Innovative Clubs of RVCE

6	1	
1	Ashwa Racing	Ashwa Mobility Foundation (AMF) is a student R&D platform that designs and fabricates Formula theme race cars and future mobility solutions to tackle urban transportation problems.
2	Astra Robites	Team involved in the design, fabrication and building application specific robots.
3	Coding Club	To facilitate students the skills, confidence, and opportunity to change their world using coding and help them become successful in GSoC, ACM-ICPC, and other recognized coding competitions.
4	Entrepreneurship Development Cell	E-Cell is a student run body that aims to promote entrepreneurship by conducting workshops, speaker sessions and discussions on business and its aspects. We possess a mentor board to help startups grow.
5	Frequency Club	Team aims at contributing in both software and hardware domains mainly focusing on Artificial Intelligence, Machine Learning and it's advances.
6	Garuda	Design and development of supermileage urban concept electric car. Indigenous development of E-mobility products.
7	Jatayu	Build a low cost Unmanned Aerial Vehicle capable of Autonomous Navigation, Obstacle Avoidance, Object Detection, Localization, Classification and Air Drop of a package of optimum weight.
8	Solar Car	Build a roadworthy solar electric vehicle in order to build a green and sustainable environment.
9	Team Antariksh	Team Antariksh is a Space Technology Student Club whose goal is to understand, disseminate and apply the engineering skills for innovation in the field of Space technology, designing Nano-Satellite payload for ISRO PS4 Orbital platform, RVSAT-1 along with developing experimental rockets of various altitude.
10	Team Chimera	Building a Formula Electric Car through Research and Development in E-Mobility. Electrifying Formula Racing.
11	Helios Racing	Team involved in design, manufacturing and testing of All-Terrain Vehicles and other supportive tasks for the functioning of the team. Participating in BAJA competitions organized by SAE in India and the USA.
12	Team Hydra	Developing autonomous underwater vehicles and use it for various real world applications such as water purification, solid waste detection and disposal etc.
13	Team Krushi	Develop low cost equipments, which help farmers in cultivating and harvesting the crops. Use new technology applications to reduce the labour time hand cost for farmers. Aims at developing implants for Tractors.
14	Team vyoma	Design, fabrication and testing of radio controlled aircrafts and research on various types of unmanned aerial vehicles.
15	Team Dhruva	Organizing activities like quizzes based on astronomy. Stargazing and telescope handling sessions. Construction of a standard observatory. working on small projects with organizations like ICTS, IIA, ARIES etc.
16	Ham club	To popularize Amateur Radio as a hobby among students, alongside exploring technical innovations in the communications domain. Intended to provide human capital for service to the nation at times of natural calamities.

## NCC



## NSS



"Not me but you"
"Education through
Community Service &
Community Service through education"

## **Cultural Activity Teams**

- 1. AALAP (Music club)
- 2. DEBSOC (Debating society)
- 3. CARV (Dramatics club)
- 4. FOOTPRINTS (Dance club)
- 5. QUIZCORP (Quizzing society)
- 6. ROTARACT (Social welfare club)
- 7. RAAG (Youth club)
- 8. EVOKE (Fashion team)
- 9. f/6.3 (Photography club)
- 10. CARV ACCESS (Film-making club)

## **VISION**

Leadership in Quality Technical Education, Interdisciplinary Research & Innovation, with a Focus on Sustainable and Inclusive Technology



## **MISSION**

- To deliver outcome based Quality education, emphasizing on experiential learning with the state of the art infrastructure.
- To create a conducive environment for interdisciplinary research and innovation.
- To develop professionals through holistic education focusing on individual growth, discipline, integrity, ethics and social sensitivity.
- ❖ To nurture industry-institution collaboration leading to competency enhancement and entrepreneurship.
- ♦ To focus on technologies that are sustainable and inclusive, benefiting all sections of the society.

# **QUALITY POLICY**

Achieving Excellence in Technical Education, Research and Consulting through an Outcome Based Curriculum focusing on Continuous Improvement and Innovation by Benchmarking against the global Best Practices.

## **CORE VALUES**

Professionalism, Commitment, Integrity, Team Work, Innovation



RV Vidyaniketan Post, 8th Mile, Mysuru Road, Bengaluru - 560 059. www.rvce.edu.in